



# Lenovo ThinkSystem SR630 V3 Server Product Guide

The Lenovo ThinkSystem SR630 V3 is an ideal 2-socket 1U rack server for small businesses up to large enterprises that need industry-leading reliability, management, and security, as well as maximizing performance and flexibility for future growth. The SR630 V3 is based on the new 5th generation Intel Xeon Scalable processor family (formerly codenamed "Emerald Rapids").

The SR630 V3 is designed to handle a wide range of workloads, such as databases, virtualization and cloud computing, infrastructure security, systems management, enterprise applications, collaboration/email, streaming media, web, and HPC.



Figure 1. Lenovo ThinkSystem SR630 V3

## Did you know?

The SR630 V3 server has been designed to take advantage of the features of the 5th generation Intel Xeon Scalable processors, such as the full performance of 350W 64-core processors, support for 5600 MHz memory and PCIe Gen 5.0 support. The server also offers onboard NVMe PCIe ports that allow direct connections to 16x NVMe SSDs, which results in faster access to store and access data.

## **Key features**

Combining performance and flexibility, the SR630 V3 server is a great choice for enterprises of all sizes. The server offers a broad selection of drive and slot configurations and offers numerous high performance features. Outstanding reliability, availability, and serviceability (RAS) and high-efficiency design can improve your business environment and can help save operational costs.

#### Scalability and performance

The ThinkSystem SR630 V3 offers numerous features to boost performance, improve scalability and reduce costs:

- Supports one or two 5th Gen Intel Xeon Processor Scalable processors
  - Up to 64 cores and 128 threads
  - Core speeds of up to 3.9 GHz
  - TDP ratings of up to 350 W
- Supports one or two 4th Gen Intel Xeon Processor Scalable processors
  - Up to 60 cores and 120 threads
  - Core speeds of up to 3.7 GHz
  - TDP ratings of up to 350 W
  - Support for DDR5 memory DIMMs to maximize the performance of the memory subsystem:
    - Up to 32 DDR5 memory DIMMs, 16 DIMMs per processor
    - 8 memory channels per processor (2 DIMMs per channel)
    - Supports 1 DIMM per channel operating at 5600 MHz (5th Gen processors) or 4800 MHz (4th Gen processors)
    - Supports 2 DIMMs per channel operating at 4800 MHz (5th Gen processors) or 4400 MHz (4th Gen processors)
    - Using 256GB 3DS RDIMMs, the server supports up to 8TB of system memory
- Supports up to three single-width GPUs, each up to 75W for substantial processing power in a 1U system.
- Supports up to 12x 2.5-inch hot-swap drive bays, by using combinations of front-accessible (up to 10 bays) and rear-accessible (2 bays).
- Supports four 3.5-inch drive bays for lower-cost high-capacity HDD storage.
- Supports 16x EDSFF NVMe drives, a new form factor drive for high-density and high-performance storage.
- Supports up to 16x NVMe drives without oversubscription of PCIe lanes (1:1 connectivity) and without the need for additional NVMe adapters. The use of NVMe drives maximizes drive I/O performance, in terms of throughput and latency.
- Supports 12x SATA drives using the onboard SATA controller (no additional adapter needed), enabling lower cost, high capacity storage solution.
- Supports 12x SAS drives using a variety of 12Gb RAID controllers and SAS HBAs.
- Supports high-speed RAID controllers providing 12 Gb SAS connectivity to the drive backplanes. A variety of PCIe 3.0 and PCIe 4.0 RAID adapters are available.
- Supports up to two externally accessible 7mm hot-swap drives for operating system boot functions. Optional RAID with the use of Intel VROC.
- Supports M.2 drives for convenient operating system boot functions or data storage. Available M.2 adapters support either one M.2 drive or two M.2 drives. Optional RAID with the use of Intel VROC.
- Supports up to 5x PCIe slots, 3x at the rear of the server and 2x at the front of the server. Also supports 1x OCP 3.0 slot, either in the front or in the rear.
- The server is Compute Express Link (CXL) v1.1 Ready. With CXL 1.1 for next-generation workloads, you can reduce compute latency in the data center and lower TCO. CXL is a protocol that runs across the standard PCIe physical layer and can support both standard PCIe devices as well as CXL devices on the same link.

- The server has a dedicated industry-standard OCP 3.0 small form factor (SFF) slot, with a PCIe 5.0 x16 interface, supporting a variety of Ethernet network adapters. A simple-swap mechanism with a thumbscrew and pull-tab enables tool-less installation and removal of the adapter. The adapter supports shared BMC network sideband connectivity to enable out-of-band systems management.
- The server offers PCI Express 5.0 I/O expansion capabilities that doubles the theoretical maximum bandwidth of PCIe 4.0 (32GT/s in each direction for PCIe Gen 5, compared to 16 GT/s with PCIe Gen 4 and 8 GT/s with PCIe Gen 3). A PCIe 5.0 x16 slot provides 128 GB/s bandwidth, enough to support a dual-port 200GbE network connection.

### Availability and serviceability

The SR630 V3 provides many features to simplify serviceability and increase system uptime:

- Designed to run 24 hours a day, 7 days a week
- The server offers Single Device Data Correction (SDDC, also known as Chipkill), Adaptive Double-Device Data Correction (ADDDC, also known as Redundant Bit Steering or RBS), and memory mirroring for redundancy in the event of a non-correctable memory failure. Note: ADDDC in not supported with 9x4 RDIMMs.
- The server offers hot-swap drives, supporting RAID redundancy for data protection and greater system uptime.
- Available M.2 boot adapters support RAID-1 (using Intel VROC) which can enable two SATA or two NVMe M.2 drives to be configured as a redundant pair.
- The server has up to two hot-swap redundant power supplies and up to eight hot-swap redundant fans to provide availability for business-critical applications.
- Optional front-accessible slots and drives so that most major components and cables (except power) are located at the front of the server
- The light path diagnostics feature uses LEDs to lead the technician to failed (or failing) components, which simplifies servicing, speeds up problem resolution, and helps improve system availability.
- Solid-state drives (SSDs) offer more reliability and performance than traditional mechanical HDDs for greater uptime.
- Proactive Platform Alerts (including PFA and SMART alerts): Processors, voltage regulators, memory, internal storage (SAS/SATA HDDs and SSDs, NVMe SSDs, M.2 storage, flash storage adapters), fans, power supplies, RAID controllers, server ambient and subcomponent temperatures. Alerts can be surfaced through the XClarity Controller to managers such as Lenovo XClarity Administrator, VMware vCenter, and Microsoft System Center. These proactive alerts let you take appropriate actions in advance of possible failure, thereby increasing server uptime and application availability.
- The built-in XClarity Controller continuously monitors system parameters, triggers alerts, and performs recovery actions in case of failures to minimize downtime.
- Built-in diagnostics in UEFI, using Lenovo XClarity Provisioning Manager, speed up troubleshooting tasks to reduce service time.
- Lenovo XClarity Provisioning Manager supports diagnostics and can save service data to a USB key drive or remote CIFS share folder for troubleshooting and reduce service time.
- Auto restart in the event of a momentary loss of AC power (based on power policy setting in the XClarity Controller service processor)
- Offers a diagnostics port on the front of the server to allow you to attach an external diagnostics handset for enhanced systems management capabilities.
- Support for the XClarity Administrator Mobile app running on a supported smartphone or tablet and connected to the server through the service-enabled USB port, enables additional local systems management functions.
- Three-year or one-year customer-replaceable unit and onsite limited warranty (varies by geography), 9 x 5 next business day. Optional service upgrades are available.

#### Manageability and security

Systems management features simplify local and remote management of the SR630 V3:

- The server includes XClarity Controller 2 (XCC2) to monitor server availability. Optional upgrade to XCC Platinum to provide remote control (keyboard video mouse) functions, support for the mounting of remote media files (ISO and IMG image files), boot capture, power capping and new XCC2 Platinum features. New XCC2 Platinum features include System Guard, new security modes including a CNSAcompliant mode, a FIPS 140-3-compliant mode and enhanced NIST 800-193 support, and a new Neighbor Group feature.
- Dedicated Ethernet port at the rear of the server for remote management (BMC management). Optional support for a second dedicated BMC management port, installed in the OCP adapter bay.
- Lenovo XClarity Administrator offers comprehensive hardware management tools that help to increase uptime, reduce costs and improve productivity through advanced server management capabilities.
- UEFI-based Lenovo XClarity Provisioning Manager, accessible from F1 during boot, provides system inventory information, graphical UEFI Setup, platform update function, RAID Setup wizard, operating system installation function, and diagnostic functions.
- Support for Lenovo XClarity Energy Manager which captures real-time power and temperature data from the server and provides automated controls to lower energy costs.
- An integrated industry-standard Unified Extensible Firmware Interface (UEFI) enables improved setup, configuration, and updates, and simplifies error handling.
- Support for industry standard management protocols, IPMI 2.0, SNMP 3.0, Redfish REST API, serial console via IPMI
- An integrated hardware Trusted Platform Module (TPM) supporting TPM 2.0 enables advanced cryptographic functionality, such as digital signatures and remote attestation.
- Administrator and power-on passwords help protect from unauthorized access to the server.
- Supports Secure Boot to ensure only a digitally signed operating system can be used. Supported with HDDs and SSDs, as well as 7mm and M.2 drives.
- Industry-standard Advanced Encryption Standard (AES) NI support for faster, stronger encryption.
- Intel Execute Disable Bit functionality can prevent certain classes of malicious buffer overflow attacks when combined with a supported operating system.
- Intel Trusted Execution Technology provides enhanced security through hardware-based resistance to
  malicious software attacks, allowing an application to run in its own isolated space, protected from all
  other software running on a system.
- Additional physical security features are an available chassis intrusion switch and available lockable front bezel.

#### **Energy efficiency**

The SR630 V3 offers the following energy-efficiency features to save energy, reduce operational costs, and increase energy availability:

- The server supports an advanced direct-water cooling (DWC) capability with the Lenovo Neptune Processor DWC Module, where heat from the processors is removed from the rack and the data center using an open loop and coolant distribution units, resulting in lower energy costs
- Energy-efficient system board components help lower operational costs.
- High-efficiency power supplies with 80 PLUS Platinum and Titanium certifications
- Solid-state drives (SSDs) consume as much as 80% less power than traditional spinning 2.5-inch HDDs.
- Support for Lenovo XClarity Energy Manager provides advanced data center power notification, analysis, and policy-based management to help achieve lower heat output and reduced cooling needs.
- The server uses hexagonal ventilation holes, which can be grouped more densely than round holes, providing more efficient airflow through the system and thus keeping your system cooler.

# Comparing the SR630 V3 to the SR630 V2

The ThinkSystem SR630 V3 improves on the previous generation SR630 V2, as summarized in the following table.

| Feature             | SR630 V2  | SR630 V3   | Benefits   |
|---------------------|---|--|--|
| Processor           | <ul> <li>2x 3rd Gen Intel Xeon<br/>Scalable Processors</li> <li>Up to 40 cores</li> <li>TDP ratings up to 270W</li> <li>64x PCIe 4.0 lanes per<br/>processor</li> </ul>   | <ul> <li>2x 4th Gen Intel Xeon<br/>Scalable Processors</li> <li>Up to 60 cores</li> <li>TDP ratings up to 350W</li> <li>80x PCIe 5.0 lanes per<br/>processor</li> </ul>  | <ul> <li>Significant increase in cores per processor</li> <li>Increased performance</li> <li>Consolidation of more apps on same number of servers, reducing costs</li> <li>New PCIe 5.0 support means higher performance networking and NVMe storage</li> </ul>  |
| Memory              | <ul> <li>DDR4 memory operating up to 3200 MHz</li> <li>8 channels per CPU</li> <li>32 DIMMs (16 per processor), 2 DIMMs per channel</li> <li>Supports RDIMMs and 3DS RDIMMs</li> <li>Up to 8TB of system memory</li> <li>Intel Optane Persistent Memory 200 Series</li> </ul>   | <ul> <li>DDR5 memory operating up to 4800 MHz</li> <li>8 channels per CPU</li> <li>32 DIMMs (16 per processor), 2 DIMMs per channel</li> <li>Supports RDIMMs, 3DS RDIMMs and 9x4 RDIMMs</li> <li>Up to 8TB of system memory</li> <li>No support for Intel Optane Persistent Memory</li> </ul>  | <ul> <li>New DDR5 memory offers<br/>significant performance<br/>improvements over DDR4</li> <li>Support for lower-cost 9x4<br/>DIMMs</li> </ul>  |
| Internal<br>storage | <ul> <li>Front: 4x 3.5" SAS/SATA or<br/>AnyBay hot-swap drive bays</li> <li>Front: Up to 8x SAS/SATA<br/>hot-swap drives bays</li> <li>Front: 10x 2.5"<br/>SAS/SATA/NVMe (up to 4<br/>AnyBay or 10x NVMe)</li> <li>Front: 16x E1.S EDSFF<br/>NVMe hot-swap drive bays</li> <li>Rear: Up to 2x 2.5"<br/>SAS/SATA or NVMe hot-<br/>swap drive bays</li> <li>Rear: 2x 7mm SATA or<br/>NVMe hot-swap drive bays,<br/>optional RAID</li> <li>12x Onboard NVMe ports</li> <li>2x Internal M.2 with optional<br/>RAID</li> </ul> | <ul> <li>Front: 4x 3.5" SAS/SATA<br/>hot-swap drive bays</li> <li>Front: Up to 8x SAS/SATA<br/>hot-swap drives bays</li> <li>Front: 10x 2.5"<br/>SAS/SATA/NVMe (up to 4<br/>AnyBay or 10x NVMe)</li> <li>Front: 16x E1.S EDSFF<br/>NVMe hot-swap drive bays</li> <li>Front: 4x 2.5" SAS/SATA +<br/>3x PCIe slots (LP, FH, OCP)</li> <li>Rear: Up to 2x 2.5'"<br/>SAS/SATA or NVMe hot-<br/>swap drive bays</li> <li>Rear: 2x 7mm SATA or<br/>NVMe hot-swap drive bays<br/>(RAID support via VROC)</li> <li>16x Onboard NVMe ports</li> <li>2x Internal M.2 with optional<br/>RAID 1 (RAID support via<br/>VROC)</li> </ul> | <ul> <li>Flexible storage offerings</li> <li>Support for up to 12x 2.5"<br/>NVMe drives</li> <li>Planned support for E3.S<br/>EDSFF drives</li> <li>New front PCle slots<br/>configuration</li> <li>No support for M.2 with<br/>RAID</li> <li>No support for 4x 3.5"<br/>AnyBay drive bays</li> <li>Additional NVMe ports<br/>means no need for<br/>Retimer adapters, freeing<br/>up slots for other adapters</li> </ul> |

| Feature                    | SR630 V2  | SR630 V3   | Benefits  |
|----------------------------|---|--|---|
| RAID                       | <ul> <li>8-port and 16-port RAID<br/>adapters with up to 8GB<br/>flash</li> <li>Support for Lenovo and<br/>Broadcom adapters</li> <li>Support for PCIe or Internal<br/>cabled (CFF) form factor<br/>adapters</li> <li>Support for NVMe drives<br/>connected to 940 RAID<br/>adapters (Tri-Mode)</li> <li>Storage HBAs available</li> <li>PCIe 3.0 and PCIe 4.0<br/>adapter choices</li> </ul> | <ul> <li>8-port and 16-port RAID<br/>adapters with up to 8GB<br/>flash</li> <li>Support for Lenovo and<br/>Broadcom adapters</li> <li>Support for PCIe or Internal<br/>cabled (CFF) form factor<br/>adapters</li> <li>Support for NVMe drives<br/>connected to 940 RAID<br/>adapters (Tri-Mode)</li> <li>Storage HBAs available</li> <li>PCIe 3.0 and PCIe 4.0<br/>adapter choices with support<br/>for Gen 5 adapters when<br/>available</li> </ul>                         | <ul> <li>Consistent RAID/HBA<br/>support</li> <li>Flexible config solution</li> <li>PCle Gen 5 allows for<br/>greater storage<br/>performance</li> </ul>  |
| Networking                 | <ul> <li>OCP 3.0 slot with PCIe Gen<br/>4 x16 interface (rear of<br/>server)</li> <li>Additional PCIe adapters<br/>supported</li> <li>1GbE dedicated<br/>Management port</li> </ul>   | <ul> <li>OCP 3.0 slot with PCIe Gen<br/>5 x16 interface (rear or front<br/>of server)</li> <li>Additional PCIe adapters<br/>supported</li> <li>1GbE dedicated<br/>Management port</li> </ul>   | <ul> <li>Improved performance<br/>with PCIe Gen 5</li> <li>Optional front-accessible<br/>OCP slot</li> </ul>  |
| PCIe                       | <ul> <li>Up to 3x PCIe Gen 4 slots<br/>(support up to 3x 75W<br/>GPUs)</li> <li>Supports either 3x slots (all<br/>LP) or 2x slots (LP + FH)</li> <li>FH slot connects to CPU 1<br/>(slot 2)</li> <li>Additional OCP 3.0 slot</li> <li>Supports a RAID/HBA in<br/>CFF form factor (does not<br/>occupy a PCIe slot)</li> </ul>   | <ul> <li>Up to 2x PCle Gen 5 slots +<br/>1x PCle Gen 4 slot (support<br/>up to 3x 75W GPUs)</li> <li>Supports either 3x slots (all<br/>LP) or 2x slots (LP + FH)</li> <li>FH slot connects to either<br/>CPU 1 (slot 2) or CPU 2 (slot<br/>3)</li> <li>Additional OCP 3.0 slot</li> <li>Supports a RAID/HBA in<br/>CFF form factor (does not<br/>occupy a PCle slot)</li> <li>Support for 3x front-<br/>accessible slots (2x PCle +<br/>1x OCP) with 4 drive bays</li> </ul> | <ul> <li>PCle Gen 5 allows for<br/>greater I/O performance</li> <li>Flexible PCle offerings</li> <li>Front-accessible slots<br/>available</li> </ul>  |
| Management<br>and security | <ul> <li>XClarity Controller</li> <li>Support for full XClarity<br/>toolset including XClarity<br/>Administrator</li> <li>Platform Firmware Resiliency<br/>(PFR) hardware Root of<br/>Trust (RoT)</li> <li>Tamper Switch security<br/>solution (intrusion switch)</li> </ul>  | <ul> <li>Integrated XClarity Controller 2</li> <li>Support for full XClarity toolset including XClarity Administrator</li> <li>Platform Firmware Resiliency (PFR) hardware Root of Trust (RoT)</li> <li>Tamper Switch security solution (intrusion switch)</li> </ul>  | <ul> <li>New XCC2 offers<br/>improved management<br/>capabilities</li> <li>Same system<br/>management tool with<br/>previous generation</li> <li>Silicon-level security<br/>solution</li> </ul> |

| Feature | SR630 V2  | SR630 V3  | Benefits   |
|---------|---|---|--|
| Power   | <ul> <li>500W, 750W, 1100W,<br/>1800W AC<br/>Platinum/Titanium Hot Plug<br/>PSU</li> <li>1100W -48VDC Platinum<br/>general support</li> <li>240V HVDC support for PRC<br/>customers</li> <li>Active-Standby mode</li> </ul> | <ul> <li>750W, 1100W, 1800W AC<br/>Platinum/Titanium Hot Plug<br/>PSU</li> <li>1100W -48VDC Platinum<br/>general support</li> <li>240V HVDC support for PRC<br/>customers</li> <li>Active-Standby mode</li> </ul> | <ul> <li>Multiple PSU offerings to<br/>suit the configuration<br/>selected</li> <li>New ErP Lot 9-compliant<br/>offerings</li> <li>Support for Telco<br/>customers with -48V<br/>requirements</li> </ul> |

## **Components and connectors**

The following figure shows the front of the SR630 V3.

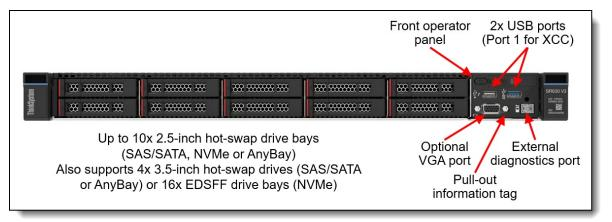


Figure 2. Front view of the ThinkSystem SR630 V3 with 2.5-inch drive bays

For details on the front ports, including the optional front VGA port and front external diagnostic port, see the Local management section.

The following figure shows the various front configurations supported by the SR630 V3. As shown, the server supports 2.5-inch, 3.5-inch or E1.S EDSFF drive bays. In some configurations, the front of the server includes a pull-out operator panel with LCD display. The SR630 V3 also supports a configuration with 4x 2.5-inch drive bays + 3x front-accessible PCIe slots - a low-profile slot, a full-height slot, and an OCP 3.0 slot.

|             |                            | 2x, 4x, 8x                         | , or 10x 2.5-ind                 | ch hot-swap dri   | ve bays          |                |      |
|-------------|----------------------------|------------------------------------|----------------------------------|---|------------------|----------------|------|
| ThinkSystem |                            | 33 33333 33<br>33 33333 33         |                                  |   |                  |                | WWO- |
|             | 8                          | x 2.5-inch hot-s                   | swap drive bay                   | s with pull-out   | operator panel   |                | _    |
| ThinkSystem | 33 30000 53<br>35 30000 52 | 337 3333335 332<br>337 3333335 337 | 800 900000 900<br>800 900000 900 | 300         500         500         500           300         500         500         500 |                  | Lenovo         | WMD- |
|             |                            | 4x                                 | 3.5-inch hot-s                   | wap drive bays  | 5                |                |      |
| ThinkSystem |                            |                                    |                                  |   |                  |                | WWO- |
|             | 16x E1.                    | S EDSFF NVM                        | e hot-swap dri                   | ve bays with p  | ull-out operator | panel          | _    |
| ThinkSystem |                            |                                    |                                  |   |                  | Lenovo<br>*/ & | wwo- |
|             | 4x 2.5-inc                 | ch hot-swap dri                    | ve bays + 3x F                   | Cle 5.0 slots (   | 1x LP, 1x FH, 1  | x OCP)         | _    |
| ThinkSystem | 35 30000 57<br>35 00000 52 | XX XXXXX XX<br>XX XXXXX XX         |                                  |   |                  |                | wwo- |

Figure 3. Front configurations of the ThinkSystem SR630 V3

The following figure shows the components visible from the rear of the server. As shown, there are five different configurations available, including two with rear-mounted drive bays: two 2.5-inch hot-swap drive bays (SAS, SATA or NVMe) or 7mm thickness hot-swap drives (SATA or NVMe). There are two configurations with a full-height slot, one where both slots are connected to CPU 1, and the other where the full-height slot is connected to CPU 2.

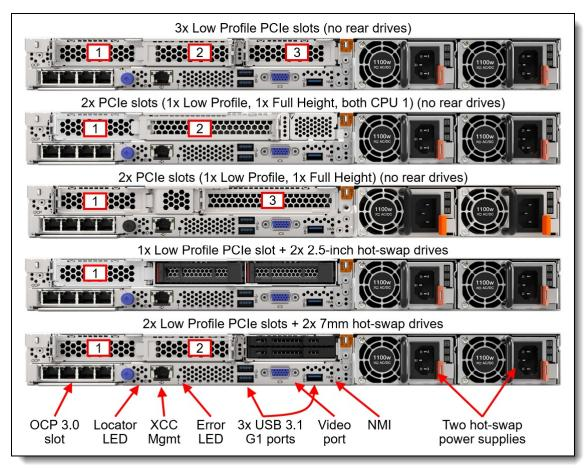
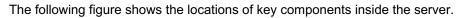


Figure 4. Rear view of the Lenovo ThinkSystem SR630 V3






Figure 5. Internal view of the Lenovo ThinkSystem SR630 V3

## System architecture

The following figure shows the architectural block diagram of the SR630 V3, showing the major components and their connections.

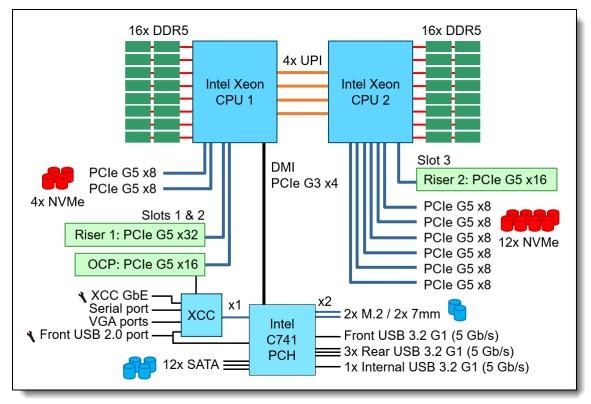


Figure 6. SR630 V3 system architectural block diagram

## **Standard specifications**

The following table lists the standard specifications.

| Components           | Specification   |  |
|----------------------|---|--|
| Machine<br>types     | 7D72 - 1 year warranty<br>7D73 - 3 year warranty  |  |
| Form factor          | 1U rack.  |  |
| Processor            | One or two 5th Gen Intel Xeon Scalable processors (formerly codenamed "Emerald Rapids"), or one or two 4th Gen Intel Xeon Scalable processors (formerly codenamed "Sapphire Rapids"). Supports processors up to 64 cores, core speeds of up to 3.9 GHz, and TDP ratings of up to 350 W. |  |
| Chipset              | Intel C741 "Emmitsburg" chipset, part of the platform codenamed "Eagle Stream"  |  |
| Memory               | 32 DIMM slots with two processors (16 DIMM slots per processor). Each processor has 8 memory channels, with 2 DIMMs per channel (DPC). Lenovo TruDDR5 RDIMMs, 9x4 RDIMMs, and 3DS RDIMMs are supported. DIMMs operate at up to 5600 MHz at 1 DPC and up to 4800 MHz at 2 DPC.           |  |
| Persistent<br>memory | No support.   |  |
| Memory<br>maximum    | Up to 8TB by using 32x 256GB 3DS RDIMMs   |  |

| Components                     | S Specification   |  |  |
|--------------------------------|---|--|--|
| Memory<br>protection           | ECC, SDDC (for x4-based memory DIMMs), ADDDC (for x4-based memory DIMMs excluding 9x4 RDIMMs, requires Platinum or Gold processors), and memory mirroring.  |  |  |
| Disk drive<br>bays             | <ul> <li>Up to 4x 3.5-inch or 12x 2.5-inch or 16x EDSFF hot-swap drive bays:</li> <li>Front bays can be one of the following: <ul> <li>10x 2.5-inch hot-swap: All AnyBay</li> <li>10x 2.5-inch hot-swap: All NVMe</li> <li>10x 2.5-inch hot-swap: 6x SAS/SATA + 4x AnyBay</li> <li>10x 2.5-inch hot-swap: 6x SAS/SATA + 4x NVMe</li> <li>10x 2.5-inch hot-swap: 6x SAS/SATA + 2x AnyBay + 2x NVMe</li> <li>8x 2.5-inch hot-swap SAS/SATA</li> <li>16x EDSFF E1.S form factor hot-swap drives</li> <li>4x 3.5-inch hot-swap SAS/SATA</li> <li>16x EDSFF E1.S form factor hot-swap drives</li> <li>4x 3.5-inch hot-swap AnyBay</li> </ul> </li> <li>Rear can be one of the following: <ul> <li>2x 2.5-inch hot-swap SAS/SATA bays</li> <li>2x 2.5-inch hot-swap SAS/SATA bays</li> <li>2x 2.5-inch hot-swap NVMe bays</li> <li>2x 7mm 2.5-inch hot-swap NVMe bays</li> <li>2x 7mm 2.5-inch hot-swap NVMe bays</li> </ul> </li> <li>Internal M.2 module supporting up to two M.2 drives, for OS boot and drive storage support</li> <li>See Supported drive bay combinations for details. AnyBay bays support SAS, SATA or NVMe drives. NVMe bays only support NVMe drives. Rear drive bays can be used in conjunction with 2.5-inch front drive bays. The server supports up to 12x NVMe drives all with direct connections (no oversubscription).</li> </ul> |  |  |
| Maximum<br>internal<br>storage | <ul> <li>2.5-inch drives: <ul> <li>368.64TB using 12x 30.72TB 2.5-inch SAS/SATA SSDs</li> <li>368.64TB using 12x 30.72TB 2.5-inch NVMe SSDs</li> <li>28.8TB using 12x 2.4TB 2.5-inch HDDs</li> <li>15.36TB using 2x 7.68TB 7mm SSDs</li> </ul> </li> <li>EDSFF drives <ul> <li>122.88TB using 16x 7.68TB E1.S EDSFF NVMe SSDs</li> </ul> </li> <li>3.5-inch drives: <ul> <li>88TB using 4x 22TB 3.5-inch HDDs</li> <li>61.44TB using 4x 15.36TB 3.5-inch SAS/SATA SSDs</li> <li>51.2TB using 4x 12.8TB 3.5-inch NVMe SSDs</li> </ul> </li> </ul>  |  |  |
| Storage<br>controller          | <ul> <li>12x Onboard SATA ports (Intel VROC SATA RAID, formerly known as Intel RSTe RAID)</li> <li>Up to 16x Onboard NVMe ports (includes Intel VROC NVMe RAID, with optional license for non-Intel NVMe SSDs)</li> <li>NVMe Retimer Adapter (supports Intel VROC NVMe RAID)</li> <li>12 Gb SAS/SATA RAID adapters <ul> <li>8, 16 or 32 ports</li> <li>Up to 8GB flash-backed cache</li> <li>PCIe 4.0 or PCIe 3.0 host interface</li> </ul> </li> <li>12 Gb SAS/SATA HBA (non-RAID) <ul> <li>8-port and 16-port</li> <li>PCIe 4.0 or PCIe 3.0 host interface</li> </ul> </li> </ul>   |  |  |
| Optical drive<br>bays          | No internal optical drive.  |  |  |
| Tape drive<br>bays             | No internal backup drive.   |  |  |

| Components            | Specification  |  |  |
|-----------------------|--|--|--|
| Network<br>interfaces | Dedicated OCP 3.0 SFF slot with PCIe 5.0 x16 host interface. Supports a variety of 2-port and 4-port adapters with 1, 10, 25 and 100 GbE network connectivity. One port can optionally be shared with the XClarity Controller (XCC) management processor for Wake-on-LAN and NC-SI support.  |  |  |
| PCI                   | Up to 5x slots, 3x at the rear and 2x at the front, plus 1 OCP 3.0 slot.   |  |  |
| Expansion<br>slots    | Rear: Up to 3x PCIe slots (2x PCIe 5.0, 1x PCIe 4.0), all with rear access, plus a slot dedicated to the OCP adapter. Slot availability is based on riser selection and rear drive bay selection. Slot 3 requires two processors.  |  |  |
|                       | Four choices for rear-access slots:  |  |  |
|                       | <ul> <li>3x PCIe x16 low-profile slots</li> <li>1x PCIe x16 full-height half-length slot + 1x PCIe x16 low-profile slot</li> <li>1x PCIe x16 low-profile slot (also supports 2x rear 2.5-inch drive bays)</li> <li>2x PCIe x16 low-profile slot (also supports 2x rear 7mm 2.5-inch drive bays)</li> </ul>   |  |  |
|                       | For 2.5-inch front drive configurations, the server supports the installation of a CFF RAID adapter or HBA in a dedicated area that does not consume any of the PCIe slots.  |  |  |
|                       | Front: The server also supports slots at the front of the server:  |  |  |
|                       | <ul> <li>1x PCIe x16 or x8 full-height half-length slot</li> <li>1x PCIe x8 low-profile slot</li> <li>1x OCP 3.0 slot (mutually exclusive with the OCP slot at the rear)</li> </ul>  |  |  |
|                       | Note: Not all slots are available in a 1-processor configuration. See the I/O expansion for details.   |  |  |
| GPU support           | Supports up to 3x single-wide GPUs   |  |  |
| Ports                 | Front: 1x USB 3.2 G1 (5 Gb/s) port, 1x USB 2.0 port (also for XCC local management), External diagnostics port, optional VGA port.   |  |  |
|                       | Rear: 3x USB 3.2 G1 (5 Gb/s) ports, 1x VGA video port, 1x RJ-45 1GbE systems management port for XCC remote management. Optional DB-9 COM serial port (installs in slot 3). Optional second RJ-45 1GbE systems management port for XCC remote management (installed in OCP adapter slot).  |  |  |
|                       | Internal: 1x USB 3.2 G1 connector for operating system or license key purposes   |  |  |
| Cooling               | Up to 8x N+1 dual-rotor redundant hot-swap 40 mm fans, configuration dependent. One fan integrated in each power supply.   |  |  |
| Power supply          | Up to two hot-swap redundant AC power supplies, 80 PLUS Platinum or 80 PLUS Titanium certification. 750 W, 1100 W and 1800 W AC options, supporting 220 V AC. 750 W and 1100 W options also support 110V input supply. In China only, all power supply options support 240 V DC. Also available is a 1100W power supply with a -48V DC input.  |  |  |
| Video                 | Embedded graphics with 16 MB memory with 2D hardware accelerator, integrated into the XClarity Controller 2 management controller. Maximum resolution is 1920x1200 32bpp at 60Hz.  |  |  |
| Hot-swap<br>parts     | Drives, power supplies, and fans.  |  |  |
| Systems<br>management | Operator panel with status LEDs. Optional External Diagnostics Handset with LCD display. Models with 8x 2.5-inch front drive bays can optionally support an Integrated Diagnostics Panel. XClarity Controller 2 (XCC2) embedded management based on the ASPEED AST2600 baseboard management controller (BMC), XClarity Administrator centralized infrastructure delivery, XClarity Integrator plugins, and XClarity Energy Manager centralized server power management. Optional XCC Platinum to enable remote control functions and other features. |  |  |
| Security<br>features  | Chassis intrusion switch, Power-on password, administrator's password, Root of Trust module supporting TPM 2.0 and Platform Firmware Resiliency (PFR). Optional lockable front security bezel.   |  |  |

| Components                        | Specification  |  |
|-----------------------------------|--|--|
| Operating<br>systems<br>supported | Microsoft Windows Server, Red Hat Enterprise Linux, SUSE Linux Enterprise Server, VMware ESXi, Ubuntu Server. See the Operating system support section for specifics.  |  |
| Limited<br>warranty               | Three-year or one-year (model dependent) customer-replaceable unit and onsite limited warranty with 9x5 next business day (NBD).   |  |
| Service and support               | Optional service upgrades are available through Lenovo Services: 4-hour or 2-hour response time, 6-hour fix time, 1-year or 2-year warranty extension, software support for Lenovo hardware and some third-party applications. |  |
| Dimensions                        | Width: 440 mm (17.3 in.), height: 43 mm (1.7 in.), depth: 773 mm (30.4 in.). See Physical and electrical specifications for details.   |  |
| Weight                            | Maximum weight: 20.8 kg (45.9 lb)  |  |

## Models

ThinkSystem SR630 V3 models can be configured by using the Lenovo Data Center Solution Configurator (DCSC).

Topics in this section:

- CTO models
- Base feature codes
- Preconfigured models

### CTO models

ThinkSystem SR630 V3 models can be configured by using the Lenovo Data Center Solution Configurator (DCSC).

Configure-to-order (CTO) models are used to create models with factory-integrated server customizations. For CTO models, two types of base CTO models are available for the SR630 V3 as listed in the columns in the following table:

- General purpose base CTO models are for general business (non-HPC) and is selectable by choosing **General Purpose** mode in DCSC.
- HPC and Al base models are intended for High Performance Computing (HPC) and Artificial Intelligence (AI) configurations and solutions, including configurations for Lenovo Scalable Infrastructure (LeSI), and is enabled using either the HPC & AI LeSI Solutions mode or HPC & AI Hardware mode in DCSC. These configurations can also be built using System x and Cluster Solutions Configurator (x-config). Tip: Some HPC and AI models are not be listed in DCSC and can only be configured in x-config.

**Controlled GPU models**: The "Controlled GPU" base CTO models listed in the table are the only models that support high-performance GPUs and accelerators. These models are classified under US Government ECCN regulations and have limited market and customer availability. All other base models do not support high-performance GPUs.

Preconfigured server models may also be available for the SR630 V3, however these are region-specific; that is, each region may define their own server models, and not all server models are available in every region.

The following table lists the base CTO models of the ThinkSystem SR630 V3 server.

Table 3. Base CTO models

| Machine Type/Model<br>General purpose | Machine Type/Model<br>for HPC and Al | Description   |
|---------------------------------------|--------------------------------------|---|
| 7D73CTO1WW                            | 7D73CTOLWW                           | ThinkSystem SR630 V3 - 3yr Warranty                                 |
| 7D73CTOBWW                            | 7D73CTOHWW                           | ThinkSystem SR630 V3 - 3yr Warranty with Controlled GPU             |
| 7D72CTO1WW                            | 7D72CTOLWW                           | ThinkSystem SR630 V3 - 1yr Warranty                                 |
| 7D74CTO1WW                            | 7D74CTOLWW                           | ThinkSystem SR630 V3 – SAP HANA configurations with 3-year warranty |

### **Base feature codes**

Models of the SR630 V3 are defined based on whether the server has 2.5-inch drive bays at the front (called the 10x 2.5" chassis or simply the 2.5-inch chassis) or whether it has 3.5-inch drive bays at the front (called the 3.5-inch chassis). For models, the feature codes for these chassis bases are as listed in the following table.

Table 4. Chassis base feature codes

| Feature code | Description                          | Purpose  |
|--------------|--------------------------------------|--|
| BLK4         | ThinkSystem V3 1U<br>10x2.5" Chassis | 4x, 8x, or 10x front 2.5-inch hot-swap drives without front PCIe slots, or 16x EDSFF E1.S drive bays |
| BLK3         | ThinkSystem V3 1U<br>4x3.5" Chassis  | 4x front 3.5-inch hot-swap drive bays  |
| BQ7M         | ThinkSystem V3 1U<br>4x2.5" Chassis  | Front PCIe slots with 4x 2.5-inch hot-swap drive bays  |

## **Preconfigured models**

The following tables list the available preconfigured models, grouped by region.

- Models for Asia Pacific region
- Models for Australia and New Zealand
- Models for Brazil
- Models for EMEA region
- Models for Japan
- Models for Latin American countries (except Brazil)

Refer to the Specifications section for information about standard features of the server.

Common to all models:

- Power supplies are Platinum unless otherwise stated
- All models include a Toolless Slide Rail Kit

## Models for Asia Pacific region

The following table lists the models for the Asia Pacific region: Australia, Bangladesh, Brunei, Hong Kong, India, Japan, Korea, Sri Lanka, Malaysia, New Zealand, Philippines, Singapore, Thailand, Taiwan, Vietnam

| Table 5. | Models | for Asia | Pacific | markets |
|----------|--------|----------|---------|---------|
| Table 5. | wouers | IUI ASIA | rauliu  | mainets |

| Model       | Intel Xeon<br>Scalable<br>processor† | Memory          | RAID    | Drive bays               | ОСР           | Slots         | Power<br>supply | Fans    | Front VGA | Front diag | XCC2 | Intru switch |
|-------------|--------------------------------------|-----------------|---------|--------------------------|---------------|---------------|-----------------|---------|-----------|------------|------|--------------|
|             | lels with a 3-year wa                |                 |         |                          |               |               |                 |         |           |            |      |              |
| Models with | 5th Gen Intel Xeon                   | Scalable pr     | ocessor |                          |               |               |                 |         |           |            |      |              |
| 7D73A04QAP  | 1x Silver 4509Y<br>8C 125W 2.6G      | 1x 16GB<br>1Rx8 | 9350-8i | 8x 2.5" SAS;<br>Open bay | 4x1Gb<br>5719 | 2x LP<br>Gen4 | 1x750W          | 6x Perf | Yes       | Yes        | Std  | Opt          |
| 7D73A04RAP  | 1x Silver 4509Y<br>8C 125W 2.6G      | 1x 16GB<br>1Rx8 | 9350-8i | 4x 3.5" SAS;<br>Open bay | 4x1Gb<br>5719 | 2x LP<br>Gen4 | 1x750W          | 6x Perf | Yes       | Yes        | Std  | Opt          |
| 7D73A04NAP  | 1x Silver 4510<br>12C 150W 2.4G      | 1x 16GB<br>1Rx8 | 9350-8i | 8x 2.5" SAS;<br>Open bay | 4x1Gb<br>5719 | 2x LP<br>Gen4 | 1x750W          | 6x Perf | Yes       | Yes        | Std  | Opt          |
| 7D73A04PAP  | 1x Silver 4510<br>12C 150W 2.4G      | 1x 16GB<br>1Rx8 | 9350-8i | 4x 3.5" SAS;<br>Open bay | 4x1Gb<br>5719 | 2x LP<br>Gen4 | 1x750W          | 6x Perf | Yes       | Yes        | Std  | Opt          |
| 7D73A04SAP  | 1x Silver 4514Y<br>16C 150W 2.0G     | 1x 16GB<br>1Rx8 | 9350-8i | 4x 3.5" SAS;<br>Open bay | 4x1Gb<br>5719 | 2x LP<br>Gen4 | 1x750W          | 6x Perf | Yes       | Yes        | Std  | Opt          |
| 7D73A04TAP  | 1x Silver 4514Y<br>16C 150W 2.0G     | 1x 16GB<br>1Rx8 | 9350-8i | 8x 2.5" SAS;<br>Open bay | 4x1Gb<br>5719 | 2x LP<br>Gen4 | 1x750W          | 6x Perf | Yes       | Yes        | Std  | Opt          |
| Models with | 4th Gen Intel Xeon                   | Scalable pr     | ocessor | 5                        | -             |               |                 |         |           |            |      |              |
| 7D73A01XAP  | 1x Silver 4410T<br>10C 150W 2.7G     | 1x 16GB         | 9350-8i | 8x 2.5" SAS;<br>Open bay | 4x1Gb<br>5719 | 2x LP<br>Gen4 | 1x750W          | 6x Perf | Yes       | Yes        | Std  | Opt          |
| 7D73A01ZAP  | 1x Silver 4410T<br>10C 150W 2.7G     | 1x 16GB         | 9350-8i | 4x 3.5" SAS;<br>Open bay | 4x1Gb<br>5719 | 2x LP<br>Gen4 | 1x750W          | 6x Perf | Yes       | Yes        | Std  | Opt          |
| 7D73A01VAP  | 1x Silver 4410Y<br>12C 150W 2.0G     | 1x 16GB         | 9350-8i | 8x 2.5" SAS;<br>Open bay | 4x1Gb<br>5719 | 2x LP<br>Gen4 | 1x750W          | 6x Perf | Yes       | Yes        | Std  | Opt          |
| 7D73A01WAP  | 1x Silver 4410Y<br>12C 150W 2.0G     | 1x 16GB         | 9350-8i | 4x 3.5" SAS;<br>Open bay | 4x1Gb<br>5719 | 2x LP<br>Gen4 | 1x750W          | 6x Perf | Yes       | Yes        | Std  | Opt          |
| 7D73A01FAP  | 1x Gold 5415+ 8C<br>150W 2.9G        | 1x 16GB         | 9350-8i | 8x 2.5" SAS;<br>Open bay | 4x1Gb<br>5719 | 2x LP<br>Gen4 | 1x750W          | 6x Perf | Yes       | Yes        | Std  | Opt          |
| 7D73A01YAP  | 1x Gold 5415+ 8C<br>150W 2.9G        | 1x 16GB         | 9350-8i | 4x 3.5" SAS;<br>Open bay | 4x1Gb<br>5719 | 2x LP<br>Gen4 | 1x750W          | 6x Perf | Yes       | Yes        | Std  | Opt          |

† Processor description: Processor model, number of cores, thermal design power (TDP), core frequency

## Models for Australia and New Zealand

Common to all Australia and New Zealand models:

• All models include a Toolless Slide Rail Kit and Cable Management Arm

#### Table 6. Models for Australia and New Zealand

| Model       | Intel Xeon<br>Scalable<br>processor† | Memory          | RAID              | Drive bays                | ОСР  | Slots         | Power<br>supply | Fans    | Front VGA | Front diag | XCC2 | Intru switch |
|-------------|--------------------------------------|-----------------|-------------------|---------------------------|------|---------------|-----------------|---------|-----------|------------|------|--------------|
| •           | dels with a 3-year wa                |                 |                   | 7D73)                     |      |               |                 |         |           |            |      |              |
| Models with | 5th Gen Intel Xeon                   | Scalable p      | rocessors         |                           |      |               |                 |         |           |            |      |              |
| 7D73A041AU  | 1x Bronze 3508U<br>8C 125W 2.1G      | 1x 16GB<br>1Rx8 | 5350-8i           | 8x 2.5" SAS;<br>Open bay  | Open | 2x LP<br>Gen4 | 1x750W          | 6x Perf | Yes       | Yes        | Std  | Opt          |
| 7D73A040AU  | 1x Silver 4509Y<br>8C 125W 2.6G      | 1x 16GB<br>1Rx8 | 9350-8i           | 8x 2.5" SAS;<br>Open bay  | Open | 2x LP<br>Gen4 | 1x750W          | 6x Perf | Yes       | Yes        | Std  | Opt          |
| 7D73A043AU  | 1x Silver 4509Y<br>8C 125W 2.6G      | 1x 16GB<br>1Rx8 | 5350-8i           | 8x 2.5" SAS;<br>Open bay  | Open | 2x LP<br>Gen4 | 1x750W          | 6x Perf | Yes       | Yes        | Std  | Opt          |
| 7D73A04GAU  | 1x Silver 4509Y<br>8C 125W 2.6G      | 1x 16GB<br>1Rx8 | 9350-8i           | 4x 3.5" SAS;<br>Open bay  | Open | 2x LP<br>Gen4 | 1x750W          | 6x Perf | Yes       | Yes        | Std  | Opt          |
| 7D73A04EAU  | 1x Silver 4510<br>12C 150W 2.4G      | 1x 32GB<br>2Rx8 | 9350-8i           | 8x 2.5" SAS;<br>Open bay  | Open | 2x LP<br>Gen4 | 1x750W          | 6x Perf | Yes       | Yes        | Std  | Opt          |
| 7D73A04DAU  | 1x Silver 4514Y<br>16C 150W 2.0G     | 1x 32GB<br>2Rx8 | 9350-8i           | 8x 2.5" SAS;<br>Open bay  | Open | 2x LP<br>Gen4 | 1x750W          | 6x Perf | Yes       | Yes        | Std  | Opt          |
| 7D73A04KAU  | 1x Silver 4514Y<br>16C 150W 2.0G     | 1x 32GB<br>2Rx8 | 940-8i<br>4GB Tri | 10x 2.5" Any;<br>Open bay | Open | 2x LP<br>Gen4 | 1x750W          | 6x Perf | Yes       | Yes        | Std  | Opt          |
| Models with | 4th Gen Intel Xeon                   | Scalable p      | rocessors         |                           |      |               |                 |         |           |            |      |              |
| 7D73A01PAU  | 1x Silver 4410Y<br>12C 150W 2.0G     | 1x 16GB         | 5350-8i           | 8x 2.5" SAS;<br>Open bay  | Open | 2x LP<br>Gen4 | 1x750W          | 6x Perf | Yes       | Yes        | Std  | Opt          |
| 7D73A01RAU  | 1x Silver 4410Y<br>12C 150W 2.0G     | 1x 16GB         | 9350-8i           | 8x 2.5" SAS;<br>Open bay  | Open | 2x LP<br>Gen4 | 1x750W          | 6x Perf | Yes       | Yes        | Std  | Opt          |
| 7D73A01QAU  | 1x Gold 5416S<br>16C 150W 2.0G       | 1x 32GB<br>2Rx8 | 9350-8i           | 8x 2.5" SAS;<br>Open bay  | Open | 2x LP<br>Gen4 | 1x750W          | 6x Perf | Yes       | Yes        | Std  | Opt          |
| 7D73A01SAU  | 1x Gold 5418Y<br>24C 185W 2.0G       | 1x 32GB<br>2Rx8 | 940-8i<br>4GB Tri | 10x 2.5" Any;<br>Open bay | Open | 2x LP<br>Gen5 | 1x750W          | 6x Perf | Yes       | Yes        | Std  | Opt          |
| 7D73A01TAU  | 1x Gold 5418Y<br>24C 185W 2.0G       | 1x 32GB<br>2Rx8 | 9350-8i           | 8x 2.5" SAS;<br>Open bay  | Open | 2x LP<br>Gen4 | 1x750W          | 6x Perf | Yes       | Yes        | Std  | Opt          |

† Processor description: Processor model, number of cores, thermal design power (TDP), core frequency

## Models for Brazil

#### Table 7. Models for Brazil

| Model         | Intel Xeon<br>Scalable<br>processor† | Memory          | RAID       | Drive bays                        | ОСР           | Slots         | Power<br>supply    | Fans    | Front VGA | Front diag | XCC2 | Intru switch |
|---------------|--------------------------------------|-----------------|------------|-----------------------------------|---------------|---------------|--------------------|---------|-----------|------------|------|--------------|
| Standard mod  | lels with a 3-year wa                | irranty (mag    | chine type | e 7D73)                           |               |               |                    |         |           |            |      |              |
| 7D73A02JBR    | 1x Silver 4410T<br>10C 150W 2.7G     | 2x 32GB<br>1Rx4 | 9350-8i    | 4x 3.5" SAS;<br>2x 480GB<br>S4520 | 4x1Gb<br>5719 | LP+FH<br>Gen4 | 2x750W<br>Titanium | 6x Perf | Yes       | Opt        | Std  | Yes          |
| 7D73A02MBR    | 1x Silver 4410T<br>10C 150W 2.7G     | 2x 32GB<br>1Rx4 | 9350-8i    | 4x 3.5" SAS;<br>2x 480GB<br>S4520 | 4x1Gb<br>5719 | LP+FH<br>Gen4 | 2x750W<br>Titanium | 6x Perf | Yes       | Opt        | Std  | Yes          |
| TopSeller mod | dels with a 3-year wa                | arranty (ma     | chine typ  | e 7D73)                           |               |               |                    |         |           |            |      |              |
| 7D73A02CBR    | 1x Silver 4410T<br>10C 150W 2.7G     | 1x 32GB<br>1Rx4 | 9350-8i    | 4x 3.5" SAS;<br>Open bay          | 4x1Gb<br>5719 | LP+FH<br>Gen4 | 2x750W<br>Titanium | 6x Perf | Yes       | Opt        | Std  | Yes          |
| 7D73A02DBR    | 1x Silver 4410T<br>10C 150W 2.7G     | 1x 32GB<br>1Rx4 | 9350-8i    | 4x 3.5" SAS;<br>2x 480GB<br>S4520 | 4x1Gb<br>5719 | LP+FH<br>Gen4 | 2x750W<br>Titanium | 6x Perf | Yes       | Opt        | Std  | Yes          |
| 7D73A02HBR    | 1x Silver 4410T<br>10C 150W 2.7G     | 2x 32GB<br>1Rx4 | 9350-8i    | 4x 3.5" SAS;<br>Open bay          | 4x1Gb<br>5719 | LP+FH<br>Gen4 | 2x750W<br>Titanium | 6x Perf | Yes       | Opt        | Std  | Yes          |
| 7D73A04LBR    | 1x Silver 4410T<br>10C 150W 2.7G     | 2x 32GB<br>1Rx4 | 9350-8i    | 4x 3.5" SAS;<br>2x 2TB SAS<br>HDD | 4x1Gb<br>5719 | LP+FH<br>Gen4 | 2x750W<br>Titanium | 6x Perf | Yes       | Opt        | Std  | Yes          |
| 7D73A04MBR    | 1x Silver 4410T<br>10C 150W 2.7G     | 2x 32GB<br>1Rx4 | 9350-8i    | 4x 3.5" SAS;<br>1x 2TB SAS<br>HDD | 4x1Gb<br>5719 | LP+FH<br>Gen4 | 2x750W<br>Titanium | 6x Perf | Yes       | Opt        | Std  | Yes          |

† Processor description: Processor model, number of cores, thermal design power (TDP), core frequency

## Models for EMEA region

## Table 8. Models for EMEA region

| Model          | Intel Xeon<br>Scalable<br>processor† | Memory          | RAID               | Drive bays               | ОСР  | Slots         | Power<br>supply     | Fans    | Front VGA | Front diag | XCC2 | Intru switch |
|----------------|--------------------------------------|-----------------|--------------------|--------------------------|------|---------------|---------------------|---------|-----------|------------|------|--------------|
| Standard mod   | lels with a 3-year war               | ranty (mac      | hine type          | 7D73)                    |      |               |                     |         |           |            |      |              |
| Models with \$ | 5th Gen Intel Xeon S                 | Scalable p      | rocessors          | ;                        |      |               |                     |         |           |            |      |              |
| 7D73A03WEA     | 1x Silver 4509Y<br>8C 125W 2.6G      | 1x 64GB<br>2Rx4 | 940-8i<br>4GB      | 8x 2.5" SAS;<br>Open bay | Open | 2x LP<br>Gen4 | 1x1100W<br>Titanium | 6x Perf | Opt       | Yes        | Plat | Yes          |
| 7D73A03ZEA     | 1x Silver 4509Y<br>8C 125W 2.6G      | 1x 32GB<br>1Rx4 | 940-8i<br>4GB      | 8x 2.5" SAS;<br>Open bay | Open | 2x LP<br>Gen4 | 1x1100W<br>Titanium | 6x Perf | Opt       | Yes        | Plat | Yes          |
| 7D73A042EA     | 1x Silver 4509Y<br>8C 125W 2.6G      | 1x 64GB<br>2Rx4 | 9350-8i<br>2GB Int | 8x 2.5" SAS;<br>Open bay | Open | Open          | 1x1100W<br>Titanium | 6x Perf | Opt       | Yes        | Plat | Yes          |
| 7D73A047EA     | 1x Silver 4509Y<br>8C 125W 2.6G      | 1x 32GB<br>1Rx4 | 9350-8i<br>2GB Int | 8x 2.5" SAS;<br>Open bay | Open | Open          | 1x1100W<br>Titanium | 6x Perf | Opt       | Yes        | Plat | Yes          |
| 7D73A03VEA     | 1x Silver 4510<br>12C 150W 2.4G      | 1x 32GB<br>1Rx4 | 9350-8i<br>2GB Int | 8x 2.5" SAS;<br>Open bay | Open | Open          | 1x1100W<br>Titanium | 6x Perf | Opt       | Yes        | Plat | Yes          |
| 7D73A03YEA     | 1x Silver 4510<br>12C 150W 2.4G      | 1x 64GB<br>2Rx4 | 940-8i<br>4GB      | 8x 2.5" SAS;<br>Open bay | Open | 2x LP<br>Gen4 | 1x1100W<br>Titanium | 6x Perf | Opt       | Yes        | Plat | Yes          |
| 7D73A045EA     | 1x Silver 4510<br>12C 150W 2.4G      | 1x 32GB<br>1Rx4 | 940-8i<br>4GB      | 8x 2.5" SAS;<br>Open bay | Open | 2x LP<br>Gen4 | 1x1100W<br>Titanium | 6x Perf | Opt       | Yes        | Plat | Yes          |

| Model       | Intel Xeon<br>Scalable<br>processor† | Memory          | RAID               | Drive bays               | ОСР  | Slots         | Power<br>supply     | Fans    | Front VGA | Front diag | XCC2 | Intru switch |
|-------------|--------------------------------------|-----------------|--------------------|--------------------------|------|---------------|---------------------|---------|-----------|------------|------|--------------|
| 7D73A04FEA  | 1x Silver 4510<br>12C 150W 2.4G      | 1x 64GB<br>2Rx4 | 9350-8i<br>2GB Int | 8x 2.5" SAS;<br>Open bay | Open | Open          | 1x1100W<br>Titanium | 6x Perf | Opt       | Yes        | Plat | Yes          |
| 7D73A03XEA  | 1x Silver 4514Y<br>16C 150W 2.0G     | 1x 64GB<br>2Rx4 | 940-8i<br>4GB      | 8x 2.5" SAS;<br>Open bay | Open | 2x LP<br>Gen4 | 1x1100W<br>Titanium | 6x Perf | Opt       | Yes        | Plat | Yes          |
| 7D73A048EA  | 1x Silver 4514Y<br>16C 150W 2.0G     | 1x 32GB<br>1Rx4 | 940-8i<br>4GB      | 8x 2.5" SAS;<br>Open bay | Open | 2x LP<br>Gen4 | 1x1100W<br>Titanium | 6x Perf | Opt       | Yes        | Plat | Yes          |
| 7D73A049EA  | 1x Silver 4514Y<br>16C 150W 2.0G     | 1x 32GB<br>1Rx4 | 9350-8i<br>2GB Int | 8x 2.5" SAS;<br>Open bay | Open | Open          | 1x1100W<br>Titanium | 6x Perf | Opt       | Yes        | Plat | Yes          |
| 7D73A04HEA  | 1x Silver 4514Y<br>16C 150W 2.0G     | 1x 64GB<br>2Rx4 | 9350-8i<br>2GB Int | 8x 2.5" SAS;<br>Open bay | Open | Open          | 1x1100W<br>Titanium | 6x Perf | Opt       | Yes        | Plat | Yes          |
| 7D73A04BEA  | 1x Silver 4516Y+<br>24C 185W 2.2G    | 1x 64GB<br>2Rx4 | 9350-8i<br>2GB Int | 8x 2.5" SAS;<br>Open bay | Open | Open          | 1x1100W<br>Titanium | 6x Perf | Opt       | Yes        | Plat | Yes          |
| 7D73A04CEA  | 1x Gold 5515+ 8C<br>165W 3.2G        | 1x 64GB<br>2Rx4 | 9350-8i<br>2GB Int | 8x 2.5" SAS;<br>Open bay | Open | Open          | 1x1100W<br>Titanium | 6x Perf | Opt       | Yes        | Plat | Yes          |
| 7D73A04AEA  | 1x Gold 5520+<br>28C 205W 2.2G       | 1x 64GB<br>2Rx4 | 9350-8i<br>2GB Int | 8x 2.5" SAS;<br>Open bay | Open | Open          | 1x1100W<br>Titanium | 6x Perf | Opt       | Yes        | Plat | Yes          |
| 7D73A044EA  | 1x Gold 6526Y<br>16C 195W 2.8G       | 1x 64GB<br>2Rx4 | 9350-8i<br>2GB Int | 8x 2.5" SAS;<br>Open bay | Open | Open          | 1x1100W<br>Titanium | 6x Perf | Opt       | Yes        | Plat | Yes          |
| 7D73A046EA  | 1x Gold 6526Y<br>16C 195W 2.8G       | 1x 32GB<br>1Rx4 | 9350-8i<br>2GB Int | 8x 2.5" SAS;<br>Open bay | Open | Open          | 1x1100W<br>Titanium | 6x Perf | Opt       | Yes        | Plat | Yes          |
| 7D73A03UEA  | 1x Gold 6530 32C<br>270W 2.1G        | 1x 64GB<br>2Rx4 | 9350-8i<br>2GB Int | 8x 2.5" SAS;<br>Open bay | Open | Open          | 1x1100W<br>Titanium | 6x Perf | Opt       | Yes        | Plat | Yes          |
| 7D73A04JEA  | 1x Gold 6538Y+<br>32C 225W 2.2G      | 1x 64GB<br>2Rx4 | 9350-8i<br>2GB Int | 8x 2.5" SAS;<br>Open bay | Open | Open          | 1x1100W<br>Titanium | 6x Perf | Opt       | Yes        | Plat | Yes          |
| Models with | 4th Gen Intel Xeon S                 | Scalable p      | rocessors          | ;                        |      |               |                     |         |           |            |      |              |
| 7D73A01DEA  | 1x Silver 4410Y<br>12C 150W 2.0G     | 1x 64GB         | 940-8i<br>4GB      | 8x 2.5" SAS;<br>Open bay | Open | 2x LP<br>Gen5 | 1x1100W<br>Titanium | 6x Perf | Opt       | Yes        | Plat | Yes          |
| 7D73A01LEA  | 1x Silver 4410Y<br>12C 150W 2.0G     | 1x 64GB         | 9350-8i<br>2GB Int | 8x 2.5" SAS;<br>Open bay | Open | Open          | 1x1100W<br>Titanium | 6x Perf | Opt       | Yes        | Std  | Yes          |
| 7D73A02REA  | 1x Silver 4410Y<br>12C 150W 2.0G     | 1x 32GB<br>1Rx4 | 9350-8i<br>2GB Int | 8x 2.5" SAS;<br>Open bay | Open | Open          | 1x1100W<br>Titanium | 6x Perf | Opt       | Yes        | Plat | Yes          |
| 7D73A03BEA  | 1x Silver 4410Y<br>12C 150W 2.0G     | 1x 32GB<br>1Rx4 | 940-8i<br>4GB      | 8x 2.5" SAS;<br>Open bay | Open | 2x LP<br>Gen5 | 1x1100W<br>Titanium | 6x Perf | Opt       | Yes        | Plat | Yes          |
| 7D73A01JEA  | 1x Silver 4416+<br>20C 165W 2.0G     | 1x 64GB         | 9350-8i<br>2GB Int | 8x 2.5" SAS;<br>Open bay | Open | Open          | 1x1100W<br>Titanium | 6x Perf | Opt       | Yes        | Std  | Yes          |
| 7D73A02SEA  | 1x Silver 4416+<br>20C 165W 2.0G     | 1x 32GB<br>1Rx4 | 9350-8i<br>2GB Int | 8x 2.5" SAS;<br>Open bay | Open | Open          | 1x1100W<br>Titanium | 6x Perf | Opt       | Yes        | Plat | Yes          |
| 7D73A01HEA  | 1x Gold 5415+ 8C<br>150W 2.9G        | 1x 64GB         | 9350-8i<br>2GB Int | 8x 2.5" SAS;<br>Open bay | Open | Open          | 1x1100W<br>Titanium | 6x Perf | Opt       | Yes        | Std  | Yes          |
| 7D73A02YEA  | 1x Gold 5415+ 8C<br>150W 2.9G        | 1x 32GB<br>1Rx4 | 9350-8i<br>2GB Int | 8x 2.5" SAS;<br>Open bay | Open | Open          | 1x1100W<br>Titanium | 6x Perf | Opt       | Yes        | Plat | Yes          |
| 7D73A01EEA  | 1x Gold 5416S<br>16C 150W 2.0G       | 1x 64GB         | 940-8i<br>4GB      | 8x 2.5" SAS;<br>Open bay | Open | 2x LP<br>Gen5 | 1x1100W<br>Titanium | 6x Perf | Opt       | Yes        | Plat | Yes          |
| 7D73A01KEA  | 1x Gold 5416S<br>16C 150W 2.0G       | 1x 64GB         | 9350-8i<br>2GB Int | 8x 2.5" SAS;<br>Open bay | Open | Open          | 1x1100W<br>Titanium | 6x Perf | Opt       | Yes        | Std  | Yes          |
| 7D73A01GEA  | 1x Gold 5418Y<br>24C 185W 2.0G       | 1x 64GB         | 9350-8i<br>2GB Int | 8x 2.5" SAS;<br>Open bay | Open | Open          | 1x1100W<br>Titanium | 6x Perf | Opt       | Yes        | Std  | Yes          |
| 7D73A01NEA  | 1x Gold 5418Y<br>24C 185W 2.0G       | 1x 64GB         | 940-8i<br>4GB      | 8x 2.5" SAS;<br>Open bay | Open | 2x LP<br>Gen5 | 1x1100W<br>Titanium | 6x Perf | Opt       | Yes        | Plat | Yes          |
| 7D73A02UEA  | 1x Gold 5418Y<br>24C 185W 2.0G       | 1x 32GB<br>1Rx4 | 9350-8i<br>2GB Int | 8x 2.5" SAS;<br>Open bay | Open | Open          | 1x1100W<br>Titanium | 6x Perf | Opt       | Yes        | Plat | Yes          |

| Model      | Intel Xeon<br>Scalable<br>processor†   | Memory          | RAID               | Drive bays               | ОСР  | Slots         | Power<br>supply     | Fans    | Front VGA | Front diag | XCC2 | Intru switch |
|------------|--|-----------------|--------------------|--------------------------|------|---------------|---------------------|---------|-----------|------------|------|--------------|
| 7D73A01AEA | 1x Gold 6426Y<br>16C 185W 2.5G         | 1x 64GB         | 9350-8i<br>2GB Int | 8x 2.5" SAS;<br>Open bay | Open | Open          | 1x1100W<br>Titanium | 6x Perf | Opt       | Yes        | Plat | Yes          |
| 7D73A02VEA | 1x Gold 6426Y<br>16C 185W 2.5G         | 1x 32GB<br>1Rx4 | 9350-8i<br>2GB Int | 8x 2.5" SAS;<br>Open bay | Open | Open          | 1x1100W<br>Titanium | 6x Perf | Opt       | Yes        | Plat | Yes          |
| 7D73A019EA | 1x Gold 6430 32C<br>270W 2.1G          | 1x 64GB         | 9350-8i<br>2GB Int | 8x 2.5" SAS;<br>Open bay | Open | Open          | 1x1100W<br>Titanium | 6x Perf | Opt       | Yes        | Plat | Yes          |
| 7D73A01MEA | 1x Gold 6430 32C<br>270W 2.1G          | 1x 64GB         | 940-8i<br>4GB      | 8x 2.5" SAS;<br>Open bay | Open | 2x LP<br>Gen5 | 1x1100W<br>Titanium | 6x Perf | Opt       | Yes        | Std  | Yes          |
| 7D73A02TEA | 1x Gold 6430 32C<br>270W 2.1G          | 1x 32GB<br>1Rx4 | 9350-8i<br>2GB Int | 8x 2.5" SAS;<br>Open bay | Open | Open          | 1x1100W<br>Titanium | 6x Perf | Opt       | Yes        | Plat | Yes          |
| 7D73A01CEA | 1x Gold 6438Y+<br>32C 205W 2.0G        | 1x 64GB         | 9350-8i<br>2GB Int | 8x 2.5" SAS;<br>Open bay | Open | Open          | 1x1100W<br>Titanium | 6x Perf | Opt       | Yes        | Plat | Yes          |
| 7D73A01BEA | 1x Gold 6444Y<br>16C 270W 3.6G         | 1x 64GB         | 9350-8i<br>2GB Int | 8x 2.5" SAS;<br>Open bay | Open | Open          | 1x1100W<br>Titanium | 6x Perf | Opt       | Yes        | Plat | Yes          |
| 7D73A01UEA | 1x Gold 6448Y<br>32C 225W 2.1G         | 1x 64GB         | 9350-8i<br>2GB Int | 8x 2.5" SAS;<br>Open bay | Open | Open          | 1x1100W<br>Titanium | 6x Perf | Opt       | Yes        | Plat | Yes          |
| 7D73A02PEA | 1x Platinum<br>8462Y+ 32C<br>300W 2.8G | 1x 64GB         | 9350-8i<br>2GB Int | 8x 2.5" SAS;<br>Open bay | Open | Open          | 1x1100W<br>Titanium | 6x Perf | Opt       | Yes        | Plat | Yes          |

† Processor description: Processor model, number of cores, thermal design power (TDP), core frequency

## Models for Japan

Table 9. Models for Japan

| Model       | Intel Xeon<br>Scalable<br>processor† | Memory     | RAID          | Drive bays               | ОСР           | Slots         | Power<br>supply | Fans    | Front VGA | Front diag | XCC2 | Intru switch |
|-------------|--------------------------------------|------------|---------------|--------------------------|---------------|---------------|-----------------|---------|-----------|------------|------|--------------|
| Standard mo | dels with a 3-year war               | ranty (mac | hine type     | 7D73)                    |               |               |                 |         |           |            |      |              |
| 7D73A030JP  | 1x Silver 4410T<br>10C 150W 2.7G     | 1x 16GB    | 940-8i<br>4GB | 4x 3.5" SAS;<br>Open bay | 4x1Gb<br>1350 | 2x LP<br>Gen4 | 1x750W          | 6x Perf | Opt       | Yes        | Plat | Opt          |
| 7D73A035JP  | 1x Silver 4410T<br>10C 150W 2.7G     | 1x 16GB    | 940-8i<br>4GB | 8x 2.5" SAS;<br>Open bay | 4x1Gb<br>1350 | 2x LP<br>Gen4 | 1x750W          | 6x Perf | Opt       | Yes        | Plat | Opt          |
| 7D73A031JP  | 1x Silver 4410Y<br>12C 150W 2.0G     | 1x 16GB    | 940-8i<br>4GB | 4x 3.5" SAS;<br>Open bay | 4x1Gb<br>1350 | 2x LP<br>Gen4 | 1x750W          | 6x Perf | Opt       | Yes        | Plat | Opt          |
| 7D73A032JP  | 1x Silver 4410Y<br>12C 150W 2.0G     | 1x 16GB    | 940-8i<br>4GB | 8x 2.5" SAS;<br>Open bay | 4x1Gb<br>1350 | 2x LP<br>Gen4 | 1x750W          | 6x Perf | Opt       | Yes        | Plat | Opt          |
| 7D73A033JP  | 1x Silver 4416+<br>20C 165W 2.0G     | 1x 16GB    | 940-8i<br>4GB | 8x 2.5" SAS;<br>Open bay | 4x1Gb<br>1350 | 2x LP<br>Gen4 | 1x750W          | 6x Perf | Opt       | Yes        | Plat | Opt          |
| 7D73A034JP  | 1x Gold 5415+ 8C<br>150W 2.9G        | 1x 16GB    | 940-8i<br>4GB | 8x 2.5" SAS;<br>Open bay | 4x1Gb<br>1350 | 2x LP<br>Gen4 | 1x750W          | 6x Perf | Opt       | Yes        | Plat | Opt          |
| 7D73A02ZJP  | 1x Gold 5416S 16C<br>150W 2.0G       | 1x 16GB    | 940-8i<br>4GB | 8x 2.5" SAS;<br>Open bay | 4x1Gb<br>1350 | 2x LP<br>Gen4 | 1x750W          | 6x Perf | Opt       | Yes        | Plat | Opt          |

† Processor description: Processor model, number of cores, thermal design power (TDP), core frequency

#### Models for Latin American countries (except Brazil)

| Model        | Intel Xeon<br>Scalable<br>processor† | Memory          | RAID      | Drive bays   | ОСР           | Slots         | Power<br>supply | Fans    | Front VGA | Front diag | XCC2 | Intru switch |
|--------------|--------------------------------------|-----------------|-----------|--|---------------|---------------|-----------------|---------|-----------|------------|------|--------------|
| Standard mod | dels with a 3-ye                     |                 |           | <b>31</b> ,  |               |               |                 |         | 1         | r          | r    |              |
| 7D73A03QLA   | 1x Silver<br>4410Y 12C<br>150W 2.0G  | 1x 32GB<br>1Rx4 | 9350-8i   | 8x 2.5" SAS;<br>Open bay   | Open          | 2x LP<br>Gen5 | 1x750W          | 6x Perf | Opt       | Yes        | Plat | Yes          |
| 7D73A03RLA   | 1x Silver<br>4410Y 12C<br>150W 2.0G  | 1x 32GB<br>1Rx4 | 9350-8i   | 8x 2.5" SAS;<br>Open bay   | Open          | 2x LP<br>Gen5 | 1x750W          | 6x Perf | Opt       | Yes        | Plat | Yes          |
| 7D73A03SLA   | 1x Silver<br>4410Y 12C<br>150W 2.0G  | 1x 32GB<br>1Rx4 | 5350-8i   | 8x 2.5" SAS;<br>Open bay   | Open          | 2x LP<br>Gen5 | 1x750W          | 6x Perf | Opt       | Yes        | Plat | Yes          |
| TopSeller mo | dels with a 3-ye                     | ear warrant     | y (machir | ne type 7D73)  |               |               |                 |         |           |            |      |              |
| 7D73A02FLA   | 1x Silver<br>4410T 10C<br>150W 2.7G  | 1x 32GB<br>1Rx4 | 9350-8i   | 8x 2.5" SAS;<br>Open bay; 2x<br>480GB 5400 PRO<br>M.2; 1x M.2<br>SATA/x4NVMe | 4x1Gb<br>5719 | 2x LP<br>Gen5 | 1x1100W         | 6x Perf | Yes       | Yes        | Std  | Yes          |
| 7D73A02GLA   | 1x Silver<br>4410T 10C<br>150W 2.7G  | 1x 32GB<br>1Rx4 | 9350-8i   | 8x 2.5" SAS;<br>Open bay; 2x<br>480GB 5400 PRO<br>M.2; 1x M.2<br>SATA/x4NVMe | 4x1Gb<br>5719 | 2x LP<br>Gen5 | 1x1100W         | 6x Perf | Yes       | Yes        | Std  | Yes          |
| 7D73A02ALA   | 1x Silver<br>4410Y 12C<br>150W 2.0G  | 1x 32GB<br>1Rx4 | 9350-8i   | 8x 2.5" SAS;<br>Open bay; 2x<br>480GB 5400 PRO<br>M.2; 1x M.2<br>SATA/x4NVMe | 4x1Gb<br>5719 | 2x LP<br>Gen5 | 1x1100W         | 6x Perf | Yes       | Yes        | Std  | Yes          |
| 7D73A02ELA   | 1x Gold<br>5416S 16C<br>150W 2.0G    | 1x 32GB<br>1Rx4 | 9350-8i   | 8x 2.5" SAS;<br>Open bay; 2x<br>480GB 5400 PRO<br>M.2; 1x M.2<br>SATA/x4NVMe | 4x1Gb<br>5719 | 2x LP<br>Gen5 | 1x1100W         | 6x Perf | Yes       | Yes        | Std  | Yes          |
| 7D73A02LLA   | 1x Gold<br>5416S 16C<br>150W 2.0G    | 1x 32GB<br>1Rx4 | 9350-8i   | 8x 2.5" SAS;<br>Open bay; 2x<br>480GB 5400 PRO<br>M.2; 1x M.2<br>SATA/x4NVMe | 4x1Gb<br>5719 | 2x LP<br>Gen5 | 1x1100W         | 6x Perf | Yes       | Yes        | Std  | Yes          |

Table 10. Models with a 3-year warranty for Latin American countries (except Brazil)

† Processor description: Processor model, number of cores, thermal design power (TDP), core frequency

## Processors

The SR630 V3 supports processors in the 4th Gen Intel Xeon Scalable Processor family. The server supports one or two processors.

Topics in this section:

- Processor options
- Processor features
- Intel On Demand feature licensing
- One-processor configurations
- Thermal requirements by processor
- Lenovo Neptune Liquid to Air Module Closed-loop liquid cooling

- Lenovo Neptune Processor DWC Module Open-loop liquid cooling
- UEFI operating modes

## **Processor options**

All supported processors have the following characteristics:

- 8 DDR5 memory channels at 2 DIMMs per channel
- Up to 4 UPI links between processors at up to 20 GT/s
- 80 PCIe 5.0 I/O lanes

The following table lists the 5th Gen processors that are currently supported by the SR630 V3.

| Part<br>number | Feature<br>code | SKU    | Description   | Quantity supported |
|----------------|-----------------|--------|---|--------------------|
| CTO only       | BYVT            | 3508U  | Intel Xeon Bronze 3508U 8C 125W 2.1GHz Processor  | 1*                 |
| 4XG7A91484     | BYW3            | 4509Y  | ThinkSystem SR630 V3 Intel Xeon Silver 4509Y 8C 125W 2.6GHz<br>Processor Option Kit w/o Fan   | 2                  |
| 4XG7A91483     | BYW4            | 4510   | ThinkSystem SR630 V3 Intel Xeon Silver 4510 12C 150W 2.4GHz<br>Processor Option Kit w/o Fan   | 2                  |
| 4XG7A91496     | BYVS            | 4510T  | ThinkSystem SR630 V3 Intel Xeon Silver 4510T 12C 115W 2.0GHz<br>Processor Option Kit w/o Fan  | 2                  |
| 4XG7A91482     | BYVP            | 4514Y  | ThinkSystem SR630 V3 Intel Xeon Silver 4514Y 16C 150W 2.0GHz<br>Processor Option Kit w/o Fan  | 2                  |
| 4XG7A91481     | BYW6            | 4516Y+ | ThinkSystem SR630 V3 Intel Xeon Silver 4516Y+ 24C 185W 2.2GHz<br>Processor Option Kit w/o Fan | 2                  |
| CTO only       | BYVU            | 5512U  | Intel Xeon Gold 5512U 28C 185W 2.1GHz Processor   | 1*                 |
| 4XG7A91495     | BYVW            | 5515+  | ThinkSystem SR630 V3 Intel Xeon Gold 5515+ 8C 165W 3.2GHz<br>Processor Option Kit w/o Fan     | 2                  |
| 4XG7A91480     | BYW7            | 5520+  | ThinkSystem SR630 V3 Intel Xeon Gold 5520+ 28C 205W 2.2GHz<br>Processor Option Kit w/o Fan    | 2                  |
| 4XG7A91494     | BYVX            | 6526Y  | ThinkSystem SR630 V3 Intel Xeon Gold 6526Y 16C 195W 2.8GHz<br>Processor Option Kit w/o Fan    | 2                  |
| 4XG7A91479     | BYWK            | 6530   | ThinkSystem SR630 V3 Intel Xeon Gold 6530 32C 270W 2.1GHz<br>Processor Option Kit w/o Fan     | 2                  |
| 4XG7A91491     | BYW0            | 6534   | ThinkSystem SR630 V3 Intel Xeon Gold 6534 8C 195W 3.9GHz<br>Processor Option Kit w/o Fan      | 2                  |
| 4XG7A91828     | BYVQ            | 6538N  | ThinkSystem SR630 V3 Intel Xeon Gold 6538N 32C 205W 2.1GHz<br>Processor Option Kit w/o Fan    | 2                  |
| 4XG7A91478     | BYW8            | 6538Y+ | ThinkSystem SR630 V3 Intel Xeon Gold 6538Y+ 32C 225W 2.2GHz<br>Processor Option Kit w/o Fan   | 2                  |
| 4XG7A91493     | BYVY            | 6542Y  | ThinkSystem SR630 V3 Intel Xeon Gold 6542Y 24C 250W 2.9GHz<br>Processor Option Kit w/o Fan    | 2                  |
| 4XG7A91490     | BYW1            | 6544Y  | ThinkSystem SR630 V3 Intel Xeon Gold 6544Y 16C 270W 3.6GHz<br>Processor Option Kit w/o Fan    | 2                  |
| 4XG7A91827     | BYVR            | 6548N  | ThinkSystem SR630 V3 Intel Xeon Gold 6548N 32C 250W 2.8GHz<br>Processor Option Kit w/o Fan    | 2                  |
| 4XG7A91492     | BYVZ            | 6548Y+ | ThinkSystem SR630 V3 Intel Xeon Gold 6548Y+ 32C 250W 2.5GHz<br>Processor Option Kit w/o Fan   | 2                  |

| Table 11. 5th Gen Intel Xeon Processor suppor | ble 11. 5th | 5th Gen Intel Xe | eon Processor | support |
|---|-------------|------------------|---------------|---------|
|---|-------------|------------------|---------------|---------|

| Part<br>number | Feature<br>code | SKU    | Description   | Quantity supported |
|----------------|-----------------|--------|---|--------------------|
| 4XG7A91498     | BYW9            | 6554S  | ThinkSystem SR630 V3 Intel Xeon Gold 6554S 36C 270W 2.2GHz<br>Processor Option Kit w/o Fan      | 2                  |
| CTO only       | BYVV            | 6558Q  | Intel Xeon Gold 6558Q 32C 350W 3.2GHz Processor   | 2                  |
| 4XG7A91477     | BYW5            | 8558   | ThinkSystem SR630 V3 Intel Xeon Platinum 8558 48C 330W 2.1GHz<br>Processor Option Kit w/o Fan   | 2                  |
| 4XG7A91497     | BYWA            | 8558P  | ThinkSystem SR630 V3 Intel Xeon Platinum 8558P 48C 350W 2.7GHz Processor Option Kit w/o Fan     | 2                  |
| CTO only       | BYWE            | 8558U  | Intel Xeon Platinum 8558U 48C 300W 2.0GHz Processor   | 1*                 |
| 4XG7A91489     | BYW2            | 8562Y+ | ThinkSystem SR630 V3 Intel Xeon Platinum 8562Y+ 32C 300W 2.8GHz Processor Option Kit w/o Fan    | 2                  |
| 4XG7A91488     | BYWF            | 8568Y+ | ThinkSystem SR630 V3 Intel Xeon Platinum 8568Y+ 48C 350W<br>2.3GHz Processor Option Kit w/o Fan | 2                  |
| 4XG7A91487     | BYWG            | 8570   | ThinkSystem SR630 V3 Intel Xeon Platinum 8570 56C 350W 2.1GHz<br>Processor Option Kit w/o Fan   | 2                  |
| CTO only       | BYWD            | 8571N  | Intel Xeon Platinum 8571N 52C 300W 2.4GHz Processor   | 1*                 |
| 4XG7A91486     | BYWH            | 8580   | ThinkSystem SR630 V3 Intel Xeon Platinum 8580 60C 350W 2.0GHz<br>Processor Option Kit w/o Fan   | 2                  |
| CTO only       | BYWC            | 8581V  | Intel Xeon Platinum 8581V 60C 270W 2.0GHz Processor   | 1*                 |
| 4XG7A91485     | BYWJ            | 8592+  | ThinkSystem SR630 V3 Intel Xeon Platinum 8592+ 64C 350W<br>1.9GHz Processor Option Kit w/o Fan  | 2                  |
| 4XG7A91829     | BYWB            | 8592V  | ThinkSystem SR630 V3 Intel Xeon Platinum 8592V 64C 330W 2.0GHz Processor Option Kit w/o Fan     | 2                  |

\* These processors are single-socket capable processors and are only available in configure-to-order builds or in preconfigured models. Not available as option part numbers.

The following table lists the 4th Gen processors that are currently supported by the SR630 V3.

| Part<br>number | Feature<br>code | SKU   | Description  | Maximum<br>quantity |
|----------------|-----------------|-------|--|---------------------|
| CTO only       | BQ68            | 3408U | Intel Xeon Bronze 3408U 8C 125W 1.8GHz Processor   | 1*                  |
| 4XG7A83807     | BQ64            | 4410T | ThinkSystem SR630 V3 Intel Xeon Silver 4410T 10C 150W 2.7GHz<br>Processor Option Kit w/o Fan | 2                   |
| 4XG7A83810     | BQ67            | 4410Y | ThinkSystem SR630 V3 Intel Xeon Silver 4410Y 12C 150W 2.0GHz<br>Processor Option Kit w/o Fan | 2                   |
| 4XG7A83812     | BQ69            | 4416+ | ThinkSystem SR630 V3 Intel Xeon Silver 4416+ 20C 165W 2.0GHz<br>Processor Option Kit w/o Fan | 2                   |
| CTO only       | BQ6J            | 5411N | Intel Xeon Gold 5411N 24C 165W 1.9GHz Processor  | 1*                  |
| CTO only       | BU1V            | 5412U | Intel Xeon Gold 5412U 24C 185W 2.1GHz Processor  | 1*                  |
| 4XG7A83806     | BQ63            | 5415+ | ThinkSystem SR630 V3 Intel Xeon Gold 5415+ 8C 150W 2.9GHz<br>Processor Option Kit w/o Fan    | 2                   |
| 4XG7A83823     | BQ6L            | 5416S | ThinkSystem SR630 V3 Intel Xeon Gold 5416S 16C 150W 2.0GHz<br>Processor Option Kit w/o Fan   | 2                   |
| 4XG7A83820     | BQ6H            | 5418N | ThinkSystem SR630 V3 Intel Xeon Gold 5418N 24C 165W 1.8GHz<br>Processor Option Kit w/o Fan   | 2                   |
| 4XG7A83809     | BQ66            | 5418Y | ThinkSystem SR630 V3 Intel Xeon Gold 5418Y 24C 185W 2.0GHz<br>Processor Option Kit w/o Fan   | 2                   |

Table 12. 4th Gen Intel Xeon Processor support

| Part<br>number | Feature<br>code | SKU    | Description   | Maximum<br>quantity |
|----------------|-----------------|--------|---|---------------------|
| 4XG7A83808     | BQ65            | 5420+  | ThinkSystem SR630 V3 Intel Xeon Gold 5420+ 28C 205W 2.0GHz<br>Processor Option Kit w/o Fan      | 2                   |
| CTO only       | BXHX            | 5423N  | Intel Xeon Gold 5423N 20C 145W 2.1GHz Processor   | 1*                  |
| CTO only       | BXHY            | 5433N  | Intel Xeon Gold 5433N 20C 160W 2.3GHz Processor   | 1*                  |
| CTO only       | BYQK            | 6403N  | Intel Xeon Gold 6403N 24C 185W 1.9GHz Processor   | 1*                  |
| CTO only       | BPPD            | 6414U  | Intel Xeon Gold 6414U 32C 250W 2.0GHz Processor   | 1*                  |
| 4XG7A83815     | BQ6C            | 6416H  | ThinkSystem SR630 V3 Intel Xeon Gold 6416H 18C 165W 2.2GHz<br>Processor Option Kit w/o Fan      | 2                   |
| 4XG7A83814     | BQ6B            | 6418H  | ThinkSystem SR630 V3 Intel Xeon Gold 6418H 24C 185W 2.1GHz<br>Processor Option Kit w/o Fan      | 2                   |
| CTO only       | BQ6G            | 6421N  | Intel Xeon Gold 6421N 32C 185W 1.8GHz Processor   | 1*                  |
| CTO only       | BYQH            | 6423N  | Intel Xeon Gold 6423N 28C 195W 2.0GHz Processor   | 1*                  |
| 4XG7A83803     | BPQF            | 6426Y  | ThinkSystem SR630 V3 Intel Xeon Gold 6426Y 16C 185W 2.5GHz<br>Processor Option Kit w/o Fan      | 2                   |
| 4XG7A83818     | BQ6F            | 6428N  | ThinkSystem SR630 V3 Intel Xeon Gold 6428N 32C 185W 1.8GHz<br>Processor Option Kit w/o Fan      | 2                   |
| 4XG7A83777     | BPPC            | 6430   | ThinkSystem SR630 V3 Intel Xeon Gold 6430 32C 270W 2.1GHz<br>Processor Option Kit w/o Fan       | 2                   |
| CTO only       | BYQJ            | 6433N  | Intel Xeon Gold 6433N 32C 205W 2.0GHz Processor   | 1*                  |
| 4XG7A83801     | BPQC            | 6434   | ThinkSystem SR630 V3 Intel Xeon Gold 6434 8C 195W 3.7GHz<br>Processor Option Kit w/o Fan        | 2                   |
| 4XG7A83817     | BQ6E            | 6434H  | ThinkSystem SR630 V3 Intel Xeon Gold 6434H 8C 195W 3.7GHz<br>Processor Option Kit w/o Fan       | 2                   |
| 4XG7A83822     | BQ6K            | 6438M  | ThinkSystem SR630 V3 Intel Xeon Gold 6438M 32C 205W 2.2-<br>2.2GHz Processor Option Kit w/o Fan | 2                   |
| 4XG7A83816     | BQ6D            | 6438N  | ThinkSystem SR630 V3 Intel Xeon Gold 6438N 32C 205W 2.0GHz<br>Processor Option Kit w/o Fan      | 2                   |
| 4XG7A83804     | BQ62            | 6438Y+ | ThinkSystem SR630 V3 Intel Xeon Gold 6438Y+ 32C 205W 2.0GHz<br>Processor Option Kit w/o Fan     | 2                   |
| 4XG7A83802     | BPQE            | 6442Y  | ThinkSystem SR630 V3 Intel Xeon Gold 6442Y 24C 225W 2.6GHz<br>Processor Option Kit w/o Fan      | 2                   |
| CTO only       | BYQG            | 6443N  | Intel Xeon Gold 6443N 32C 195W 1.6GHz Processor   | 1*                  |
| 4XG7A83800     | BPQB            | 6444Y  | ThinkSystem SR630 V3 Intel Xeon Gold 6444Y 16C 270W 3.6GHz<br>Processor Option Kit w/o Fan      | 2                   |
| 4XG7A83813     | BQ6A            | 6448H  | ThinkSystem SR630 V3 Intel Xeon Gold 6448H 32C 250W 2.4GHz<br>Processor Option Kit w/o Fan      | 2                   |
| 4XG7A83805     | BPQD            | 6448Y  | ThinkSystem SR630 V3 Intel Xeon Gold 6448Y 32C 225W 2.1GHz<br>Processor Option Kit w/o Fan      | 2                   |
| 4XG7A83788     | BPPM            | 6454S  | ThinkSystem SR630 V3 Intel Xeon Gold 6454S 32C 270W 2.2GHz<br>Processor Option Kit w/o Fan      | 2                   |
| CTO only       | BPQG            | 6458Q  | Intel Xeon Gold 6458Q 32C 350W 3.1GHz Processor   | 2                   |
| 4XG7A83785     | BPPH            | 8444H  | ThinkSystem SR630 V3 Intel Xeon Platinum 8444H 16C 270W 2.9GHz Processor Option Kit w/o Fan     | 2                   |
| 4XG7A83783     | BPPG            | 8450H  | ThinkSystem SR630 V3 Intel Xeon Platinum 8450H 28C 250W 2.0GHz Processor Option Kit w/o Fan     | 2                   |

| Part<br>number | Feature<br>code | SKU    | Description   | Maximum<br>quantity |
|----------------|-----------------|--------|---|---------------------|
| 4XG7A83778     | BPPB            | 8452Y  | ThinkSystem SR630 V3 Intel Xeon Platinum 8452Y 36C 300W 2.0GHz Processor Option Kit w/o Fan     | 2                   |
| 4XG7A83782     | BPPF            | 8454H  | ThinkSystem SR630 V3 Intel Xeon Platinum 8454H 32C 270W 2.1GHz Processor Option Kit w/o Fan     | 2                   |
| 4XG7A83795     | BPPT            | 8458P  | ThinkSystem SR630 V3 Intel Xeon Platinum 8458P 44C 350W 2.7GHz Processor Option Kit w/o Fan     | 2                   |
| 4XG7A83781     | BPPN            | 8460H  | ThinkSystem SR630 V3 Intel Xeon Platinum 8460H 40C 330W 2.2GHz Processor Option Kit w/o Fan     | 2                   |
| 4XG7A83789     | BPPQ            | 8460Y+ | ThinkSystem SR630 V3 Intel Xeon Platinum 8460Y+ 40C 300W<br>2.0GHz Processor Option Kit w/o Fan | 2                   |
| CTO only       | BPPK            | 8461V  | Intel Xeon Platinum 8461V 48C 300W 2.2GHz Processor   | 1*                  |
| 4XG7A83799     | BPQA            | 8462Y+ | ThinkSystem SR630 V3 Intel Xeon Platinum 8462Y+ 32C 300W<br>2.8GHz Processor Option Kit w/o Fan | 2                   |
| 4XG7A83796     | BPPU            | 8468   | ThinkSystem SR630 V3 Intel Xeon Platinum 8468 48C 350W 2.1GHz<br>Processor Option Kit w/o Fan   | 2                   |
| 4XG7A83780     | BPPE            | 8468H  | ThinkSystem SR630 V3 Intel Xeon Platinum 8468H 48C 330W 2.1GHz Processor Option Kit w/o Fan     | 2                   |
| 4XG7A83791     | BPPP            | 8468V  | ThinkSystem SR630 V3 Intel Xeon Platinum 8468V 48C 330W 2.4GHz Processor Option Kit w/o Fan     | 2                   |
| 4XG7A83797     | BN0N            | 8470   | ThinkSystem SR630 V3 Intel Xeon Platinum 8470 52C 350W 2.0GHz<br>Processor Option Kit w/o Fan   | 2                   |
| 4XG7A83786     | BPPJ            | 8470N  | ThinkSystem SR630 V3 Intel Xeon Platinum 8470N 52C 300W<br>1.7GHz Processor Option Kit w/o Fan  | 2                   |
| CTO only       | BN0P            | 8470Q  | Intel Xeon Platinum 8470Q 52C 350W 2.1GHz Processor   | 2                   |
| CTO only       | BPPR            | 8471N  | Intel Xeon Platinum 8471N 52C 300W 1.8GHz Processor   | 1*                  |
| 4XG7A83798     | BN0M            | 8480+  | ThinkSystem SR630 V3 Intel Xeon Platinum 8480+ 56C 350W 2.0GHz<br>Processor Option Kit w/o Fan  | 2                   |
| 4XG7A90851     | BXNW            | 8480CL | ThinkSystem SR630 V3 Intel Xeon Platinum 8480CL 56C 350W<br>2.0GHz Processor Option Kit w/o Fan | 2                   |
| 4XG7A83794     | BPPS            | 8490H  | ThinkSystem SR630 V3 Intel Xeon Platinum 8490H 60C 350W<br>1.9GHz Processor Option Kit w/o Fan  | 2                   |
|                | -               | -      |   | •                   |

\* These processors are single-socket capable processors and are only available in configure-to-order builds or in preconfigured models. Not available as option part numbers.

Configuration notes:

• Processor options include a heatsink but do not include a system fan

#### **Processor features**

Processors supported by the SR630 V3 introduce new embedded accelerators to add even more processing capability:

• QuickAssist Technology (Intel QAT)

Help reduce system resource consumption by providing accelerated cryptography, key protection, and data compression with Intel QuickAssist Technology (Intel QAT). By offloading encryption and decryption, this built-in accelerator helps free up processor cores and helps systems serve a larger number of clients.

• Intel Dynamic Load Balancer (Intel DLB)

Improve the system performance related to handling network data on multi-core Intel Xeon Scalable processors. Intel Dynamic Load Balancer (Intel DLB) enables the efficient distribution of network processing across multiple CPU cores/threads and dynamically distributes network data across multiple CPU cores for processing as the system load varies. Intel DLB also restores the order of networking data packets processed simultaneously on CPU cores.

• Intel Data Streaming Accelerator (Intel DSA)

Drive high performance for storage, networking, and data-intensive workloads by improving streaming data movement and transformation operations. Intel Data Streaming Accelerator (Intel DSA) is designed to offload the most common data movement tasks that cause overhead in data center-scale deployments. Intel DSA helps speed up data movement across the CPU, memory, and caches, as well as all attached memory, storage, and network devices.

• Intel In-Memory Analytics Accelerator (Intel IAA)

Run database and analytics workloads faster, with potentially greater power efficiency. Intel In-Memory Analytics Accelerator (Intel IAA) increases query throughput and decreases the memory footprint for inmemory database and big data analytics workloads. Intel IAA is ideal for in-memory databases, open source databases and data stores like RocksDB, Redis, Cassandra, and MySQL.

• Intel Advanced Matrix Extensions (Intel AMX)

Intel Advanced Matrix Extensions (Intel AMX) is a built-in accelerator in all Silver, Gold, and Platinum processors that significantly improves deep learning training and inference. With Intel AMX, you can fine-tune deep learning models or train small to medium models in just minutes. Intel AMX offers discrete accelerator performance without added hardware and complexity.

The processors also support a separate and encrypted memory space, known as the SGX Enclave, for use by Intel Software Guard Extensions (SGX). The size of the SGX Enclave supported varies by processor model. Intel SGX offers hardware-based memory encryption that isolates specific application code and data in memory. It allows user-level code to allocate private regions of memory (enclaves) which are designed to be protected from processes running at higher privilege levels.

The following table summarizes the key features of all supported 5th Gen processors in the SR630 V3.

|              |                   | Core speed          |           | Max             | UPI 2.0          |      |     | Accele | erators |     | SGX             |
|--------------|-------------------|---------------------|-----------|-----------------|------------------|------|-----|--------|---------|-----|-----------------|
| CPU<br>model | Cores/<br>threads | (Base /<br>TB max†) | L3 cache* | memory<br>speed | links &<br>speed | TDP  | QAT | DLB    | DSA     | IAA | Enclave<br>Size |
| 3508U        | 8 / 8**           | 2.1 / 2.2 GHz       | 22.5 MB*  | 4400 MHz        | None‡            | 125W | 0   | 0      | 1       | 0   | 64GB            |
| 4509Y        | 8 / 16            | 2.6 / 4.1 GHz       | 22.5 MB*  | 4400 MHz        | 2 / 16 GT/s      | 125W | 0   | 0      | 1       | 0   | 64GB            |
| 4510         | 12 / 24           | 2.4 / 4.1 GHz       | 30 MB*    | 4400 MHz        | 2 / 16 GT/s      | 150W | 0   | 0      | 1       | 0   | 64GB            |
| 4510T        | 12 / 24           | 2.0 / 3.7 GHz       | 30 MB*    | 4400 MHz        | 2 / 16 GT/s      | 115W | 0   | 0      | 1       | 0   | 64GB            |
| 4514Y        | 16 / 32           | 2.0 / 3.4 GHz       | 30 MB     | 4400 MHz        | 2 / 16 GT/s      | 150W | 0   | 0      | 1       | 0   | 64GB            |
| 4516Y+       | 24 / 48           | 2.2 / 3.7 GHz       | 45 MB     | 4400 MHz        | 2 / 16 GT/s      | 185W | 1   | 1      | 1       | 1   | 64GB            |
| 5512U        | 28 / 56           | 2.1 / 3.7 GHz       | 52.5 MB   | 4800 MHz        | None‡            | 185W | 0   | 0      | 1       | 0   | 128GB           |
| 5515+        | 8 / 16            | 3.2 / 4.1 GHz       | 22.5 MB*  | 4800 MHz        | 3 / 20 GT/s      | 165W | 1   | 1      | 1       | 1   | 128GB           |
| 5520+        | 28 / 56           | 2.2 / 4.0 GHz       | 52.5 MB   | 4800 MHz        | 3 / 20 GT/s      | 205W | 1   | 1      | 1       | 1   | 128GB           |
| 6526Y        | 16 / 32           | 2.8 / 3.9 GHz       | 37.5 MB*  | 5200 MHz        | 3 / 20 GT/s      | 195W | 0   | 0      | 1       | 0   | 128GB           |
| 6530         | 32 / 64           | 2.1 / 4.0 GHz       | 160 MB*   | 4800 MHz        | 3 / 20 GT/s      | 270W | 0   | 0      | 1       | 0   | 128GB           |
| 6534         | 8 / 16            | 3.9 / 4.2 GHz       | 22.5 MB*  | 4800 MHz        | 3 / 20 GT/s      | 195W | 0   | 0      | 1       | 0   | 128GB           |
| 6538N        | 32 / 64           | 2.1 / 4.1 GHz       | 60 MB     | 5200 MHz        | 3 / 20 GT/s      | 205W | 2   | 2      | 1       | 0   | 128GB           |
| 6538Y+       | 32 / 64           | 2.2 / 4.0 GHz       | 60 MB     | 5200 MHz        | 3 / 20 GT/s      | 225W | 1   | 1      | 1       | 1   | 128GB           |
| 6542Y        | 24 / 48           | 2.9 / 4.1 GHz       | 60 MB*    | 5200 MHz        | 3 / 20 GT/s      | 250W | 0   | 0      | 1       | 0   | 128GB           |
| 6544Y        | 16 / 32           | 3.6 / 4.1 GHz       | 45 MB*    | 5200 MHz        | 3 / 20 GT/s      | 270W | 0   | 0      | 1       | 0   | 128GB           |
| 6548N        | 32 / 64           | 2.8 / 4.1 GHz       | 60 MB     | 5200 MHz        | 3 / 20 GT/s      | 250W | 2   | 2      | 1       | 0   | 128GB           |
| 6548Y+       | 32 / 64           | 2.5 / 4.1 GHz       | 60 MB     | 5200 MHz        | 3 / 20 GT/s      | 250W | 1   | 1      | 1       | 1   | 128GB           |
| 6554S        | 36 / 72           | 2.2 / 4.0 GHz       | 180 MB*   | 5200 MHz        | 4 / 20 GT/s      | 270W | 4   | 4      | 4       | 0   | 128GB           |
| 6558Q        | 32 / 64           | 3.2 / 4.1 GHz       | 60 MB     | 5200 MHz        | 3 / 20 GT/s      | 350W | 0   | 0      | 1       | 0   | 128GB           |
| 8558         | 48 / 96           | 2.1 / 4.0 GHz       | 260 MB*   | 5200 MHz        | 4 / 20 GT/s      | 330W | 0   | 0      | 1       | 0   | 512GB           |
| 8558P        | 48 / 96           | 2.7 / 4.0 GHz       | 260 MB*   | 5600 MHz        | 3 / 20 GT/s      | 350W | 1   | 1      | 1       | 1   | 512GB           |
| 8558U        | 48 / 96           | 2.0 / 4.0 GHz       | 260 MB*   | 4800 MHz        | None‡            | 300W | 0   | 0      | 1       | 0   | 512GB           |
| 8562Y+       | 32 / 64           | 2.8 / 4.1 GHz       | 60 MB     | 5600 MHz        | 3 / 20 GT/s      | 300W | 1   | 1      | 1       | 1   | 512GB           |
| 8568Y+       | 48 / 96           | 2.3 / 4.0 GHz       | 300 MB*   | 5600 MHz        | 4 / 20 GT/s      | 350W | 1   | 1      | 1       | 1   | 512GB           |
| 8570         | 56 / 112          | 2.1 / 4.0 GHz       | 300 MB*   | 5600 MHz        | 4 / 20 GT/s      | 350W | 0   | 0      | 1       | 0   | 512GB           |
| 8571N        | 52 / 104          | 2.4 / 4.0 GHz       | 300 MB*   | 4800 MHz        | None‡            | 300W | 4   | 4      | 4       | 4   | 512GB           |
| 8580         | 60 / 120          | 2.0 / 4.0 GHz       | 300 MB*   | 5600 MHz        | 4 / 20 GT/s      | 350W | 0   | 0      | 1       | 0   | 512GB           |
| 8581V        | 60 / 120          | 2.0 / 3.9 GHz       | 300 MB*   | 4800 MHz        | None‡            | 270W | 1   | 1      | 1       | 1   | 512GB           |
| 8592+        | 64 / 128          | 1.9 / 3.9 GHz       | 320 MB*   | 5600 MHz        | 4 / 20 GT/s      | 350W | 1   | 1      | 1       | 1   | 512GB           |
| 8592V        | 64 / 128          | 2.0 / 3.9 GHz       | 320 MB*   | 4800 MHz        | 3 / 20 GT/s      | 330W | 1   | 1      | 1       | 1   | 512GB           |
| -            |                   |                     | -         | -               | -                | -    |     |        |         | -   | -               |

Table 13. 5th Gen Intel Xeon Processor features

† The maximum single-core frequency at with the processor is capable of operating

\* L3 cache is 1.875 MB per core or larger. Processors with a larger L3 cache per core are marked with an \*

\*\* Bronze 3508U aprocessor does not support Hyper-Threading Technology

‡ SKUs with a U suffix as well as some other SKUs have no UPI links and are are single-socket only

The following table summarizes the key features of all supported 4th Gen processors in the SR630 V3.

|              | Core spee         |                     | e speed   |                 | Max UPI 2.0      |      |     | SGX |     |     |                 |
|--------------|-------------------|---------------------|-----------|-----------------|------------------|------|-----|-----|-----|-----|-----------------|
| CPU<br>model | Cores/<br>threads | (Base /<br>TB max†) | L3 cache* | memory<br>speed | links &<br>speed | TDP  | QAT | DLB | DSA | IAA | Enclave<br>Size |
| 3408U        | 8 / 8**           | 1.8 / 1.9 GHz       | 22.5 MB*  | 4000 MHz        | None‡            | 125W | 0   | 0   | 1   | 0   | 64GB            |
| 4410T        | 10 / 20           | 2.7 / 4.0 GHz       | 26.25 MB* | 4000 MHz        | 2 / 16 GT/s      | 150W | 0   | 0   | 1   | 0   | 64GB            |
| 4410Y        | 12 / 24           | 2.0 / 3.9 GHz       | 30 MB*    | 4000 MHz        | 2 / 16 GT/s      | 150W | 0   | 0   | 1   | 0   | 64GB            |

|                |                    | Core speed                     |                     | Мах             | UPI 2.0           |      |     | Accele | erators |     | SGX             |
|----------------|--------------------|--------------------------------|---------------------|-----------------|-------------------|------|-----|--------|---------|-----|-----------------|
| CPU<br>model   | Cores/<br>threads  | (Base /<br>TB max†)            | L3 cache*           | memory<br>speed | links &<br>speed  | TDP  | QAT | DLB    | DSA     | IAA | Enclave<br>Size |
| 4416+          | 20 / 40            | 2.0 / 3.9 GHz                  | 37.5 MB             | 4000 MHz        | 2 / 16 GT/s       | 165W | 1   | 1      | 1       | 1   | 64GB            |
| 5411N          | 24 / 48            | 1.9 / 3.9 GHz                  | 45 MB               | 4400 MHz        | None±             | 165W | 2   | 2      | 1       | 0   | 128GB           |
| 5412U          | 24 / 48            | 2.1 / 3.9 GHz                  | 45 MB               | 4400 MHz        | None‡             | 185W | 0   | 0      | 1       | 0   | 128GB           |
| 5415+          | 8/16               | 2.9 / 4.1 GHz                  | 22.5 MB*            | 4400 MHz        | 3 / 16 GT/s       | 150W | 1   | 1      | 1       | 1   | 128GB           |
| 5416S          | 16/32              | 2.0 / 4.0 GHz                  | 30 MB               | 4400 MHz        | 3 / 16 GT/s       | 150W | 2   | 2      | 1       | 0   | 128GB           |
| 5418N          | 24 / 48            | 1.8 / 3.8 GHz                  | 45 MB               | 4000 MHz        | 3 / 16 GT/s       | 165W | 2   | 2      | 1       | 0   | 128GB           |
| 5418Y          | 24 / 48            | 2.0 / 3.8 GHz                  | 45 MB               | 4400 MHz        | 3 / 16 GT/s       | 185W | 0   | 0      | 1       | 0   | 128GB           |
| 5420+          | 28 / 56            | 2.0 / 4.1 GHz                  | 52.5 MB             | 4400 MHz        | 3 / 16 GT/s       | 205W | 1   | 1      | 1       | 1   | 128GB           |
| 5423N          | 20/40              | 2.1 / 4.0 GHz                  | 37.5 MB             | 4000 MHz        | None±             | 145W | 0   | 0      | 1       | 0   | 128GB           |
| 5433N          | 24 / 48            | 1.9 / 3.6 GHz                  | 45 MB               | 4000 MHz        | None‡             | 160W | 0   | 0      | 1       | 0   | 128GB           |
| 6403N          | 24/48              | 1.9 / 3.6 GHz                  | 45 MB               | 4000 MHz        | None‡             | 185W | 0   | 0      | 1       | 0   | 128GB           |
| 6414U          | 32/64              | 2.0 / 3.4 GHz                  | 60 MB               | 4800 MHz        | Nonet             | 250W | 0   | 0      | 1       | 0   | 128GB           |
| 6416H          | 18/36              | 2.2 / 4.2 GHz                  | 45 MB*              | 4800 MHz        | 3 / 16 GT/s       | 165W | 0   | 0      | 1       | 1   | 512GB           |
| 6418H          | 24 / 48            | 2.1 / 4.0 GHz                  | 40 MB*              | 4800 MHz        | 3 / 16 GT/s       | 185W | 0   | 0      | 1       | 1   | 512GB           |
| 6421N          | 32 / 64            | 1.8 / 3.6 GHz                  | 60 MB               | 4400 MHz        | None±             | 185W | 0   | 0      | 1       | 0   | 128GB           |
| 6423N          | 28 / 56            | 2.0 / 3.6 GHz                  | 52.5 MB             | 4400 MHz        | None‡             | 195W | 0   | 0      | 1       | 0   | 128GB           |
| 6426Y          | 16/32              | 2.5 / 4.1 GHz                  | 37.5 MB*            | 4800 MHz        | 3 / 16 GT/s       | 185W | 0   | 0      | 1       | 0   | 128GB           |
| 6428N          | 32 / 64            | 1.8 / 3.8 GHz                  | 60 MB               | 4000 MHz        | 3 / 16 GT/s       | 185W | 2   | 2      | 1       | 0   | 128GB           |
| 6430           | 32 / 64            | 2.1 / 3.4 GHz                  | 60 MB               | 4000 MHz        | 3 / 16 GT/s       | 270W | 0   | 0      | 1       | 0   | 128GB           |
| 6433N          | 32 / 64            | 2.1 / 3.4 GHz<br>2.0 / 3.6 GHz | 60 MB               | 4400 MHz        | None <sup>±</sup> | 205W | 0   | 0      | 1       | 0   | 128GB           |
| 6434           | 32 / 04<br>8 / 16  | 3.7 / 4.1 GHz                  | 22.5 MB*            | 4400 MHz        | 3 / 16 GT/s       | 205W | 0   | 0      | 1       | 0   | 128GB           |
| 6434H          | 8 / 16             | 3.7 / 4.1 GHz                  | 22.5 MB<br>22.5 MB* | 4800 MHz        | 3 / 16 GT/s       | 195W | 0   | 0      | 1       | 1   | 512GB           |
| 6438M          | 32/64              | 2.2 / 3.9 GHz                  | 60 MB               | 4800 MHz        | 3 / 16 GT/s       | 205W | 0   | 0      | 1       | 1   | 128GB           |
| 6438N          | 32 / 64            | 2.2 / 3.9 GHz<br>2.0 / 3.6 GHz | 60 MB               | 4800 MHz        | 3 / 16 GT/s       | 205W | 2   | 2      | 1       | 0   | 128GB           |
| 6438Y+         | 32 / 64            | 2.0 / 3.0 GHz<br>2.0 / 4.0 GHz | 60 MB               | 4800 MHz        | 3 / 16 GT/s       | 205W | 2   | 2      | 1       | 1   | 128GB           |
| 6442Y          | 32 / 64<br>24 / 48 | 2.0 / 4.0 GHz<br>2.6 / 4.0 GHz | 60 MB*              | 4800 MHz        | 3 / 16 GT/s       | 205W | 0   | 0      | 1       | 0   | 128GB           |
| 64421<br>6443N | 24 / 48            | 2.0 / 4.0 GHz<br>2.0 / 3.6 GHz | 60 MB               | 4400 MHz        | Nonet             | 225W | 0   | 0      | 1       | 0   | 128GB           |
| 6444Y          | 32 / 64<br>16 / 32 | 2.0 / 3.6 GHZ                  | 45 MB*              | 4400 MHz        | 3 / 16 GT/s       | 270W | 0   | 0      | 1       | 0   | 128GB           |
| 6448H          | 32/64              | 2.4 / 4.1 GHz                  | 43 MB               | 4800 MHz        | 3 / 16 GT/s       | 270W | 2   | 2      | 1       | 1   | 512GB           |
| 6448Y          | 32 / 64            | 2.4 / 4.1 GHZ                  | 60 MB               | 4800 MHz        | 3 / 16 GT/s       | 250W | 2   | 2      | 1       | 0   | 128GB           |
|                |                    |                                |                     |                 |                   |      | 4   | _      |         | 0   |                 |
| 6454S          | 32 / 64<br>32 / 64 | 2.2 / 3.4 GHz<br>3.1 / 4.0 GHz | 60 MB               | 4800 MHz        | 4 / 16 GT/s       |      | 4   | 4      | 4       | 0   | 128GB<br>128GB  |
| 6458Q          |                    |                                | 60 MB               | 4800 MHz        | 3 / 16 GT/s       | 350W | 0   | 0      | 1       | -   |                 |
| 8444H          | 16/32              | 2.9 / 4.0 GHz                  | 45 MB*              | 4800 MHz        | 4 / 16 GT/s       | 270W | -   | 0      | 4       | 4   | 512GB           |
| 8450H          | 28/56              | 2.0 / 3.5 GHz                  | 75 MB*              | 4800 MHz        | 4 / 16 GT/s       | 250W | 0   | 0      | 4       | 4   | 512GB           |
| 8452Y          | 36/72              | 2.0 / 3.2 GHz                  | 67.5 MB<br>82.5 MB* | 4800 MHz        | 4 / 16 GT/s       | 300W | 0   | 0      | 1       | 0   | 128GB           |
| 8454H          | 32/64              | 2.1 / 3.4 GHz                  |                     | 4800 MHz        | 4 / 16 GT/s       | 270W |     | 4      | 4       | 4   | 512GB           |
| 8458P          | 44 / 88            | 2.7 / 3.8 GHz                  | 82.5 MB             | 4800 MHz        | 3 / 16 GT/s       | 350W | 1   | 1      | 1       | 1   | 512GB           |
| 8460H          | 40 / 80            | 2.2 / 3.8 GHz                  | 105 MB*             | 4800 MHz        | 4 / 16 GT/s       | 330W | 0   | 0      | 4       | 4   | 512GB           |
| 8460Y+         | 40/80              | 2.0 / 3.7 GHz                  | 105 MB*             | 4800 MHz        | 4 / 16 GT/s       | 300W | 1   | 1      | 1       | 1   | 128GB           |
| 8461V          | 48/96              | 2.2 / 3.7 GHz                  | 97.5 MB*            | 4800 MHz        | None‡             | 300W | 1   | 1      | 1       | 1   | 128GB           |
| 8462Y+         | 32/64              | 2.8 / 4.1 GHz                  | 60 MB               | 4800 MHz        | 3 / 16 GT/s       | 300W | 1   | 1      | 1       | 1   | 128GB           |
| 8468           | 48/96              | 2.1 / 3.8 GHz                  | 105 MB*             | 4800 MHz        | 4 / 16 GT/s       | 350W | 0   | 0      | 1       | 0   | 512GB           |
| 8468H          | 48/96              | 2.1 / 3.8 GHz                  | 105 MB*             | 4800 MHz        | 4 / 16 GT/s       | 330W | 4   | 4      | 4       | 4   | 512GB           |
| 8468V          | 48/96              | 2.4 / 3.8 GHz                  | 97.5 MB*            | 4800 MHz        | 3 / 16 GT/s       | 330W | 1   | 1      | 1       | 1   | 128GB           |
| 8470           | 52 / 104           | 2.0 / 3.8 GHz                  | 105 MB*             | 4800 MHz        | 4 / 16 GT/s       | 350W | 0   | 0      | 1       | 0   | 512GB           |
| 8470N          | 52 / 104           | 1.7 / 3.6 GHz                  | 97.5 MB             | 4800 MHz        | 4 / 16 GT/s       | 300W | 4   | 4      | 4       | 0   | 128GB           |

|       |         | Core speed |           | Max    | UPI 2.0 |     |     | Accele | rators |     | SGX     |
|-------|---------|------------|-----------|--------|---------|-----|-----|--------|--------|-----|---------|
| CPU   |         | (Base /    |           | memory | links & |     |     |        |        |     | Enclave |
| model | threads | TB max†)   | L3 cache* | speed  | speed   | TDP | QAT | DLB    | DSA    | IAA | Size    |

| 8470Q  | 52 / 104 | 2.1 / 3.8 GHz | 105 MB*  | 4800 MHz | 4 / 16 GT/s | 350W | 0 | 0 | 1 | 0 | 512GB |
|--------|----------|---------------|----------|----------|-------------|------|---|---|---|---|-------|
| 8471N  | 52 / 104 | 1.8 / 3.6 GHz | 97.5 MB  | 4800 MHz | None‡       | 300W | 4 | 4 | 4 | 0 | 128GB |
| 8480+  | 56 / 112 | 2.0 / 3.8 GHz | 105 MB   | 4800 MHz | 4 / 16 GT/s | 350W | 1 | 1 | 1 | 1 | 512GB |
| 8480CL | 56 / 112 | 2.0 / 3.8 GHz | 105 MB   | 4800 MHz | 4 / 16 GT/s | 350W | 1 | 1 | 1 | 1 | 512GB |
| 8490H  | 60 / 120 | 1.9 / 3.5 GHz | 112.5 MB | 4800 MHz | 4 / 16 GT/s | 350W | 4 | 4 | 4 | 4 | 512GB |

† The maximum single-core frequency at with the processor is capable of operating

\* L3 cache is 1.875 MB per core or larger. Processors with a larger L3 cache per core are marked with an \* \*\* Bronze 3408U processor does not support Hyper-Threading Technology

‡ SKUs with a U suffix as well as some other SKUs have no UPI links and are are single-socket only

#### Intel On Demand feature licensing

Intel On Demand is a licensing offering from Lenovo for certain 4th Gen and 5th Gen Intel Xeon Scalable processors that implements software-defined silicon (SDSi) features. The licenses allow customers to activate the embedded accelerators and to increase the SGX Enclave size in specific processor models as their workload and business needs change.

The available upgrades are the following:

- Up to 4x QuickAssist Technology (Intel QAT) accelerators
- Up to 4x Intel Dynamic Load Balancer (Intel DLB) accelerators
- Up to 4x Intel Data Streaming Accelerator (Intel DSA) accelerators
- Up to 4x Intel In-Memory Analytics Accelerator (Intel IAA) accelerators
- 512GB SGX Enclave, an encrypted memory space for use by Intel Software Guard Extensions (SGX)

See the Processor features section for a brief description of each accelerator and the SGX Enclave.

The following table lists the ordering information for the licenses. Accelerator licenses are bundled together based on the suitable workloads each would benefit with the additional accelerators.

Licenses can be activated in the factory (CTO orders) using feature codes, or as field upgrades using the option part numbers. With the field upgrades, they allow customers to only activate the accelerators or to increase the SGX Enclave size when their applications can best take advantage of them.

Intel On Demand is licensed on individual processors. For servers with two processors, customers will need a license for each processor and the licenses of the two processors must match. If customers add a second processor as a field upgrade, then you must ensure that the Intel On Demand licenses match the first processor.

Each license enables a certain quantity of embedded accelerators - the total number of accelerators available after activation is listed in the table. For example, Intel On Demand Communications & Storage Suite 4 (4L47A89451), once applied to the server, will result in a total of 4x QAT, 4x DLB and 4x DSA accelerators to be enabled the processor. The number of IAA accelerators is unchanged in this example.

| Part       | Feature |  | Accelerators and SGX Enclave enabled after the upgrade is applied (NC = No change) |     |     |     |             |  |  |  |  |
|------------|---------|--|--|-----|-----|-----|-------------|--|--|--|--|
| number     | code    | License bundle   | QAT  | DLB | DSA | IAA | SGX Enclave |  |  |  |  |
| 4L47A89451 | BX9C    | Intel On Demand Communications<br>& Storage Suite 4 (CSS4) | 4  | 4   | 4   | NC  | No change   |  |  |  |  |
| 4L47A89452 | BX9D    | Intel On Demand Analytics Suite 4 (AS4)                    | NC   | NC  | 4   | 4   | No change   |  |  |  |  |
| 4L47A89453 | BX9A    | Intel On Demand Communications<br>& Storage Suite 2 (CSS2) | 2  | 2   | NC  | NC  | No change   |  |  |  |  |
| 4L47A89454 | BX9B    | Intel On Demand Analytics Suite 1<br>(AS1)                 | NC   | NC  | NC  | 1   | No change   |  |  |  |  |
| 4L47A89455 | BX9E    | Intel On Demand SGX 512GB<br>Enclave                       | NC   | NC  | NC  | NC  | 512 GB      |  |  |  |  |

The following table lists the 5th Gen processors that support Intel on Demand. The table shows the default accelerators and default SGX Enclave size, and it shows (with green highlight) what the total new accelerators and SGX Enclave would be once the Intel On Demand features have been activated.

|              | Defa |     | elerat<br>Enclav |     | nd SGX       |                                     | Intel On                 | Demand u                  | pgrades        |         | a   | w acce<br>nd SG<br>plying | X Enc              | lave a | fter         |
|--------------|------|-----|------------------|-----|--------------|-------------------------------------|--------------------------|---------------------------|----------------|---------|-----|---------------------------|--------------------|--------|--------------|
|              |      |     |                  |     |              | BX9C                                | BX9D                     | BX9A                      | BX9B           | BX9E    | acc | Greei<br>elerato          | n = ado<br>ors/end |        |              |
| CPU<br>model | QAT  | DLB | DSA              | ΙΑΑ | SGX<br>Enclv | CSS4<br>(4xQAT,<br>4xDLB,<br>4xDSA) | AS4<br>(4xDSA,<br>4xIAA) | CSS2<br>(2xQAT,<br>2xDLB) | AS1<br>(1xIAA) | SGX512  | QAT | DLB                       | DSA                | ΙΑΑ    | SGX<br>Enclv |
| 3508U        | 0    | 0   | 1                | 0   | 64GB         | No                                  | No                       | No                        | No             | No      | N/A | N/A                       | N/A                | N/A    | N/A          |
| 4509Y        | 0    | 0   | 1                | 0   | 64GB         | No                                  | No                       | No                        | Support        | Support | 0   | 0                         | 1                  | 1      | 512GB        |
| 4510         | 0    | 0   | 1                | 0   | 64GB         | No                                  | No                       | No                        | Support        | Support | 0   | 0                         | 1                  | 1      | 512GB        |
| 4510T        | 0    | 0   | 1                | 0   | 64GB         | No                                  | No                       | No                        | Support        | Support | 0   | 0                         | 1                  | 1      | 512GB        |
| 4514Y        | 0    | 0   | 1                | 0   | 64GB         | No                                  | No                       | No                        | Support        | Support | 0   | 0                         | 1                  | 1      | 512GB        |
| 4516Y+       | 1    | 1   | 1                | 1   | 64GB         | No                                  | No                       | Support                   | No             | Support | 2   | 2                         | 1                  | 1      | 512GB        |
| 5512U        | 0    | 0   | 1                | 0   | 128GB        | No                                  | No                       | No                        | Support        | Support | 0   | 0                         | 1                  | 1      | 512GB        |
| 5515+        | 1    | 1   | 1                | 1   | 128GB        | No                                  | No                       | Support                   | No             | Support | 2   | 2                         | 1                  | 1      | 512GB        |
| 5520+        | 1    | 1   | 1                | 1   | 128GB        | No                                  | No                       | Support                   | No             | Support | 2   | 2                         | 1                  | 1      | 512GB        |
| 6526Y        | 0    | 0   | 1                | 0   | 128GB        | No                                  | No                       | No                        | Support        | Support | 0   | 0                         | 1                  | 1      | 512GB        |
| 6530         | 0    | 0   | 1                | 0   | 128GB        | No                                  | Support                  | No                        | No             | Support | 0   | 0                         | 4                  | 4      | 512GB        |
| 6534         | 0    | 0   | 1                | 0   | 128GB        | No                                  | No                       | No                        | Support        | Support | 0   | 0                         | 1                  | 1      | 512GB        |
| 6538N        | 2    | 2   | 1                | 0   | 128GB        | No                                  | No                       | No                        | Support        | Support | 2   | 2                         | 1                  | 1      | 512GB        |
| 6538Y+       | 1    | 1   | 1                | 1   | 128GB        | No                                  | No                       | Support                   | No             | Support | 2   | 2                         | 1                  | 1      | 512GB        |
| 6542Y        | 0    | 0   | 1                | 0   | 128GB        | No                                  | No                       | No                        | Support        | Support | 0   | 0                         | 1                  | 1      | 512GB        |
| 6544Y        | 0    | 0   | 1                | 0   | 128GB        | No                                  | No                       | No                        | Support        | Support | 0   | 0                         | 1                  | 1      | 512GB        |
| 6548N        | 2    | 2   | 1                | 0   | 128GB        | No                                  | No                       | No                        | Support        | Support | 2   | 2                         | 1                  | 1      | 512GB        |
| 6548Y+       | 1    | 1   | 1                | 1   | 128GB        | No                                  | No                       | Support                   | No             | Support | 2   | 2                         | 1                  | 1      | 512GB        |
| 6554S        | 4    | 4   | 4                | 0   | 128GB        | No                                  | Support                  | No                        | No             | Support | 4   | 4                         | 4                  | 4      | 512GB        |
| 6558Q        | 0    | 0   | 1                | 0   | 128GB        | No                                  | No                       | No                        | Support        | Support | 0   | 0                         | 1                  | 1      | 512GB        |
| 8558         | 0    | 0   | 1                | 0   | 512GB        | No                                  | Support                  | No                        | No             | No      | 0   | 0                         | 4                  | 4      | 512GB        |
| 8558P        | 1    | 1   | 1                | 1   | 512GB        | No                                  | Support                  | No                        | No             | No      | 1   | 1                         | 4                  | 4      | 512GB        |
| 8558U        | 0    | 0   | 1                | 0   | 512GB        | No                                  | Support                  | No                        | No             | No      | 0   | 0                         | 4                  | 4      | 512GB        |
| 8562Y+       | 1    | 1   | 1                | 1   | 512GB        | No                                  | No                       | Support                   | No             | No      | 2   | 2                         | 1                  | 1      | 512GB        |
| 8568Y+       | 1    | 1   | 1                | 1   | 512GB        | Support                             | Support                  | No                        | No             | No      | 4   | 4                         | 4                  | 4      | 512GB        |
| 8570         | 0    | 0   | 1                | 0   | 512GB        |                                     | Support                  | No                        | No             | No      | 0   | 0                         | 4                  | 4      | 512GB        |
| 8571N        | 4    | 4   | 4                | 4   | 512GB        | No                                  | No                       | No                        | No             | No      | 4   | 4                         | 4                  | 0      | 512GB        |
| 8580         | 0    | 0   | 1                | 0   | 512GB        | No                                  | Support                  | No                        | No             | No      | 0   | 0                         | 4                  | 4      | 512GB        |
| 8581V        | 1    | 1   | 1                | 1   | 512GB        | No                                  | Support                  | No                        | No             | No      | 1   | 1                         | 4                  | 4      | 512GB        |
| 8592+        | 1    | 1   | 1                | 1   | 512GB        | Support                             | Support                  | No                        | No             | No      | 4   | 4                         | 4                  | 4      | 512GB        |
| 8592V        | 1    | 1   | 1                | 1   | 512GB        | No                                  | Support                  | No                        | No             | No      | 1   | 1                         | 4                  | 4      | 512GB        |

Table 16. Intel On Demand support by processor - 5th Gen processors

The following table lists the 4th Gen processors that support Intel on Demand. The table shows the default accelerators and default SGX Enclave size, and it shows (with green highlight) what the total new accelerators and SGX Enclave would be once the Intel On Demand features have been activated.

|                | Default accelerators and SGX<br>Enclave |     |        | Intel On Demand upgrades |  |  |                          | New accelerator quantities<br>and SGX Enclave after<br>applying Intel On Demand |                |          |     |     |         |        |              |
|----------------|---|-----|--------|--------------------------|--|--|--------------------------|---|----------------|----------|-----|-----|---------|--------|--------------|
|                |   |     |        | e                        |  | BX9C   | BX9D                     | BX9A  | BX9B           | BX9E     |     |     | ı = ado | dition | al           |
| CPU<br>model G | QAT                                     | DLB | DSA    | ΙΑΑ                      | SGX<br>Enclv   | CSS4<br>(4xQAT,<br>4xDLB,<br>4xDSA)              | AS4<br>(4xDSA,<br>4xIAA) | CSS2<br>(2xQAT,<br>2xDLB)   | AS1<br>(1xIAA) | SGX512   | QAT | DLB | DSA     | ΙΑΑ    | SGX<br>Enclv |
| 3408U 0        | 0                                       | 0   | 1      | 0                        | 64GB   | Processor 3408U does not support Intel on Demand |                          |   |                |          |     |     |         |        |              |
| 4410T 0        | 0                                       | 0   | 1      | 0                        | 64GB   | No   | No                       | No  | Support        | Support  | 0   | 0   | 1       | 1      | 512GB        |
| 4410Y 0        | 0                                       | 0   | 1      | 0                        | 64GB   | No   | No                       | No  | Support        | Support  | 0   | 0   | 1       | 1      | 512GB        |
| 4416+ 1        | 1                                       | 1   | 1      | 1                        | 64GB   | No   | No                       | Support   | No             | Support  | 2   | 2   | 1       | 1      | 512GB        |
| 5411N 2        | 2                                       | 2   | 1      | 0                        | 128GB  | No   | No                       | No  | Support        | Support  | 2   | 2   | 1       | 1      | 512GB        |
| 5412U 0        | 0                                       | 0   | 1      | 0                        | 128GB  | No   | No                       | No  | Support        | Support  | 0   | 0   | 1       | 1      | 512GB        |
| 5415+ 1        | 1                                       | 1   | 1      | 1                        | 128GB  | No   | No                       | Support   | No             | Support  | 2   | 2   | 1       | 1      | 512GB        |
| 5416S 2        | 2                                       | 2   | 1      | 0                        | 128GB  | No   | No                       | No  | Support        | Support  | 2   | 2   | 1       | 1      | 512GB        |
| 5418N 2        | 2                                       | 2   | 1      | 0                        | 128GB  | No   | No                       | No  | Support        | Support  | 2   | 2   | 1       | 1      | 512GB        |
| 5418Y 0        | 0                                       | 0   | 1      | 0                        | 128GB  | No   | No                       | No  | Support        | Support  | 0   | 0   | 1       | 1      | 512GB        |
| 5420+ 1        | 1                                       | 1   | 1      | 1                        | 128GB  | No   | No                       | Support   | No             | Support  | 2   | 2   | 1       | 1      | 512GB        |
| 5423N 0        | 0                                       | 0   | 1      | 0                        | 128GB  | No   | No                       | No  | No             | Support  | 0   | 0   | 1       | 0      | 512GB        |
| 5433N 0        | 0                                       | 0   | 1      | 0                        | 128GB  | No   | No                       | No  | No             | Support  | 0   | 0   | 1       | 0      | 512GB        |
| 6403N 0        | 0                                       | 0   | 1      | 0                        | 128GB  | No   | No                       | No  | No             | Support  | 0   | 0   | 1       | 0      | 512GB        |
| 6414U 0        | 0                                       | 0   | 1      | 0                        | 128GB  | No   | Support                  | No  | No             | Support  | 0   | 0   | 4       | 4      | 512GB        |
| 6416H 0        | 0                                       | 0   | 1      | 1                        | 512GB  | Processo   | r 6416H do               | bes not sup   | oport Intel    | on Deman | nd  |     |         |        |              |
| 6418H 0        | 0                                       | 0   | 1      | 1                        | 512GB Processor 6418H does not support Intel on Demand |  |                          |   |                |          |     |     |         |        |              |
| 6421N 0        | 0                                       | 0   | 1      | 0                        | 128GB  | No   | No                       | No  | Support        | Support  | 0   | 0   | 1       | 1      | 512GB        |
| 6423N 0        | 0                                       | 0   | 1      | 0                        | 128GB  | No   | No                       | No  | No             | Support  | 0   | 0   | 1       | 0      | 512GB        |
| 6426Y 0        | 0                                       | 0   | 1      | 0                        | 128GB  | No   | No                       | No  | Support        | Support  | 0   | 0   | 1       | 1      | 512GB        |
| 6428N 2        | 2                                       | 2   | 1      | 0                        | 128GB  | No   | No                       | No  | Support        | Support  | 2   | 2   | 1       | 1      | 512GB        |
| 6430 0         | 0                                       | 0   | 1      | 0                        | 128GB  | No   | Support                  | No  | No             | Support  | 0   | 0   | 4       | 4      | 512GB        |
| 6433N 0        | 0                                       | 0   | 1      | 0                        | 128GB  | No   | No                       | No  | No             | Support  | 0   | 0   | 1       | 0      | 512GB        |
| 6434 0         | 0                                       | 0   | 1      | 0                        | 128GB  | No   | No                       | No  | Support        | Support  | 0   | 0   | 1       | 1      | 512GB        |
| 6434H 0        | 0                                       | 0   | 1      | 1                        | 512GB  | Processo   | r 6434H do               | pes not sup   | oport Intel    | on Deman | nd  |     |         |        |              |
| 6438M 0        | 0                                       | 0   | 1      | 1                        | 128GB  | No   | No                       | No  | No             | Support  | 0   | 0   | 1       | 1      | 512GB        |
| 6438N 2        | 2                                       | 2   | 1      | 0                        | 128GB  | No   | No                       | No  | Support        | Support  | 2   | 2   | 1       | 1      | 512GB        |
| 6438Y+ 1       | 1                                       | 1   | 1      | 1                        | 128GB  | No   | No                       | Support   | No             | Support  | 2   | 2   | 1       | 1      | 512GB        |
| 6442Y 0        | 0                                       | 0   | 1      | 0                        | 128GB  | No   | No                       | No  | Support        | Support  | 0   | 0   | 1       | 1      | 512GB        |
| 6443N 0        | 0                                       | 0   | 1      | 0                        | 128GB  | No   | No                       | No  | No             | Support  | 0   | 0   | 1       | 0      | 512GB        |
| 6444Y 0        | 0                                       | 0   | 1      | 0                        | 128GB  | No   | No                       | No  | Support        |          | 0   | 0   | 1       | 1      | 512GB        |
| 6448H 2        |   | 2   | 1      | 1                        | 512GB  |  |                          | bes not sup   |                |          |     |     |         |        |              |
| 6448Y 0        |   | 0   | 1      | 0                        | 128GB  | No   | No                       | No  | Support        | Support  | 0   | 0   | 1       | 1      | 512GB        |
| 6454S 4        | -                                       | 4   | 4      | 0                        | 128GB  | No   | No                       | No  | No             | Support  | 4   | 4   | 4       | 0      | 512GB        |
| 6458Q 0        |   | 0   | 1      | 0                        | 128GB  | No   | No                       | No  | Support        | · · ·    | 0   | 0   | 1       | 1      | 512GB        |
| 8444H 0        | -                                       | 0   | 4      | 4                        | 512GB  |  |                          | pes not sup   |                |          | -   | Ť   | •       |        | J.105        |
| 8450H 0        |   | 0   | 4      | 4                        | 512GB  |  |                          | pes not sup   |                |          |     |     |         |        |              |
| 8452Y 0        | -                                       | 0   | -<br>1 | +<br>0                   | 128GB  | No   | Support                  | No  | No             | Support  | 0   | 0   | 4       | 4      | 512GB        |
| 8454H 4        |   | 4   | 4      | 4                        | 512GB  |  |                          | pes not sup   |                |          |     | v   |         |        | 01200        |

Table 17. Intel On Demand support by processor - 4th Gen processors

|              | Defa |     | elerat<br>Enclav |     | nd SGX       | Intel On Demand upgrades                         |                          |                           |                | New accelerator quantities<br>and SGX Enclave after<br>applying Intel On Demand |     |     |                    |     |              |
|--------------|------|-----|------------------|-----|--------------|--|--------------------------|---------------------------|----------------|---|-----|-----|--------------------|-----|--------------|
|              |      |     |                  |     |              | BX9C   | BX9D                     | BX9A                      | BX9B           | BX9E  | acc |     | n = ado<br>ors/end |     | al<br>added  |
| CPU<br>model | QAT  | DLB | DSA              | ΙΑΑ | SGX<br>Enclv | CSS4<br>(4xQAT,<br>4xDLB,<br>4xDSA)              | AS4<br>(4xDSA,<br>4xIAA) | CSS2<br>(2xQAT,<br>2xDLB) | AS1<br>(1xIAA) | SGX512  | QAT | DLB | DSA                | ΙΑΑ | SGX<br>Enclv |
| 8458P        | 1    | 1   | 1                | 1   | 512GB        | No   | Support                  | No                        | No             | No  | 1   | 1   | 4                  | 4   | 512GB        |
| 8460H        | 0    | 0   | 4                | 4   | 512GB        | Processor 8460H does not support Intel on Demand |                          |                           |                |   |     |     |                    |     |              |
| 8460Y+       | 1    | 1   | 1                | 1   | 128GB        | Support  | Support                  | No                        | No             | Support   | 4   | 4   | 4                  | 4   | 512GB        |
| 8461V        | 1    | 1   | 1                | 1   | 128GB        | No   | Support                  | No                        | No             | Support   | 1   | 1   | 4                  | 4   | 512GB        |
| 8462Y+       | 1    | 1   | 1                | 1   | 128GB        | No   | No                       | Support                   | No             | Support   | 2   | 2   | 1                  | 1   | 512GB        |
| 8468         | 0    | 0   | 1                | 0   | 512GB        | No   | Support                  | No                        | No             | No  | 0   | 0   | 4                  | 4   | 512GB        |
| 8468H        | 4    | 4   | 4                | 4   | 512GB        | Processor 8468H does not support Intel on Demand |                          |                           |                |   |     |     |                    |     |              |
| 8468V        | 1    | 1   | 1                | 1   | 128GB        | No   | Support                  | No                        | No             | Support   | 1   | 1   | 4                  | 4   | 512GB        |
| 8470         | 0    | 0   | 1                | 0   | 512GB        | No   | Support                  | No                        | No             | No  | 0   | 0   | 4                  | 4   | 512GB        |
| 8470N        | 4    | 4   | 4                | 0   | 128GB        | No   | No                       | No                        | No             | Support   | 4   | 4   | 4                  | 0   | 512GB        |
| 8470Q        | 0    | 0   | 1                | 0   | 512GB        | No   | Support                  | No                        | No             | No  | 0   | 0   | 4                  | 4   | 512GB        |
| 8471N        | 4    | 4   | 4                | 0   | 128GB        | No   | No                       | No                        | No             | Support   | 4   | 4   | 4                  | 0   | 512GB        |
| 8480+        | 1    | 1   | 1                | 1   | 512GB        | Support  | Support                  | No                        | No             | No  | 4   | 4   | 4                  | 4   | 512GB        |
| 8480CL       | 1    | 1   | 1                | 1   | 512GB        | No   | Support                  | No                        | No             | No  | 1   | 1   | 4                  | 4   | 512GB        |
| 8490H        | 4    | 4   | 4                | 4   | 512GB        | Processor 8490H does not support Intel on Demand |                          |                           |                |   |     |     |                    |     |              |

Configuration rules:

- Not all processors support Intel On Demand upgrades see the table for those that do not support Intel On Demand
- Upgrades can be performed in the factory (feature codes) or in the field (part numbers) but not both, and only one time
- Upgrades cannot be removed once activated
- SGX Enclave upgrades are independent of the accelerator upgrades; install either or both as desired
- For processors that support more than one upgrade, all upgrades must be performed at the same time
- Only one of each type of upgrade can be applied to a processor (eg 2x BX9A is not supported; 4x BX9B is not supported)
- The following processors support two accelerator upgrades, Intel On Demand Analytics Suite 4 (4L47A89452) and Intel On Demand Communications & Storage Suite 4 (4L47A89451); the table(s) above shows the accelerators based on both upgrades being applied.
  - Intel Xeon Platinum 8460Y+
  - Intel Xeon Platinum 8480+
  - Intel Xeon Platinum 8568Y+
  - Intel Xeon Platinum 8592+
- The number of accelerators listed for each upgrade is the number of accelerators that will be active one the upgrade is complete (ie the total number, not the number to be added)
- If a server has two processors, then two feature codes must be selected, one for each processor. The upgrades on the two processors must be identical.
- If a one-processor server with Intel On Demand features activated on it has a 2nd processor added as a field upgrade, the 2nd processor must also have the same features activated by purchasing the appropriate part numbers.

## **One-processor configurations**

The SR630 V3 can be used with only one processor installed. Most core functions of the server (including the XClarity Controller) are connected to processor 1 as shown in the System architecture section.

With only one processor, the server has the following capabilities:

- 16 memory DIMMs for a 2TB maximum
- Two PCIe slots, Slot 1 and Slot 2 are available; Slot 3 is not available
- OCP 3.0 slot
- Up to 4x NVMe front drives using onboard connections
- 7mm drives
- M.2 drives
- Internal RAID adapter or HBA (CFF form factor)

#### Thermal requirements by processor

For processors with a TDP of more than 300W, the server can be configured in one of the following ways:

- Configure the open-loop liquid processor cooling, as described in the Lenovo Neptune Processor DWC Module section below, or
- Configure the closed-loop liquid processor cooling, as described in the Lenovo Neptune Liquid to Air Module section below, or
- Limit the drive backplanes used to only one of the 4-bay front drive backplanes (features BCGB or BPC9 as described in the Front drive bays section)

For additional thermal requirements for processors, see the Thermal Rules section in the Lenovo Docs site for the SR630 V3:

https://pubs.lenovo.com/sr630-v3/thermal\_rules

The SR630 V3 supports four different processor cooling solutions, depending on the configuration, as listed in the following table.

| Feature code | Description   | Purpose   |
|--------------|---|---|
| BPFK         | Standard Heatsink   | Standard 1U heatsink. Automatically selected based on the server configuration.                                       |
| BP50         | ThinkSystem SR630 V3 Performance<br>Heatsink (Neptune Thermal Transfer<br>Module) | Performance 1U heatsink with two satellite heatsinks.<br>Automatically selected based on the server<br>configuration. |
| BRU2         | ThinkSystem SR630 V3 Neptune Liquid to Air Module                                 | Enables closed-loop liquid cooling of the processors.<br>See the Lenovo Neptune Liquid to Air Module section.         |
| BXBC         | ThinkSystem V3 1U/2U Neptune<br>Processor Direct Water Cooling Module             | Enables open-loop liquid cooling of the processors. See the Lenovo Neptune Processor DWC Module section.              |

#### Table 18. Processor cooling options

The selection of the heatsink will be automatically derived by the configurator and depends on the processor and other components selected. Use the tables in the Lenovo Docs site to determine the requirements for each heatsink:

https://pubs.lenovo.com/sr630-v3/thermal\_rules

### Lenovo Neptune Liquid to Air Module - Closed-loop liquid cooling

The Lenovo Neptune Liquid to Air (L2A) Module is a closed-loop liquid-cooled processor heatsink, and is primarily used for processors with a TDP of more than 300W. Without the closed-loop heatsink, the use of processors > 300W TDP requires that only 4x front 2.5-inch drive bays be configured. The use of the closed-loop heatsink allows for 10x SAS/SATA or NVMe drives bays.

**Ambient temperature**: The use of the closed-loop liquid-cooled heatsinks requires that the ambient temperature be no more than 25°C.

The following figure shows the placement of the components in the closed-loop liquid-cooled solution. Cold plates are mounted on top of each processor and these are connected via aluminum tubes to a radiator that is placed in front of the system fans. The tubes contain a mixture of water and ethylene glycol (EGW). The liquid is actively pumped through the pipes in a closed loop to remove the heat from the processors.

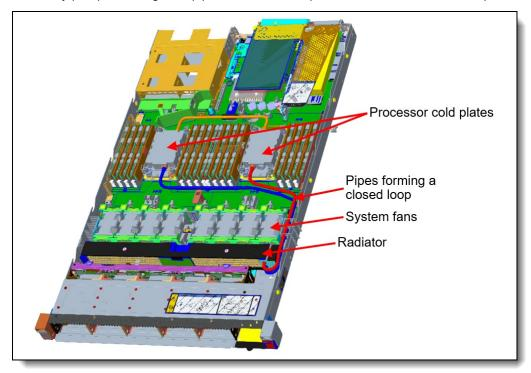


Figure 7. SR630 V3 with Neptune Liquid to Air Module

The Neptune Liquid to Air Module is only available in CTO orders, not as a field upgrade. Ordering information is listed in the following table.

Table 19. Ordering information

| Part number | Feature code | Description                                       |
|-------------|--------------|---|
| CTO only    | BRU2*        | ThinkSystem SR630 V3 Neptune Liquid to Air Module |

\* In DCSC, this feature code is listed in the Processor tab

To enable closed-loop liquid-cooled heatsink in the DCSC configurator:

- 1. Select Base as ThinkSystem V3 1U 10x2.5" Chassis (feature BLK4)
- 2. Select Datacenter Environment of 25 Degrees Celsius (feature BL0H)
- 3. Select ThinkSystem SR630 V3 Neptune Liquid to Air Module (feature BRU2)
- 4. Select a processor with TDP > 300W

The closed-loop liquid-cooled heatsink has the following requirements:

• Either one or two CPUs are supported

- One of the following 2.5-inch front drive bay configurations:
  - 10x 2.5" SAS/SATA
  - 10x 2.5" NVMe
  - 6x SAS/SATA + 2x AnyBay + 2x NVMe
  - 6x SAS/SATA + 4x AnyBay
  - 8x 2.5" SAS/SATA
  - 8x 2.5" U.2 drives with one processor
- 3.5-inch and EDSFF front drive bays are not supported
- If a RAID 940 or 9350 adapter is configured:
  - RAID supercap must be installed in slot 3
  - 7mm drives are not supported
- The following components are not supported:
  - 256GB 3DS RDIMMs
  - Rear 2.5-inch drives
  - GPUs
  - M.2 drives
  - Any internal RAID/HBAs (CFF form factor)
- 25°C ambient temperature

For more information, see the Thermal Rules page for the Liquid to Air Module: https://pubs.lenovo.com/sr630-v3/thermal\_rules#thermal\_rules\_thermal\_rules\_for\_servers\_with\_lacm

## Lenovo Neptune Processor DWC Module - Open-loop liquid cooling

The SR630 V3 also supports advanced direct-water cooling (DWC) capability with the Lenovo Neptune Processor DWC Module. This module implements a liquid cooling solution where heat from the processors is removed from the rack and the data center using an open loop and coolant distrubution units. The liquid used in the loop is a mixture of water and ethylene glycol (EGW).

With the Neptune Processor DWC Module, all heat generated by the processors is removed from the server using water. This means that the server fans and data center air conditioning units only need to remove the heat generated by the other components. This results in lower air conditioning costs and it enables the use of slower fans which results in lower overall power consumption.

Typical power saving of 26% (up to 17.2KW per rack) are possible, based on 35x SR630 V3 servers in a rack (DC level PUE weighted) at 30°C ambient temperature. Power savings are configuration dependent.

The following figure shows the Lenovo Neptune Processor DWC Module.

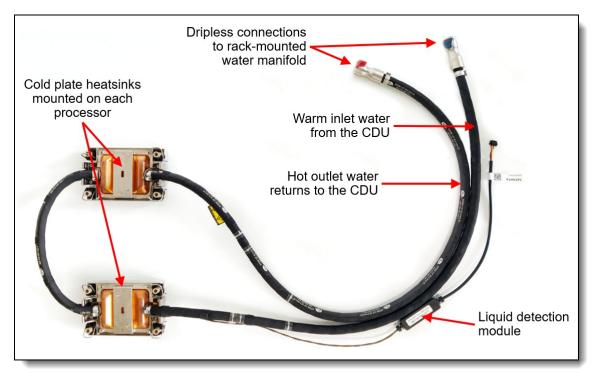


Figure 8. Lenovo Neptune Processor DWC Module

The Neptune Processor DWC Module also includes a leak detection module which can detect a leakage of more than 0.5ml (about 10 drops) along the length of the tube and then issue an event to the XClarity Controller. XCC will then post an error to the System Event Log and enable further actions. Once the liquid evaporates, a further event is issue to XCC.

The Neptune Processor DWC Module is only available in CTO orders, not as a field upgrade. Ordering information is listed in the following table.

| Table 20. Ordering information | ۱ |
|--------------------------------|---|
|--------------------------------|---|

| Part number | Feature code | Description  |
|-------------|--------------|--|
| CTO only    | BXBC*        | ThinkSystem V3 1U/2U Neptune Processor Direct Water Cooling Module |

\* In DCSC, this feature code is listed in the Processor tab

Configuration notes:

- The Neptune Processor DWC Module requires water infrastructure be available in the rack cabinet and data center, as described in the Water infrastructure section.
- All processor SKUs are supported, including 350W processors
- Either one or two CPUs are supported
- All front drive bay configurations are supported
- Slot 2 is not available for adapters the water loop is routed through the space otherwise occupied by slot 2
- Only the following slot configurations are supported:
  - 2x Low profile x16 slots, in slot 1 and slot 3
  - 1x Low profile x16 slot in slot 1, and 2x 7mm drives in slot 3
- Rear 2.5-inch drive bays are not supported
- RAID flash power module (supercap) support is limited only to positions 1 (2.5-inch drives only) or position 3 (slot 3), as described in the RAID flash power module (supercap) support section. Location 2 on the air baffle is not supported.

- M.2 adapters are supported based on the configurations in the Storage configurations section
- Standard fans can be configured in most configurations
- The use of a cable management arm (CMA) is not supported

For more information, see the Thermal Rules page for the direct water cooling module: https://pubs.lenovo.com/sr630-v3/thermal\_rules#server-models-with-direct-water-cooling-module

The following figure shows the Lenovo Neptune Processor DWC Module installed in the SR630 V3.




Figure 9. Lenovo Neptune Processor DWC Module installed in the SR630 V3

## **UEFI** operating modes

The SR630 V3 offers preset operating modes that affect energy consumption and performance. These modes are a collection of predefined low-level UEFI settings that simplify the task of tuning the server to suit your business and workload requirements.

The following table lists the feature codes that allow you to specify the mode you wish to preset in the factory for CTO orders.

| Feature code | Description  |  |  |  |
|--------------|--|--|--|--|
| BFYB         | BFYB Operating mode selection for: "Maximum Performance Mode"          |  |  |  |
| BFYC         | Operating mode selection for: "Minimal Power Mode"                     |  |  |  |
| BFYD         | Operating mode selection for: "Efficiency Favoring Power Savings Mode" |  |  |  |
| BFYE         | Operating mode selection for: "Efficiency - Favoring Performance Mode" |  |  |  |

| Table 21. | UEFL | onerating | mode | nresets | in DCSC |
|-----------|------|-----------|------|---------|---------|
|           |      | operating | mouc | presets | 11 0000 |

The preset modes for the SR630 V3 are as follows:

- Maximum Performance Mode (feature BFYB): Achieves maximum performance but with higher power consumption and lower energy efficiency.
- Minimal Power Mode (feature BFYC): Minimize the absolute power consumption of the system.
- Efficiency Favoring Power Savings Mode (feature BFYD): Maximize the performance/watt efficiency with a bias towards power savings. This is the favored mode for SPECpower benchmark testing, for example.
- Efficiency Favoring Performance Mode (feature BFYE): Maximize the performance/watt efficiency with a bias towards performance. This is the favored mode for Energy Star certification, for example.

For details about these preset modes, and all other performance and power efficiency UEFI settings offered in the SR630 V3, see the paper "Tuning UEFI Settings for Performance and Energy Efficiency on Intel Xeon Scalable Processor-Based ThinkSystem Servers", available from https://lenovopress.lenovo.com/lp1477.

# **Memory options**

The SR630 V3 uses Lenovo TruDDR5 memory operating at up to 5600 MHz. The server supports up to 32 DIMMs with 2 processors. The processors have 8 memory channels and support 2 DIMMs per channel (DPC). The server supports up to 8TB of memory using 32x 256GB 3DS RDIMMs and two processors.

With 5th Gen Intel Xeon processors, DIMMs operate at the following speeds, up to the memory bus speed of the processor selected. See the Processor features section for specifics.

- 1 DIMM per channel (DPC) using RDIMMs: Up to 5600 MHz
- 1 DPC using 3DS RDIMMs: Up to 5200 MHz
- 2 DPC using RDIMMs or 3DS RDIMMs: Up to 4400 MHz
- 2 DPC using Performance+ RDIMMs: Up to 4800 MHz

With 4th Gen Intel Xeon processors, DIMMs operate at the following speeds, up to the memory bus speed of the processor selected:

- 1 DPC: Up to 4800 MHz
- 2 DPC: Up to 4400 MHz

Lenovo TruDDR5 memory uses the highest quality components that are sourced from Tier 1 DRAM suppliers and only memory that meets the strict requirements of Lenovo is selected. It is compatibility tested and tuned to maximize performance and reliability. From a service and support standpoint, Lenovo TruDDR5 memory automatically assumes the system warranty, and Lenovo provides service and support worldwide.

The following table lists the 5600 MHz memory options that are currently supported by the SR630 V3. These DIMMs are only supported with 5th Gen Intel Xeon processors, except the four specific 5th Gen processors listed in the memory rules below.

| Part number    | Feature code   | Description   | DRAM<br>technology |
|----------------|--|---|--------------------|
| Performance+ - | - 5600 MHz   |   | •                  |
| 4X77A90991     | BZ4U   | ThinkSystem 32GB TruDDR5 Performance+ 5600MHz (2Rx8)<br>RDIMM   | 16Gb               |
| 4X77A90992     | BZ4V   | ThinkSystem 64GB TruDDR5 Performance+ 5600MHz (2Rx4) 10x4 RDIMM | 16Gb               |
| 10x4 RDIMMs -  | - 5600 MHz   |   | •                  |
| 4X77A88049     | BWHW   | ThinkSystem 32GB TruDDR5 5600MHz (1Rx4) 10x4 RDIMM              | 16Gb               |
| 4X77A88052     | BWHS   | ThinkSystem 64GB TruDDR5 5600MHz (2Rx4) 10x4 RDIMM              | 16Gb               |
| 4X77A88639     | BX8Y   | ThinkSystem 48GB TruDDR5 5600MHz (1Rx4) 10x4 RDIMM              | 24Gb               |
| 4X77A88058     | BWHV   | ThinkSystem 96GB TruDDR5 5600MHz (2Rx4) RDIMM                   | 24Gb               |
| x8 RDIMMs - 5  | 600 MHz  |   |                    |
| 4X77A88087     | BWJE   | ThinkSystem 16GB TruDDR5 5600MHz (1Rx8) RDIMM                   | 16Gb               |
| 4X77A88051     | BWJC   | C ThinkSystem 32GB TruDDR5 5600MHz (2Rx8) RDIMM                 |                    |
| 4X77A88056     | BWSL   | ThinkSystem 24GB TruDDR5 5600MHz (1Rx8) RDIMM                   | 24Gb               |
| 4X77A88057     | 7A88057 BWJD ThinkSystem 48GB TruDDR5 5600MHz (2Rx8) RDIMM |   |                    |
| 3DS RDIMMs -   | 5600 MHz   |   |                    |
| 4X77A88054     | BWHU   | ThinkSystem 128GB TruDDR5 5600MHz (4Rx4) 3DS RDIMM              | 16Gb               |

Table 22. 5600 MHz memory options

The following table lists the 4800 MHz memory options that are currently supported by the SR630 V3. These DIMMs are only supported with 4th Gen Intel Xeon processors plus four specific 5th Gen processors as listed in the memory rules below.

| Part number  | Feature code  | Description  | DRAM<br>technology |  |  |
|--|---|--|--------------------|--|--|
| 9x4 RDIMMs - 4800 MHz  |   |  |                    |  |  |
| 4X77A77483   | BNW5  | ThinkSystem 32GB TruDDR5 4800MHz (1Rx4) 9x4 RDIMM        | 16Gb               |  |  |
| 4X77A77033   | BKTN  | ThinkSystem 64GB TruDDR5 4800MHz (2Rx4) 9x4 RDIMM        | 16Gb               |  |  |
| 10x4 RDIMMs -  | 4800 MHz  | •  |                    |  |  |
| 4X77A77030   | BNF6  | ThinkSystem 32GB TruDDR5 4800MHz (1Rx4) 10x4 RDIMM       | 16Gb               |  |  |
| 4X77A77032   | BNF9  | ThinkSystem 64GB TruDDR5 4800MHz (2Rx4) 10x4 RDIMM       | 16Gb               |  |  |
| x8 RDIMMs - 48   | 300 MHz   | •  | •                  |  |  |
| 4X77A77029   | 4X77A77029 BKTL ThinkSystem 16GB TruDDR5 4800MHz (1Rx8) RDIMM       |  | 16Gb               |  |  |
| 4X77A77031   | X77A77031 BKTM ThinkSystem 32GB TruDDR5 4800MHz (2Rx8) RDIMM        |  | 16Gb               |  |  |
| 3DS RDIMMs -   | 4800 MHz  |  |                    |  |  |
| 4X77A77034 BNFC  |   | ThinkSystem 128GB TruDDR5 4800MHz (4Rx4) 3DS<br>RDIMM v2 | 16Gb               |  |  |
| CTO only   | CTO only BY8F ThinkSystem 128GB TruDDR5 4800MHz (4Rx4) 3DS RDIMM v1 |  | 16Gb               |  |  |
| CTO only   | BZPM  | ThinkSystem 256GB TruDDR5 4800MHz (8Rx4) 3DS<br>RDIMM v1 | 16Gb               |  |  |
| IX77A77035         BNF8         ThinkSystem 256GB TruDDR5 4800MHz (8Rx4) 3DS           RDIMM v2         RDIMM v2 |   | 16Gb   |                    |  |  |

Table 23. 4800 MHz memory options

9x4 RDIMMs (also known as EC4 RDIMMs) are a new lower-cost DDR5 memory option supported in ThinkSystem V3 servers. 9x4 DIMMs offer the same performance as standard RDIMMs (known as 10x4 or EC8 modules), however they support lower fault-tolerance characteristics. Standard RDIMMs and 3DS RDIMMs support two 40-bit subchannels (that is, a total of 80 bits), whereas 9x4 RDIMMs support two 36-bit subchannels (a total of 72 bits). The extra bits in the subchannels allow standard RDIMMs and 3DS RDIMMs to support Single Device Data Correction (SDDC), however 9x4 RDIMMs do not support SDDC. Note, however, that all DDR5 DIMMs, including 9x4 RDIMMs, support Bounded Fault correction, which enables the server to correct most common types of DRAM failures.

For more information on DDR5 memory, see the Lenovo Press paper, *Introduction to DDR5 Memory*, available from https://lenovopress.com/lp1618.

The following rules apply when selecting the memory configuration:

- 4800 MHz memory is only supported with 4th Gen Intel Xeon Scalable processors. 5600 MHz memory is only supported with 5th Gen Intel Xeon Scalable processors, with only four exceptions
- The exceptions to the above rule are the following 5th Gen processors, which only support 4800 MHz memory DIMMs:
  - Intel Xeon Bronze 3508U 8C 125W 2.1GHz Processor
  - Intel Xeon Silver 4509Y 8C 125W 2.6GHz Processor
  - Intel Xeon Silver 4510 12C 150W 2.4GHz Processor
  - Intel Xeon Silver 4510T 12C 115W 2.0GHz Processor
- The SR630 V3 only supports quantities of 1, 2, 4, 6, 8, 12, or 16 DIMMs per processor; other quantities not supported
- The server supports three types of DIMMs: 9x4 RDIMMs, RDIMMs, and 3DS RDIMMs; UDIMMs and LRDIMMs are not supported
- Mixing of DIMM types is not supported (9x4 DIMMs with 10x4 RDIMMs, 9x4 DIMMs with 3DS RDIMMs, 10x4 RDIMMs with 3DS RDIMMs)

- Mixing of DRAM technology (16Gb and 24Gb) is not supported. See the column in the above table.
- Mixing x4 and x8 DIMMs is not supported
- Mixing of DIMM rank counts is supported. Follow the required installation order installing the DIMMs with the higher rank counts first.
- Mixing of DIMM capacities is supported, however only two different capacities are supported across all channels of the processor. Follow the required installation order installing the larger DIMMs first.
- Memory mirroring is not supported with 9x4 DIMMs
- The mixing of 128GB 3DS RDIMMs and 256GB 3DS RDIMMs is not supported
- Mixing of 256GB 3DS RDIMMs (features BZPM and BNF8) is supported
- Mixing of 128GB 3DS RDIMMs (features BNFC and BY8F) is supported
- The use of the 128GB 3D RDIMM feature BY8F has the following requirements for thermal reasons:
  - Performance fans are required
  - Rear 2.5-inch drives are not supported
  - GPUs are not supported
  - Additional ambient temperature requirements see <a href="https://pubs.lenovo.com/sr630-v3/thermal\_rules">https://pubs.lenovo.com/sr630-v3/thermal\_rules</a> for information

For best performance, consider the following:

- Ensure the memory installed is at least the same speed as the memory bus of the selected processor.
- Populate all 8 memory channels.

The following memory protection technologies are supported:

- ECC detection/correction
- Bounded Fault detection/correction
- SDDC (for x4-based memory DIMMs; look for "x4" in the DIMM description)
- ADDDC (for 10x4-based memory DIMMs, not supported with 9x4 DIMMs)
- Memory mirroring

See the Lenovo Press article "RAS Features of the Lenovo ThinkSystem Intel Servers" for more information about memory RAS features: https://lenovopress.lenovo.com/lp1711-ras-features-of-the-lenovo-thinksystem-intel-servers

If memory channel mirroring is used, then DIMMs must be installed in pairs (minimum of one pair per processor), and both DIMMs in the pair must be identical in type and size. 50% of the installed capacity is available to the operating system. Memory rank sparing is not supported.

# Internal storage

The SR630 V3 supports 4x 3.5-inch or 12x 2.5-inch or 16x EDSFF drive bays, depending on the selected chassis and backplane configuration. The server also supports configurations without any drive bays if desired.

The server supports front and rear drive bays, are as follows:

- Front:
  - 4x 3.5-inch hot-swap bays, or
  - Up to 10x 2.5-inch hot-swap bays, or
  - 16x EDSFF hot-swap bays
- Rear:
  - 2x 2.5-inch hot-swap bays, or
  - 2x 7mm hot-swap drives bays

All drives are hot-swap and are accessible from the front or from the rear.

The server also supports one or two M.2 drives, installed in an M.2 adapter internal to the server.

In this section:

- NVMe drive support
- Front drive bays
- Rear 2.5-inch and 7mm drive bays
- Storage configurations
- Field upgrades
- RAID flash power module (supercap) support
- M.2 drives
- SED encryption key management with SKLM

## **NVMe drive support**

The SR630 V3 supports NVMe drives to maximize storage performance:

- In 2.5-inch front drive configurations, the server supports up to 12 NVMe drives without oversubscription (that is, each x4 drive has a dedicated x4 connection (4 lanes) to the processor):
  - 10x 2.5-inch NVMe drives at the front
  - 2x 2.5-inch NVMe drives at the rear
- In 3.5-inch front drive configurations, the server supports up to 6 NVMe drives without oversubscription:
  - 4x 3.5-inch NVMe drives at the front
  - 2x 2.5-inch NVMe drives at the rear
- In EDSFF front drive configurations, the server supports up to 16 NVMe drives without oversubscription:
  - 16x E1.S NVMe drives at the front

The specifics of these configurations are covered in the Storage configurations section.

In addition, the SR630 V3 supports two 7mm NVMe drives for use as boot drives. These two drives optionally support RAID via a separate RAID adapter installed in a PCIe slot.

The RAID 940-8i and RAID 940-16i adapters also support NVMe through a feature named Tri-Mode support (or Trimode support). This feature enables the use of NVMe U.3 drives at the same time as SAS and SATA drives. Tri-Mode requires an AnyBay backplane. Cabling of the controller to the backplanes is the same as with SAS/SATA drives, and the NVMe drives are connected via a PCIe x1 link to the controller.

NVMe drives connected using Tri-Mode support provide better performance than SAS or SATA drives: A SATA SSD has a data rate of 6Gbps, a SAS SSD has a data rate of 12Gbps, whereas an NVMe U.3 Gen 4 SSD with a PCIe x1 link will have a data rate of 16Gbps. NVMe drives typically also have lower latency and higher IOPS compared to SAS and SATA drives. Tri-Mode is supported with U.3 NVMe drives in either 2.5-inch and 3.5-inch form factor and requires an AnyBay backplane.

**Tri-Mode requires U.3 drives**: Only NVMe drives with a U.3 interface are supported. U.2 drives are not supported. See the Internal drive options section for the U.3 drives supported by the server.

# Front drive bays

The front drive bay zone supports the following configurations. All drives are hot-swap.

- 3.5-inch hot-swap drive bays
  - 4x SAS/SATA 3.5-inch
  - 4x AnyBay 3.5-inch (PCIe Gen4)
- 2.5-inch hot-swap drive bays without support for front PCIe slots
  - 4x SAS/SATA
  - 4x NVMe (PCIe Gen4 or Gen5)
  - 8x SAS/SATA
  - 10x SAS/SATA
  - 6x SAS/SATA + 4x AnyBay (PCIe Gen4 or Gen5)
  - 6x SAS/SATA + 2x AnyBay + 2x NVMe (PCIe Gen4 or Gen5)
  - 10x AnyBay (PCIe Gen4 or Gen5)
  - 10x NVMe (PCIe Gen4 or Gen5)
- 2.5-inch hot-swap drive bays with support for front PCIe slots
  - 2x NVMe (PCle Gen4)
  - 4x NVMe (PCIe Gen4 or Gen5)
  - 4x AnyBay (PCIe Gen5)
- EDSFF drive bays
  - 16x E1.S (9.5mm or 15mm) hot-swap NVMe drive bays (PCIe Gen4)
- Drive-less 2.5-inch configuration No backplane and no drives (supports field upgrades)
- Drive-less 3.5-inch configuration No backplane and no drives (supports field upgrades)

These configurations are shown in the following two figures. The feature codes listed correspond to the feature codes listed in the table below the figures.

The following figure shows the supported 3.5-inch and EDSFF drive bay configurations. EDSFF drive configurations can be configured with or without an Integrated Diagnostics Panel with pull-out LCD display. See the Local management section for details.

| Lenovo | Feature B8L3                         |
|--------|--------------------------------------|
| Lenovo | Feature B8N1                         |
|        | Feature B981<br>Optional pullout LCD |

Figure 10. SR630 V3 front drive bay configurations - 3.5-inch and EDSFF drive bays

The following figure shows the supported 2.5-inch drive bays drive bay configurations without PCIe slot support.

8x 2.5-inch drive configurations can be configured with or without an Integrated Diagnostics Panel with pullout LCD display. See the Local management section for details.

|  | Feature BCGB                           |
|--|--|
|  | Feature BPC9 (G4)<br>Feature BT1N (G5) |
|  | Feature B8N0<br>Optional pullout LCD   |
| 10x SAS/SATA 2.5-inch                      | Feature BHU8                           |
| 6x SAS/SATA + 4x AnyBay 2.5-inch           | Feature B8MX (G4)<br>Feature BRQY (G5) |
| 6x SAS/SATA + 2x AnyBay + 2x NVMe 2 5-inch | Feature BCQP (G4)<br>Feature BU1W (G5) |
| 10x AnyBay 2.5-inch                        | Feature BB3T (G4)<br>Feature BLKC (G5) |
|  | Feature BCQQ (G4)<br>Feature BRQX (G5) |

Figure 11. SR630 V3 front drive bay configurations - 2.5-inch drive bays without front PCIe slot support

The following figure shows the supported 2.5-inch drive bays drive bay configurations with front PCIe slot support. Front slots can be used with rear slots. See the I/O expansion for details.

| 4x AnyBay 2.5-in | Feature BT1P (G5)                      |
|------------------|--|
| 4x NVMe 2.5-in   | Feature BV8J (G4)<br>Feature BT1Q (G5) |

Figure 12. SR630 V3 front drive bay configurations - 2.5-inch drive bays with front PCIe slot support

г

The backplanes used to provide these drive bays are listed in the following table.

**Field upgrades**: Most front backplanes are available as part numbers for field upgrades using upgrade kits, as described in the Field upgrades section below.

| Feature<br>code | Description   | PCle<br>Gen | Maximum<br>supported |
|-----------------|---|-------------|----------------------|
|                 | nch drive backplanes  |             |                      |
| B8L3            | ThinkSystem 1U/2U 4x3.5" SAS/SATA Backplane                           | -           | 1                    |
| B8N1            | ThinkSystem 1U 4x3.5" AnyBay Backplane                                | Gen4        | 1                    |
| Front EDS       | FF drive backplanes   | •           | •                    |
| B981            | ThinkSystem 1U 16xEDSFF Backplane                                     | Gen4        | 1                    |
| Front 2.5-i     | nch drive backplanes - 4 drive bays - no support for front PCIe slots |             |                      |
| BCGB            | ThinkSystem 1U 4x2.5" SAS/SATA Backplane                              | -           | 1                    |
| BPC9            | ThinkSystem 1U 4x 2.5" NVMe Gen 4 Backplane                           | Gen4        | 1                    |
| BT1N            | ThinkSystem V3 1U 4x2.5" Gen5 NVMe Backplane                          | Gen5        | 1                    |
| Front 2.5-i     | nch drive backplanes - 8 drive bays                                   |             |                      |
| B8N0            | ThinkSystem 1U 8x2.5" SAS/SATA Backplane                              | -           | 1                    |
| Front 2.5-i     | nch drive backplanes - 10 drive bays                                  |             |                      |
| BHU8            | ThinkSystem 1U 10x2.5" SAS/SATA Backplane                             | -           | 1                    |
| B8MX            | ThinkSystem 1U 10x2.5" (6x SAS/SATA 4x AnyBay) Backplane              | Gen4        | 1                    |
| BRQY            | ThinkSystem 1U 2.5" 6 SAS/SATA 4 AnyBay Gen5 Backplane                | Gen5        | 1                    |
| BCQP            | ThinkSystem 1U 10x2.5" (6x SAS/SATA 2x AnyBay 2x NVMe) Backplane      | Gen4        | 1                    |
| BU1W            | ThinkSystem 1U 10x2.5" (6x SAS/SATA 2x AnyBay 2x NVMe) Gen5 Backplane | Gen5        | 1                    |
| BB3T            | ThinkSystem 1U 10x2.5" AnyBay Backplane                               | Gen4        | 1                    |
| BLKC            | ThinkSystem V3 1U 10x2.5" AnyBay Gen5 Backplane                       | Gen5        | 1*                   |
| BCQQ            | ThinkSystem 1U 10x2.5" NVMe Backplane                                 | Gen4        | 1                    |
| BRQX            | ThinkSystem 1U 2.5" 10 NVMe Gen5 Backplane                            | Gen5        | 1                    |
| Front 2.5-i     | nch drive backplanes - 4 drive bays - with front PCIe slot support    |             |                      |
| BT1P            | ThinkSystem V3 1U Front I/O 4x2.5" Gen5 AnyBay Backplane              | Gen5        | 1                    |
| BV8J            | ThinkSystem V3 1U 4x2.5" Gen4 NVMe Backplane with 4x2.5" Chassis      | Gen4        | 1                    |
| BT1Q            | ThinkSystem V3 1U Front I/O 4x2.5" Gen5 NVMe Backplane                | Gen5        | 1                    |
|                 |   |             |                      |

Table 24. Backplanes for front drive bays

# Rear 2.5-inch and 7mm drive bays

The SR630 V3 supports hot-swap drives installed at the rear of the server chassis. Supported configurations are as follows:

- 2x 2.5-inch hot-swap SAS/SATA drive bays
- 2x 2.5-inch hot-swap NVMe drive bays (PCIe Gen 4)
- 2x 7mm SAS/SATA drive bays
- 2x 7mm NVMe drive bays (PCIe Gen 4)

The configurations are shown in the following figure.




Figure 13. Rear drive bay configurations

The backplanes used to provide these drive bays in CTO orders are listed in the following table. Backplanes are also available as part numbers for field upgrades using upgrade kits, as described in the Field upgrades section below.

The SR630 V3 supports two 7mm drive options installed in slot 3:

- 7mm drive backplane supporting SATA or NVMe drives, without integrated RAID. Optional RAID functionality is provided by a separate RAID adapter installed in a slot.
- 7mm drive backplane supporting NVMe drives (no SATA support) with integrated RAID support via an onboard Marvell 88NR2241 NVMe RAID controller

Table 25. Backplanes for rear drive bays

| Feature<br>code | Description  |    |  |  |  |  |  |
|-----------------|--|----|--|--|--|--|--|
| Rear - 2.8      | Rear - 2.5-inch drive backplanes   |    |  |  |  |  |  |
| B8MY            | ThinkSystem 1U 2x2.5" SAS/SATA Rear Backplane  | 1  |  |  |  |  |  |
| BDY6            | hinkSystem 1U 2x2.5" NVMe Rear Backplane   |    |  |  |  |  |  |
| Rear - 7n       | nm drive backplane   |    |  |  |  |  |  |
| BU0N            | ThinkSystem 7mm SATA/NVMe 2-Bay Rear Enablement Kit v2   | 1  |  |  |  |  |  |
| B8Q2            | ThinkSystem 1U 7mm Drive Kit w/ NVMe RAID (7mm NVMe 2-Bay RAID Enablement Kit)   | 1  |  |  |  |  |  |
| VROC R          | AID support for ThinkSystem 7mm SATA/NVMe 2-Bay Rear Enablement Kit v2 (BU0N) (optiona                                     | l) |  |  |  |  |  |
| BS7U            | On Board SATA Software RAID Mode for 7mm (VROC SATA)   | 1  |  |  |  |  |  |
| BS7R            | Intel VROC (VMD NVMe RAID) Standard for 7mm (VROC NVMe)  | 1  |  |  |  |  |  |
| BZ4Y            | Intel VROC RAID1 Only for 7mm (VROC NVMe) 1  |    |  |  |  |  |  |
|                 | Hardware RAID support for ThinkSystem 7mm SATA/NVMe 2-Bay Rear Enablement Kit v2 (BU0N) (optional; an alternative to VROC) |    |  |  |  |  |  |
| BVL2            | ThinkSystem RAID 5350-8i for 7MM SATA boot Enablement 1  |    |  |  |  |  |  |
| BW1V            | ThinkSystem RAID 5350-8i Internal Adapter for 7MM SATA boot Enablement 1   |    |  |  |  |  |  |
| BVL4            | ThinkSystem RAID 540-8i for 7MM NVMe boot Enablement 1   |    |  |  |  |  |  |

The use of rear 2.5-inch drive bays has the following configuration rules:

• With 2.5-inch rear drive bays, only slot 1 is available. Slot 2 and 3 are not available

The use of the 7mm rear drive bays has the following configuration rules:

- 7mm rear drive bays occupy slot 3; slots 1 and 2 are available and slot 2 is a low profile slot. Slot 3 is not available.
- M.2 and 7mm drives are mutually exclusive: they are not supported together in the same configuration
- For ThinkSystem 7mm SATA/NVMe 2-Bay Rear Enablement Kit v2 (feature BU0N):
  - The adapter supports either SATA drives or NVMe drives but not both. You specify SATA or NVMe in the configurator using feature codes BTTV (SATA) or BTTW (NVMe).
  - RAID support is implemented using VROC (no adapter needed) or with the use of an additional RAID adapter installed in a slot
  - If RAID is enabled using VROC, select these feature codes:
    - VROC SATA support: On Board SATA Software RAID Mode for 7mm (feature BS7U)
    - VROC NVMe support:
      - Intel VROC (VMD NVMe RAID) Standard for 7mm (feature BS7R)
      - Intel VROC RAID1 Only for 7mm (feature BZ4Y)
  - If RAID is enabled using a RAID adapter, the adapter is installed in PCIe slot 1 or 2:
    - RAID support for 7mm SATA drives requires a RAID 5350-8i adapter (feature BVL2)
    - RAID support for 7mm NVMe drives requires a RAID 540-8i adapter operating in Tri-Mode (feature BVL4)
  - The use of VROC SATA RAID is not supported by virtualization hypervisors such as ESXi, KVM, Xen, and Hyper-V. VROC NVMe RAID is supported by hypervisors, however.
- For ThinkSystem 1U 7mm Drive Kit w/ NVMe RAID (feature B8Q2)
  - The adapter only supports NVMe drives
  - RAID functionality is integrated into the M.2 adapter using a Marvell 88NR2241 NVMe RAID Controller

**Field upgrades**: Rear backplanes are available as part numbers for field upgrades using upgrade kits, as described in the Field upgrades section below.

## Storage configurations

This section describes the various combinations of front and rear drives that the server supports, as well as M.2 support.

Tip: These tables are based on Config Matrix V2.4 in TRD 2.6.

In this section:

- Overview 3.5-inch front bays
- Overview 2.5-inch front bays without front slots
- Overview 2.5-inch front bays with front slots
- Details 3.5-inch drive bay chassis configurations
- Details 2.5-inch drive bay chassis configurations without front slots
- Details 2.5-inch drive bay chassis configurations with front slots

The following tables summarize the storage configurations for the SR630 V3. For details, including processor requirements, M.2 and 7mm support, and controller selections, see the Details tables.

#### **Overview - 3.5-inch front bays**

The following table summarizes the configurations that use 3.5-inch front drive bays.

Click to jump down to the details of the 3.5-inch configurations.

Return to Storage configurations.

|        | Total            | Front        |            |      |       | Rear        |              |  |
|--------|------------------|--------------|------------|------|-------|-------------|--------------|--|
| Config | drives<br>(NVMe) | SAS/<br>SATA | Any<br>Bay | NVMe | EDSFF | 2.5"<br>SAS | 2.5"<br>NVMe | Backplanes   |
| 1      | 4 (0)            | 4            | 0          | 0    | 0     | 0           | 0            | 4x3.5" SAS/SATA (B8L3)   |
| 2      | 6 (2)            | 4            | 0          | 0    | 0     | 0           | 2            | Front: 4x3.5" SAS/SATA (B8L3); Rear: 2x<br>2.5" NVMe G4 (BDY6)   |
| 3      | 6 (0)            | 4            | 0          | 0    | 0     | 2           | 0            | Front: 4x3.5" SAS/SATA (B8L3); Rear: 2x<br>2.5" SAS/SATA (B8MY)  |
| 4      | 4 (0)            | 4            | 0          | 0    | 0     | 0           | 0            | 4x3.5" SAS/SATA (B8L3)   |
| 5      | 4 (4)            | 0            | 4          | 0    | 0     | 0           | 0            | 4x3.5" AnyBay G4 (B8N1)  |
| 6      | 6 (6)            | 0            | 4          | 0    | 0     | 0           | 2            | Front: 4x3.5" AnyBay G4 (B8N1); Rear: 2x<br>2.5" NVMe G4 (BDY6)  |
| 7      | 6 (4)            | 0            | 4          | 0    | 0     | 2           | 0            | Front: 4x3.5" AnyBay G4 (B8N1); Rear: 2x<br>2.5" SAS/SATA (B8MY) |
| 8      | 4 (4)            | 0            | 4          | 0    | 0     | 0           | 0            | 4x3.5" AnyBay G4 (B8N1)  |
| 30     | 4 (4)            | 0            | 4          | 0    | 0     | 0           | 0            | 4x3.5" AnyBay G4 (B8N1)  |

Table 26. Overview - 3.5-inch front bays

### Overview - 2.5-inch front bays without front slots

The following table summarizes the configurations that use 2.5-inch front drive bays but do not support front PCIe slots.

Click to jump down to the details of the 2.5-inch configurations.

Return to Storage configurations.

|        | Total            | Front        |            |      |       | Rear        |              |  |
|--------|------------------|--------------|------------|------|-------|-------------|--------------|--|
| Config | drives<br>(NVMe) | SAS/<br>SATA | Any<br>Bay | NVMe | EDSFF | 2.5"<br>SAS | 2.5"<br>NVMe | Backplanes   |
| 9      | 10 (4)           | 6            | 4          | 0    | 0     | 0           | 0            | 6xSAS/SATA + 4xAnyBay G4(B8MX)   |
| 10     | 12 (6)           | 6            | 4          | 0    | 0     | 0           | 2            | Front: 6xSAS/SATA + 4xAnyBay<br>G4(B8MX); Rear: 2x 2.5" NVMe G4<br>(BDY6)  |
| 12     | 10 (4)           | 6            | 2          | 2    | 0     | 0           | 0            | 6xSAS/SATA + 2xAnyBay + 2xNVMe G4<br>(BCQP)                                |
| 40     | 10 (4)           | 6            | 2          | 2    | 0     | 0           | 0            | 6xSAS/SATA + 2xAnyBay + 2xNVMe G5<br>(BU1W)                                |
| 10B    | 12 (4)           | 6            | 4          | 0    | 0     | 2           | 0            | Front: 6xSAS/SATA + 4xAnyBay<br>G4(B8MX); Rear: 2x 2.5" SAS/SATA<br>(B8MY) |
| 10C    | 10 (4)           | 6            | 4          | 0    | 0     | 0           | 0            | 6xSAS/SATA + 4xAnyBay G4(B8MX)   |
| 12A    | 10 (4)           | 6            | 2          | 2    | 0     | 0           | 0            | 6xSAS/SATA + 2xAnyBay + 2xNVMe G4<br>(BCQP)                                |
| 13     | 10 (0)           | 10           | 0          | 0    | 0     | 0           | 0            | 10x SAS/SATA (BHU8)  |
| 14     | 12 (0)           | 10           | 0          | 0    | 0     | 2           | 0            | Front: 10x SAS/SATA (BHU8); Rear: 2x 2.5" SAS/SATA (B8MY)                  |
| 15     | 12 (2)           | 10           | 0          | 0    | 0     | 0           | 2            | Front: 10x SAS/SATA (BHU8); Rear: 2x 2.5" NVMe G4 (BDY6)                   |
| 16     | 10 (0)           | 10           | 0          | 0    | 0     | 0           | 0            | 10x SAS/SATA (BHU8)  |
| 18     | 10 (10)          | 0            | 10         | 0    | 0     | 0           | 0            | 10x2.5" AnyBay G4 (BB3T)   |
| 19     | 12 (12)          | 0            | 10         | 0    | 0     | 0           | 2            | Front: 10x2.5" AnyBay G4 (BB3T); Rear:<br>2x 2.5" NVMe G4 (BDY6)           |
| 21     | 10 (10)          | 0            | 10         | 0    | 0     | 0           | 0            | 10x2.5" AnyBay G4 (BB3T)   |
| 22     | 8 (0)            | 8            | 0          | 0    | 0     | 0           | 0            | 8x2.5" SAS/SATA (B8N0)   |
| 23     | 10 (0)           | 8            | 0          | 0    | 0     | 2           | 0            | Front: 8x2.5" SAS/SATA (B8N0); Rear: 2x 2.5" SAS/SATA (B8MY)               |
| 24     | 8 (0)            | 8            | 0          | 0    | 0     | 0           | 0            | 8x2.5" SAS/SATA (B8N0)   |
| 25     | 0 (0)            | 0            | 0          | 0    | 0     | 0           | 0            | 16xEDSFF (B981)  |
| 26     | 4 (0)            | 4            | 0          | 0    | 0     | 0           | 0            | 4x2.5" SAS/SATA (BCGB)   |
| 27     | 4 (0)            | 4            | 0          | 0    | 0     | 0           | 0            | 4x2.5" SAS/SATA (BCGB)   |
| 28     | 10 (10)          | 0            | 0          | 10   | 0     | 0           | 0            | 10x2.5" NVMe G4 (BCQQ)   |
| 28     | 12 (12)          | 0            | 0          | 10   | 0     | 0           | 2            | Front: 10x2.5" NVMe G4 (BCQQ); Rear:<br>2x 2.5" NVMe G4 (BDY6)             |
| 28     | 10 (10)          | 0            | 0          | 10   | 0     | 0           | 0            | 10x2.5" NVMe G4 (BCQQ)   |
| 29     | 8 (8)            | 0            | 8          | 0    | 0     | 0           | 0            | 10x2.5" AnyBay G4 (BB3T) (8 bays max)                                      |
| 31     | 4 (4)            | 0            | 0          | 4    | 0     | 0           | 0            | 4x2.5" NVMe G4 (BPC9)  |
| 31     | 6 (4)            | 0            | 0          | 4    | 0     | 2           | 0            | Front: 4x2.5" NVMe G4 (BPC9); Rear: 2x<br>2.5" SAS/SATA (B8MY)             |
| 31     | 4 (4)            | 0            | 0          | 4    | 0     | 0           | 0            | 4x2.5" NVMe G4 (BPC9)  |
| 31     | 6 (6)            | 0            | 0          | 4    | 0     | 0           | 2            | Front: 4x2.5" NVMe G4 (BPC9); Rear: 2x 2.5" NVMe G4 (BDY6)                 |
| 31A    | 4 (4)            | 0            | 0          | 4    | 0     | 0           | 0            | 4x2.5" NVMe G4 (BPC9)  |
| 31A    | 6 (4)            | 0            | 0          | 4    | 0     | 2           | 0            | Front: 4x2.5" NVMe G4 (BPC9); Rear: 2x 2.5" SAS/SATA (B8MY)                |
| 31A    | 4 (4)            | 0            | 0          | 4    | 0     | 0           | 0            | 4x2.5" NVMe G4 (BPC9)  |
| 32     | 10 (0)           | 10           | 0          | 0    | 0     | 0           | 0            | 10x SAS/SATA (BHU8)  |
| 32A    | 10 (0)           | 10           | 0          | 0    | 0     | 0           | 0            | 10x SAS/SATA (BHU8)  |

Table 27. Overview - 2.5-inch front bays without front slots

|        | Total            | Front        |            |      |       | Rear        |              |  |
|--------|------------------|--------------|------------|------|-------|-------------|--------------|--|
| Config | drives<br>(NVMe) | SAS/<br>SATA | Any<br>Bay | NVMe | EDSFF | 2.5"<br>SAS | 2.5"<br>NVMe | Backplanes   |
| 33     | 10 (4)           | 6            | 4          | 0    | 0     | 0           | 0            | 6xSAS/SATA + 4xAnyBay G4(B8MX)   |
| 33A    | 10 (4)           | 6            | 4          | 0    | 0     | 0           | 0            | 6xSAS/SATA + 4xAnyBay G4(B8MX)   |
| 34     | 10 (4)           | 6            | 2          | 2    | 0     | 0           | 0            | 6xSAS/SATA + 2xAnyBay + 2xNVMe G4<br>(BCQP)                              |
| 34A    | 10 (4)           | 6            | 2          | 2    | 0     | 0           | 0            | 6xSAS/SATA + 2xAnyBay + 2xNVMe G4<br>(BCQP)                              |
| 35     | 8 (0)            | 8            | 0          | 0    | 0     | 0           | 0            | 8x2.5" SAS/SATA (B8N0)   |
| 35A    | 8 (0)            | 8            | 0          | 0    | 0     | 0           | 0            | 8x2.5" SAS/SATA (B8N0)   |
| 36     | 10 (10)          | 0            | 0          | 10   | 0     | 0           | 0            | 10x2.5" NVMe G4 (BCQQ)   |
| 36A    | 10 (10)          | 0            | 0          | 10   | 0     | 0           | 0            | 10x2.5" NVMe G4 (BCQQ)   |
| 37     | 8 (8)            | 0            | 0          | 8    | 0     | 0           | 0            | 10x2.5" NVMe G4 (BCQQ) (8 bays max)                                      |
| 37A    | 8 (8)            | 0            | 0          | 8    | 0     | 0           | 0            | 10x2.5" NVMe G4 (BCQQ) (8 bays max)                                      |
| 38     | 10 (10)          | 0            | 0          | 10   | 0     | 0           | 0            | 10x2.5" NVMe G5 (BRQX)   |
| 38A    | 10 (10)          | 0            | 0          | 10   | 0     | 0           | 0            | 10x2.5" NVMe G5 (BRQX)   |
| 39     | 8 (8)            | 0            | 0          | 8    | 0     | 0           | 0            | 10x2.5" NVMe G5 (BRQX) (8 bays max)                                      |
| 39A    | 8 (8)            | 0            | 0          | 8    | 0     | 0           | 0            | 10x2.5" NVMe G5 (BRQX) (8 bays max)                                      |
| 40     | 10 (4)           | 6            | 4          | 0    | 0     | 0           | 0            | 6xSAS/SATA + 4xAnyBay G5 (BRQY)  |
| 40     | 10 (4)           | 6            | 2          | 2    | 0     | 0           | 0            | 6xSAS/SATA + 2xAnyBay + 2xNVMe G5<br>(BU1W)                              |
| 40A    | 10 (4)           | 6            | 4          | 0    | 0     | 0           | 0            | 6xSAS/SATA + 4xAnyBay G5 (BRQY)  |
| 40A    | 10 (4)           | 6            | 2          | 2    | 0     | 0           | 0            | 6xSAS/SATA + 2xAnyBay + 2xNVMe G5<br>(BU1W)                              |
| 41     | 10 (10)          | 0            | 10         | 0    | 0     | 0           | 0            | 10x2.5" AnyBay G5 (BLKC)   |
| 41A    | 10 (10)          | 0            | 10         | 0    | 0     | 0           | 0            | 10x2.5" AnyBay G5 (BLKC)   |
| 41B    | 12 (12)          | 0            | 10         | 0    | 0     | 0           | 2            | Front: 10x2.5" AnyBay G5 (BLKC); Rear:<br>2x 2.5" NVMe G4 (BDY6)         |
| 42     | 10 (4)           | 6            | 4          | 0    | 0     | 0           | 0            | 6xSAS/SATA + 4xAnyBay G5 (BRQY)  |
| 42A    | 10 (4)           | 6            | 4          | 0    | 0     | 0           | 0            | 6xSAS/SATA + 4xAnyBay G5 (BRQY)  |
| 42B    | 12 (4)           | 6            | 4          | 0    | 0     | 2           | 0            | Front: 6xSAS/SATA + 4xAnyBay G5<br>(BRQY); Rear: 2x 2.5" SAS/SATA (B8MY) |
| 42C    | 12 (6)           | 6            | 4          | 0    | 0     | 0           | 2            | Front: 6xSAS/SATA + 4xAnyBay G5<br>(BRQY); Rear: 2x 2.5" NVMe G4 (BDY6)  |
| 43     | 10 (4)           | 6            | 2          | 2    | 0     | 0           | 0            | 6xSAS/SATA + 2xAnyBay + 2xNVMe G5<br>(BU1W)                              |
| 43A    | 10 (4)           | 6            | 2          | 2    | 0     | 0           | 0            | 6xSAS/SATA + 2xAnyBay + 2xNVMe G5<br>(BU1W)                              |
| 44     | 10 (10)          | 0            | 0          | 10   | 0     | 0           | 0            | 10x2.5" NVMe G5 (BRQX)   |
| 44A    | 10 (10)          | 0            | 0          | 10   | 0     | 0           | 0            | 10x2.5" NVMe G5 (BRQX)   |
| 44B    | 12 (12)          | 0            | 0          | 10   | 0     | 0           | 2            | Front: 10x2.5" NVMe G5 (BRQX); Rear:<br>2x 2.5" NVMe G4 (BDY6)           |
| 45     | 8 (8)            | 0            | 0          | 8    | 0     | 0           | 0            | 10x2.5" NVMe G5 (BRQX) (8 bays max)                                      |
| 45A    | 8 (8)            | 0            | 0          | 8    | 0     | 0           | 0            | 10x2.5" NVMe G5 (BRQX) (8 bays max)                                      |
| 46     | 8 (8)            | 0            | 0          | 8    | 0     | 0           | 0            | 10x2.5" NVMe G4 (BCQQ) (8 bays max)                                      |
| 46A    | 8 (8)            | 0            | 0          | 8    | 0     | 0           | 0            | 10x2.5" NVMe G4 (BCQQ) (8 bays max)                                      |
| 47     | 8 (8)            | 0            | 8          | 0    | 0     | 0           | 0            | 10x2.5" AnyBay G4 (BB3T) (8 bays max)                                    |
| 47A    | 8 (8)            | 0            | 8          | 0    | 0     | 0           | 0            | 10x2.5" AnyBay G4 (BB3T) (8 bays max)                                    |
| 48     | 10 (10)          | 0            | 10         | 0    | 0     | 0           | 0            | 10x2.5" AnyBay G4 (BB3T)   |
| 48A    | 10 (10)          | 0            | 10         | 0    | 0     | 0           | 0            | 10x2.5" AnyBay G4 (BB3T)   |

|        | Total            | Front        |            |      |       | Rear        |              |                          |
|--------|------------------|--------------|------------|------|-------|-------------|--------------|--------------------------|
| Config | drives<br>(NVMe) | SAS/<br>SATA | Any<br>Bay | NVMe | EDSFF | 2.5"<br>SAS | 2.5"<br>NVMe | Backplanes               |
| 49     | 10 (10)          | 0            | 10         | 0    | 0     | 0           | 0            | 10x2.5" AnyBay G5 (BLKC) |
| 49A    | 10 (10)          | 0            | 10         | 0    | 0     | 0           | 0            | 10x2.5" AnyBay G5 (BLKC) |
| 50     | 4 (4)            | 0            | 0          | 4    | 0     | 0           | 0            | 4x2.5" NVMe G5 (BT1N)    |
| 50A    | 4 (4)            | 0            | 0          | 4    | 0     | 0           | 0            | 4x2.5" NVMe G5 (BT1N)    |
| 51     | 4 (4)            | 0            | 0          | 4    | 0     | 0           | 0            | 4x2.5" NVMe G5 (BT1N)    |
| 51A    | 4 (4)            | 0            | 0          | 4    | 0     | 0           | 0            | 4x2.5" NVMe G5 (BT1N)    |

## Overview - 2.5-inch front bays with front slots

The following table summarizes the configurations that use 2.5-inch front drive bays and support front PCIe slots.

Click to jump down to the details of the 2.5-inch configurations.

Return to Storage configurations.

|        | Total            | Front        |            |      |       | Rear        |              |  |
|--------|------------------|--------------|------------|------|-------|-------------|--------------|--|
| Config | drives<br>(NVMe) | SAS/<br>SATA | Any<br>Bay | NVMe | EDSFF | 2.5"<br>SAS | 2.5"<br>NVMe | Backplanes   |
| 52     | 4 (4)            | 0            | 0          | 4    | 0     | 0           | 0            | 4x2.5" NVMe G4 (BV8J)  |
| 52A    | 6 (4)            | 0            | 0          | 4    | 0     | 2           | 0            | Front: 4x2.5" NVMe G4 (BV8J); Rear: 2x 2.5" SAS/SATA (B8MY)      |
| 52B    | 4 (4)            | 0            | 0          | 4    | 0     | 0           | 0            | 4x2.5" NVMe G4 (BV8J)  |
| 54     | 4 (4)            | 0            | 0          | 4    | 0     | 0           | 0            | 4x2.5" NVMe G5 (BT1Q)  |
| 54A    | 6 (4)            | 0            | 0          | 4    | 0     | 2           | 0            | Front: 4x2.5" NVMe G5 (BT1Q); Rear: 2x 2.5" SAS/SATA (B8MY)      |
| 54B    | 4 (4)            | 0            | 0          | 4    | 0     | 0           | 0            | 4x2.5" NVMe G5 (BT1Q)  |
| 55     | 4 (4)            | 0            | 4          | 0    | 0     | 0           | 0            | 4x2.5" AnyBay G5 (BT1P)  |
| 55A    | 6 (4)            | 0            | 4          | 0    | 0     | 2           | 0            | Front: 4x2.5" AnyBay G5 (BT1P); Rear: 2x<br>2.5" SAS/SATA (B8MY) |
| 55B    | 6 (6)            | 0            | 4          | 0    | 0     | 0           | 2            | Front: 4x2.5" AnyBay G5 (BT1P); Rear: 2x<br>2.5" NVMe G4 (BDY6)  |
| 55C    | 4 (4)            | 0            | 4          | 0    | 0     | 0           | 0            | 4x2.5" AnyBay G5 (BT1P)  |
| 56     | 4 (4)            | 0            | 4          | 0    | 0     | 0           | 0            | 4x2.5" AnyBay G5 (BT1P)  |
| 56A    | 4 (4)            | 0            | 4          | 0    | 0     | 0           | 0            | 4x2.5" AnyBay G5 (BT1P)  |
| 56B    | 6 (4)            | 0            | 4          | 0    | 0     | 2           | 0            | Front: 4x2.5" AnyBay G5 (BT1P); Rear: 2x<br>2.5" SAS/SATA (B8MY) |
| 56C    | 6 (6)            | 0            | 4          | 0    | 0     | 0           | 2            | Front: 4x2.5" AnyBay G5 (BT1P); Rear: 2)<br>2.5" NVMe G4 (BDY6)  |

| Table 28. Overview | v - 2.5-inch froi | nt bays with fi | ront slots |
|--------------------|-------------------|-----------------|------------|
|--------------------|-------------------|-----------------|------------|

## Details - 3.5-inch front bays

The following table lists the detailed configurations that use 3.5-inch front drive bays.

Click to go back to the overview of 3.5-inch configurations.

Return to Storage configurations.

In the table:

• M.2 + VROC (SATA) means the M.2 SATA/x4 NVMe adapter (4Y37A79663) with SATA drives. RAID

is optional, provided using VROC.

- M.2 + VROC (NVMe) means the M.2 SATA/x4 NVMe adapter (4Y37A79663) with NVMe drives. RAID is optional, provided using VROC.
- **M.2 + RAID adapter** means the M.2 SATA/x4 NVMe adapter (4Y37A79663) with either a RAID 5350-8i adapter (supporting SATA drives) or a RAID 540-8i (supporting NVMe drives). Adapter installs in a rear PCIe slot.
- M.2 RAID (NVMe) means the M.2 RAID NVMe adapter (B8P9) with NVMe drives. SATA drives not supported. RAID-0 and RAID-1 are supported with the integrated Marvell RAID controller.
- 7mm + VROC (SATA) means the 7mm SATA/NVMe kit (BU0N) with SATA drives. RAID is optional, provided using VROC.
- **7mm + VROC (NVMe)** means the 7mm SATA/NVMe kit (BU0N) with NVMe drives. RAID is optional, provided using VROC.
- 7mm + RAID adapter means the 7mm SATA/NVMe kit (BU0N) with either a RAID 5350-8i adapter (supporting SATA drives) or a RAID 540-8i (supporting NVMe drives). Adapter installs in a rear PCIe slot.
- **7mm RAID (NVMe)** means the 7mm NVMe RAID kit (B8Q2) with NVMe drives. SATA drives not supported. RAID-0 and RAID-1 are supported with the integrated Marvell RAID controller.

|        |        | Front        | _          | _    |       | Rear        | _            |  | М.                | 2                 |                    |                 | 7n                | nm                |                    |                 |   |
|--------|--------|--------------|------------|------|-------|-------------|--------------|--|-------------------|-------------------|--------------------|-----------------|-------------------|-------------------|--------------------|-----------------|---|
| Config | CPUs   | SAS/<br>SATA | Any<br>Bay | NVMe | EDSFF | 2.5"<br>SAS | 2.5"<br>NVMe | Backplanes   | M.2 + VROC (SATA) | M.2 + VROC (NVMe) | M.2 + RAID adapter | M.2 RAID (NVMe) | 7mm + VROC (SATA) | 7mm + VROC (NVMe) | 7mm + RAID adapter | 7mm RAID (NVMe) | Supported<br>controllers  |
| 1-1    | 1 or 2 | 4            | 0          | 0    | 0     | 0           | 0            | 4x3.5"   | Ν                 | Ν                 | Ν                  | Y               | Ν                 | Ν                 | Ν                  | Ν               | OB SATA   |
| 1-2    | 1 or 2 |              |            |      |       |             |              | SAS/SATA<br>(B8L3)                                     | Ν                 | Z                 | Z                  | Y               | Z                 | Ν                 | Ν                  | Ν               | (5350-8i or 9350-<br>8i)  |
| 1-3    | 1 or 2 |              |            |      |       |             |              |  | Ν                 | Ν                 | Ν                  | Y               | Ν                 | Ν                 | Ν                  | Ν               | 4350-8i   |
| 1-4    | 1 or 2 |              |            |      |       |             |              |  | Ν                 | Ν                 | Ν                  | Y               | Ν                 | Ν                 | Ν                  | Ν               | (940-8i or 540-8i)  |
| 1-5    | 1 or 2 |              |            |      |       |             |              |  | Ν                 | Ν                 | Ν                  | Y               | Ν                 | Ν                 | Ν                  | Ν               | 440-8i  |
| 2-1    | 2 only | 4            | 0          | 0    | 0     | 0           | 2            | Front: 4x3.5"<br>SAS/SATA                              | Ν                 | Z                 | Z                  | Y               | Z                 | Ν                 | Ν                  | Ν               | Front: OB SATA;<br>Rear: OB NVMe  |
| 2-2    | 2 only |              |            |      |       |             |              | (B8L3); <b>Rear</b> :<br>2x 2.5" NVMe<br>G4 (BDY6)     | N                 | N                 | N                  | Y               | N                 | Ν                 | Ν                  | N               | Front: (5350-8i<br>or 9350-8i); <b>Rear</b> :<br>OB NVMe                  |
| 2-3    | 2 only |              |            |      |       |             |              |  | Ν                 | Ν                 | Ν                  | Y               | Ν                 | N                 | Ν                  | Ν               | Front: 4350-8i;<br>Rear: OB NVMe  |
| 2-4    | 2 only |              |            |      |       |             |              |  | N                 | N                 | N                  | Y               | N                 | Ν                 | N                  | N               | <b>Front</b> : (940-8i or<br>540-8i); <b>Rear</b> : OB<br>NVMe            |
| 2-5    | 2 only |              |            |      |       |             |              |  | Ν                 | Ν                 | Ν                  | Y               | Ν                 | N                 | Ν                  | Ν               | Front: 440-8i;<br>Rear: OB NVMe   |
| 3-1    | 1 or 2 | 4            | 0          | 0    | 0     | 2           | 0            | Front: 4x3.5"<br>SAS/SATA                              | Ν                 | Ν                 | Ν                  | Y               | Ν                 | N                 | Ν                  | Ν               | Front: OB SATA;<br>Rear: OB SATA  |
| 3-2    | 1 or 2 |              |            |      |       |             |              | (B8L3); <b>Rear</b> :<br>2x 2.5"<br>SAS/SATA<br>(B8MY) | Ν                 | N                 | N                  | Y               | N                 | N                 | Ν                  | N               | Front: (5350-8i<br>or 9350-8i); <b>Rear</b> :<br>(5350-8i or 9350-<br>8i) |

Table 29. Details - 3.5-inch front bays

|        |        | Front        |            |      |       | Rear        |              |   | М.                | 2                 |                    |                 | 7n                | nm                |                    |                 |   |
|--------|--------|--------------|------------|------|-------|-------------|--------------|---|-------------------|-------------------|--------------------|-----------------|-------------------|-------------------|--------------------|-----------------|---|
| Config | CPUs   | SAS/<br>SATA | Any<br>Bay | NVMe | EDSFF | 2.5"<br>SAS | 2.5"<br>NVMe | Backplanes  | M.2 + VROC (SATA) | M.2 + VROC (NVMe) | M.2 + RAID adapter | M.2 RAID (NVMe) | 7mm + VROC (SATA) | 7mm + VROC (NVMe) | 7mm + RAID adapter | 7mm RAID (NVMe) | Supported<br>controllers  |
| 3-3    | 1 or 2 |              |            |      |       |             |              |   | Ν                 | Ν                 | Ν                  | Y               | Ν                 | Ν                 | Ν                  | Ν               | Front: 4350-8i;<br>Rear: 4350-8i  |
| 3-4    | 1 or 2 |              |            |      |       |             |              |   | N                 | N                 | N                  | Y               | N                 | Ν                 | N                  | N               | <b>Front</b> : (940-8i or 540-8i); <b>Rear</b> : (940-8i or 540-8i)         |
| 3-5    | 1 or 2 |              |            |      |       |             |              |   | Ν                 | Ν                 | Ν                  | Y               | Ν                 | N                 | Ν                  | Ν               | Front: 440-8i;<br>Rear: 440-8i  |
| 4-1    | 1 or 2 | 4            | 0          | 0    | 0     | 0           | 0            | 4x3.5"  | Ν                 | Ν                 | Ν                  | Ν               | Υ                 | Υ                 | Υ                  | Υ               | OB SATA   |
| 4-2    | 1 or 2 |              |            |      |       |             |              | SAS/SATA<br>(B8L3)                                  | Ν                 | Ν                 | Ν                  | Ν               | Y                 | Y                 | Y                  | Y               | (5350-8i or 9350-<br>8i)  |
| 4-3    | 1 or 2 |              |            |      |       |             |              |   | Ν                 | Ν                 | Ν                  | Ν               | Υ                 | Υ                 | Υ                  | Υ               | 4350-8i   |
| 4-4    | 1 or 2 |              |            |      |       |             |              |   | Ν                 | Ν                 | Ν                  | Ν               | Υ                 | Υ                 | Υ                  | Υ               | (940-8i or 540-8i)  |
| 4-5    | 1 or 2 |              |            |      |       |             |              |   | Ν                 | Ν                 | Ν                  | Ν               | Υ                 | Y                 | Υ                  | Υ               | 440-8i  |
| 5-1    | 1 or 2 | 0            | 4          | 0    | 0     | 0           | 0            | 4x3.5" AnyBay<br>G4 (B8N1)                          | Ν                 | Ν                 | N                  | Y               | Ν                 | N                 | Ν                  | Ν               | OB SATA + OB<br>NVMe  |
| 5-2    | 1 or 2 |              |            |      |       |             |              |   | Ν                 | Ν                 | Ν                  | Y               | Ν                 | N                 | Ν                  | N               | (5350-8i or 9350-<br>8i) + OB NVMe  |
| 5-3    | 1 or 2 |              |            |      |       |             |              |   | Ν                 | Ν                 | N                  | Y               | Ν                 | N                 | Ν                  | Ν               | 4350-8i + OB<br>NVMe  |
| 5-4    | 1 or 2 |              |            |      |       |             |              |   | Ν                 | Ν                 | N                  | Y               | Ν                 | N                 | Ν                  | Ν               | (940-8i or 540-8i)<br>+ OB NVMe   |
| 5-5    | 1 or 2 |              |            |      |       |             |              |   | Ν                 | Ν                 | Ν                  | Y               | Ν                 | N                 | Ν                  | Ν               | 440-8i + OB<br>NVMe   |
| 5-6    | 1 or 2 |              |            |      |       |             |              |   | Ν                 | Ν                 | Ν                  | Y               | Ν                 | Z                 | Ν                  | Ν               | 9350-16i + OB<br>NVMe   |
| 5-7    | 1 or 2 |              |            |      |       |             |              |   | Ν                 | Ν                 | Ν                  | Y               | Ν                 | N                 | Ν                  | Ν               | (540-16i or 940-<br>16i) + OB NVMe  |
| 6-1    | 2 only | 0            | 4          | 0    | 0     | 0           | 2            | Front: 4x3.5"<br>AnyBay G4<br>(B8N1); <b>Rear</b> : | N                 | N                 | N                  | Y               | N                 | N                 | Ν                  | Ν               | Front: OB SATA<br>+ OB NVMe;<br>Rear: OB NVMe                               |
| 6-2    | 2 only |              |            |      |       |             |              | 2x 2.5" NVMe<br>G4 (BDY6)                           | Ν                 | Ν                 | Ν                  | Y               | Ν                 | N                 | Ν                  | Ν               | Front: (5350-8i<br>or 9350-8i) + OB<br>NVMe; <b>Rear</b> : OB<br>NVMe       |
| 6-3    | 2 only |              |            |      |       |             |              |   | N                 | Ν                 | Ν                  | Y               | N                 | Ν                 | N                  | Z               | Front: 4350-8i +<br>OB NVMe; Rear:<br>OB NVMe                               |
| 6-4    | 2 only |              |            |      |       |             |              |   | N                 | N                 | Ν                  | Y               | N                 | N                 | N                  | Ν               | <b>Front</b> : (940-8i or<br>540-8i) + OB<br>NVMe; <b>Rear</b> : OB<br>NVMe |
| 6-5    | 2 only |              |            |      |       |             |              |   | N                 | N                 | Ν                  | Y               | N                 | Z                 | Ν                  | N               | Front: 440-8i +<br>OB NVMe; Rear:<br>OB NVMe                                |
| 6-6    | 2 only |              |            |      |       |             |              |   | N                 | N                 | Ν                  | Y               | N                 | Ν                 | Ν                  | Ν               | Front: 9350-16i +<br>OB NVMe; <b>Rear</b> :<br>OB NVMe                      |

|        |        | Front        |            |      |       | Rear        |              |   | М.                | 2                 |                    |                 | 7n                | nm                |                    |                 |  |
|--------|--------|--------------|------------|------|-------|-------------|--------------|---|-------------------|-------------------|--------------------|-----------------|-------------------|-------------------|--------------------|-----------------|--|
| Config | CPUs   | SAS/<br>SATA | Any<br>Bay | NVMe | EDSFF | 2.5"<br>SAS | 2.5"<br>NVMe | Backplanes  | M.2 + VROC (SATA) | M.2 + VROC (NVMe) | M.2 + RAID adapter | M.2 RAID (NVMe) | 7mm + VROC (SATA) | 7mm + VROC (NVMe) | 7mm + RAID adapter | 7mm RAID (NVMe) | Supported controllers  |
| 6-7    | 2 only |              |            |      |       |             |              |   | N                 | N                 | N                  | Y               | N                 | Ν                 | N                  | N               | <b>Front</b> : (540-16i<br>or 940-16i) + OB<br>NVMe; <b>Rear</b> : OB          |
| 7-1    | 1 or 2 | 0            | 4          | 0    | 0     | 2           | 0            | <b>Front</b> : 4x3.5"<br>AnyBay G4<br>(B8N1); <b>Rear</b> : | N                 | N                 | N                  | Y               | N                 | N                 | N                  | N               | NVMe<br>Front: OB SATA<br>+ OB NVMe;<br>Rear: OB SATA                          |
| 7-2    | 1 or 2 |              |            |      |       |             |              | 2x 2.5"<br>SAS/SATA<br>(B8MY)                               | N                 | N                 | N                  | Y               | N                 | N                 | N                  | N               | Front: (5350-8i<br>or 9350-8i) + OB<br>NVMe; Rear:<br>(5350-8i or 9350-<br>8i) |
| 7-3    | 1 or 2 |              |            |      |       |             |              |   | N                 | N                 | N                  | Y               | N                 | Ν                 | N                  | N               | Front: 4350-8i +<br>OB NVMe; Rear:<br>4350-8i                                  |
| 7-4    | 1 or 2 |              |            |      |       |             |              |   | N                 | Ν                 | Ν                  | Y               | Ν                 | Ν                 | N                  | N               | Front: (940-8i or<br>540-8i) + OB<br>NVMe; Rear:<br>(940-8i or 540-8i)         |
| 7-5    | 1 or 2 |              |            |      |       |             |              |   | N                 | N                 | Ν                  | Y               | N                 | Ν                 | N                  | N               | Front: 440-8i +<br>OB NVMe; Rear:<br>440-8i                                    |
| 7-6    | 1 or 2 |              |            |      |       |             |              |   | N                 | N                 | N                  | Y               | N                 | Ν                 | N                  | N               | Front: 9350-16i +<br>OB NVMe; Rear:<br>9350-16i                                |
| 7-7    | 1 or 2 |              |            |      |       |             |              |   | N                 | N                 | Ν                  | Y               | Ν                 | Ν                 | N                  | N               | Front: (540-16i<br>or 940-16i) + OB<br>NVMe; Rear:<br>(540-16i or 940-<br>16i) |
| 8-1    | 1 or 2 | 0            | 4          | 0    | 0     | 0           | 0            | 4x3.5" AnyBay<br>G4 (B8N1)                                  | Ν                 | Ν                 | Ν                  | Ν               | Y                 | Y*                | Y                  | Y               | OB SATA + OB<br>NVMe   |
| 8-2    | 1 or 2 |              |            |      |       |             |              |   | Ν                 | Ν                 | Ν                  | Ν               | Y                 | Y*                | Y                  | Y               | (5350-8i or 9350-<br>8i) + OB NVMe   |
| 8-3    | 1 or 2 |              |            |      |       |             |              |   | Ν                 | Ν                 | Ν                  | Ν               | Y                 | Y*                | Y                  | Y               | 4350-8i + OB<br>NVMe   |
| 8-4    | 1 or 2 |              |            |      |       |             |              |   | Ν                 | Ν                 | Ν                  | Ν               | Y                 | Y*                | Y                  | Y               | (940-8i or 540-8i)<br>+ OB NVMe  |
| 8-5    | 1 or 2 |              |            |      |       |             |              |   | Ν                 | Ν                 | Ν                  | Ν               | Y                 | Y*                | Y                  | Y               | 440-8i + OB<br>NVMe  |
| 8-6    | 1 or 2 |              |            |      |       |             |              |   | Ν                 | Ν                 | Ν                  | Ν               | Y                 | Y*                | Y                  | Y               | 9350-16i + OB<br>NVMe  |
| 8-7    | 1 or 2 |              |            |      |       |             |              |   | Ν                 | Ν                 |                    |                 | Y                 | Y*                | Y                  | Y               | (540-16i or 940-<br>16i) + OB NVMe   |
| 30-1   | 1 or 2 | 0            | 4          | 0    | 0     | 0           | 0            | 4x3.5" AnyBay<br>G4 (B8N1)                                  | Ν                 | Ν                 | Ν                  | Y               | Ν                 | Ν                 | Ν                  | Ν               | 940-8i Tri-mode  |

\* For M.2 and 7mm: Requires 2 processors; not supported with only 1 processor installed

### Details - 2.5-inch front bays without front slots

The following table lists the detailed configurations that use 2.5-inch front drive bays without front PCIe slots.

Click to go back to the overview of 2.5-inch configurations.

Return to Storage configurations.

In the table:

- M.2 + VROC (SATA) means the M.2 SATA/x4 NVMe adapter (4Y37A79663) with SATA drives. RAID is optional, provided using VROC.
- M.2 + VROC (NVMe) means the M.2 SATA/x4 NVMe adapter (4Y37A79663) with NVMe drives. RAID is optional, provided using VROC.
- **M.2 + RAID adapter** means the M.2 SATA/x4 NVMe adapter (4Y37A79663) with either a RAID 5350-8i adapter (supporting SATA drives) or a RAID 540-8i (supporting NVMe drives)
- M.2 RAID (NVMe) means the M.2 RAID NVMe adapter (4Y37A09750) with NVMe drives. SATA drives not supported. RAID-0 and RAID-1 are supported with the integrated Marvell RAID controller.
- 7mm + VROC (SATA) means the 7mm SATA/NVMe kit (BU0N) with SATA drives. RAID is optional, provided using VROC.
- **7mm + VROC (NVMe)** means the 7mm SATA/NVMe kit (BU0N) with NVMe drives. RAID is optional, provided using VROC.
- **7mm + RAID adapter** means the 7mm SATA/NVMe kit (BU0N) with either a RAID 5350-8i adapter (supporting SATA drives) or a RAID 540-8i (supporting NVMe drives)
- **7mm RAID (NVMe)** means the 7mm NVMe RAID kit (B8Q2) with NVMe drives. SATA drives not supported. RAID-0 and RAID-1 are supported with the integrated Marvell RAID controller.

|        |        | Front        |            |      |       | Rear        |              |                          | Μ.                | 2                 |   |                 | 7n | nm                |                    |                 |                                    |
|--------|--------|--------------|------------|------|-------|-------------|--------------|--------------------------|-------------------|-------------------|---|-----------------|----|-------------------|--------------------|-----------------|------------------------------------|
| Config | CPUs   | SAS/<br>SATA | Any<br>Bay | NVMe | EDSFF | 2.5"<br>SAS | 2.5"<br>NVMe | Backplanes               | M.2 + VROC (SATA) | M.2 + VROC (NVMe) |   | M.2 RAID (NVMe) |    | 7mm + VROC (NVMe) | 7mm + RAID adapter | 7mm RAID (NVMe) | Supported<br>controllers           |
| 9-1    | 1 or 2 | 6            | 4          | 0    | 0     | 0           | 0            | 6xSAS/SATA +<br>4xAnyBay | Y                 | Y*                | Y | Y               | Ν  | N                 | Ν                  | Ν               | 9350-16i + OB<br>NVMe              |
| 9-2    | 1 or 2 |              |            |      |       |             |              | G4(B8MX)                 | Y                 | Y*                | Y | Y               | N  | N                 | Ν                  | Ν               | 4350-16i + OB<br>NVMe              |
| 9-3    | 1 or 2 |              |            |      |       |             |              |                          | Y                 | Y*                | Y | Y               | N  | N                 | Ν                  | Ν               | (540-16i or 940-<br>16i) + OB NVMe |
| 9-4    | 1 or 2 |              |            |      |       |             |              |                          | Y                 | Y*                | Y | Y               | N  | N                 | Ν                  | Ν               | 440-16i + OB<br>NVMe               |
| 9-5    | 2 only |              |            |      |       |             |              |                          | Y                 | Y                 | Y | Y               | N  | N                 | Ν                  | Ν               | 9350-16i CFF +<br>OB NVMe          |
| 9-6    | 2 only |              |            |      |       |             |              |                          | Y                 | Y                 | Y | Y               | Ν  | N                 | Ν                  | Ν               | 940-16i CFF +<br>OB NVMe           |
| 9-7    | 2 only |              |            |      |       |             |              |                          | Y                 | Y                 | Y | Y               | Ν  | N                 | Ν                  | Z               | 440-16i CFF +<br>OB NVMe           |
| 9-8    | 1 or 2 |              |            |      |       |             |              |                          | Y                 | Y*                | Y | Y               | Ν  | N                 | Ν                  | Ν               | OB SATA + OB<br>NVMe               |
|        |        |              |            |      |       |             |              |                          |                   |                   |   |                 |    |                   |                    |                 |                                    |

Table 30. Details - 2.5-inch front bays without front slots

|        |        | Front        |            |      |       | Rear        |              |   | М.                | 2                 |                    |                 | 7n                | nm                | _                  |                 |   |
|--------|--------|--------------|------------|------|-------|-------------|--------------|---|-------------------|-------------------|--------------------|-----------------|-------------------|-------------------|--------------------|-----------------|---|
| Config | CPUs   | SAS/<br>SATA | Any<br>Bay | NVMe | EDSFF | 2.5"<br>SAS | 2.5"<br>NVMe | Backplanes  | M.2 + VROC (SATA) | M.2 + VROC (NVMe) | M.2 + RAID adapter | M.2 RAID (NVMe) | 7mm + VROC (SATA) | 7mm + VROC (NVMe) | 7mm + RAID adapter | 7mm RAID (NVMe) | Supported controllers   |
| 10-1   | 2 only | 6            | 4          | 0    | 0     | 0           | 2            | Front:<br>6xSAS/SATA +<br>4xAnyBay                      | Y                 | Y                 | Y                  | Y               | N                 | Ν                 | N                  | N               | Front: 9350-16i<br>+ OB NVMe;<br>Rear: OB NVMe                  |
| 10-2   | 2 only |              |            |      |       |             |              | G4(B8MX);<br><b>Rear</b> : 2x 2.5"<br>NVMe G4<br>(BDY6) | Y                 | Y                 | Y                  | Y               | N                 | Ν                 | N                  | N               | Front: 4350-16i<br>+ OB NVMe;<br>Rear: OB NVMe                  |
| 10-3   | 2 only |              |            |      |       |             |              | (6010)  | Y                 | Y                 | Y                  | Y               | Ν                 | N                 | N                  | Ν               | Front: (540-16i<br>or 940-16i) + OB<br>NVMe; Rear:<br>OB NVMe   |
| 10-4   | 2 only |              |            |      |       |             |              |   | Y                 | Y                 | Y                  | Y               | N                 | Ν                 | N                  | N               | Front: 440-16i +<br>OB NVMe;<br>Rear: OB NVMe                   |
| 10-5   | 2 only |              |            |      |       |             |              |   | Y                 | Y                 | Y                  | Y               | Ν                 | N                 | N                  | N               | Front: 9350-16i<br>CFF + OB<br>NVMe; Rear:<br>OB NVMe           |
| 10-6   | 2 only |              |            |      |       |             |              |   | Y                 | Y                 | Y                  | Y               | Ν                 | N                 | N                  | Ν               | Front: 940-16i<br>CFF + OB<br>NVMe; Rear:<br>OB NVMe            |
| 10-7   | 2 only |              |            |      |       |             |              |   | Y                 | Y                 | Y                  | Y               | Ν                 | N                 | N                  | Ν               | Front: 440-16i<br>CFF + OB<br>NVMe; Rear:<br>OB NVMe            |
| 10-8   | 2 only |              |            |      |       |             |              |   | Y                 | Y                 | Y                  | Y               | Ν                 | N                 | Ν                  | Ν               | OB SATA + OB<br>NVMe  |
| 12-1   | 1 or 2 | 6            | 2          | 2    | 0     | 0           | 0            | 6xSAS/SATA +<br>2xAnyBay +                              | Y                 | Y*                | Y                  | Y               | Ν                 | Ν                 | Ν                  | Ν               | OB SATA + OB<br>NVMe  |
| 12-2   | 1 or 2 |              |            |      |       |             |              | 2xNVMe G4<br>(BCQP)                                     | Y                 | Y*                | Y                  | Y               | N                 | Z                 | N                  | N               | (5350-8i or<br>9350-8i or 9350-<br>16i) + OB NVMe               |
| 12-3   | 1 or 2 |              |            |      |       |             |              |   | Y                 | Y*                | Y                  | Y               | N                 | Ν                 | N                  | N               | (4350-8i or<br>4350-16i) + OB<br>NVMe                           |
| 12-4   | 1 or 2 |              |            |      |       |             |              |   | Y                 | Y*                | Y                  | Y               | Ν                 | N                 | N                  | N               | (940-8i or 540-8i<br>or 540-16i) + OB<br>NVMe                   |
| 12-5   | 1 or 2 |              |            |      |       |             |              |   | Y                 | Y*                | Y                  | Y               | Ν                 | N                 | Ν                  | N               | (440-8i or 440-<br>16i) + OB NVMe                               |
| 12-6   | 2 only |              |            |      |       |             |              |   | Y                 | Y                 | Y                  | Y               | Ν                 | N                 | N                  | Ν               | (5350-8i CFF or<br>9350-8i CFF or<br>9350-16i CFF) +<br>OB NVMe |
| 12-7   | 2 only |              |            |      |       |             |              |   | Y                 | Y                 | Y                  |                 |                   |                   | Ν                  | Ν               | 940-16i CFF +<br>OB NVMe  |
| 12-8   | 2 only |              |            |      |       |             |              |   | Y                 | Y                 | Y                  | Y               | Ν                 | Ν                 | Ν                  | Ν               | 440-16i CFF +<br>OB NVMe  |
|        |        |              |            |      |       |             |              |   |                   |                   |                    |                 |                   |                   |                    |                 |   |

|        |        | Front        |            |      |       | Rear        |              |   | М.                | 2                 |                    |                 | 7n                | nm                |                    |                 |   |
|--------|--------|--------------|------------|------|-------|-------------|--------------|---|-------------------|-------------------|--------------------|-----------------|-------------------|-------------------|--------------------|-----------------|---|
| Config | CPUs   | SAS/<br>SATA | Any<br>Bay | NVMe | EDSFF | 2.5"<br>SAS | 2.5"<br>NVMe | Backplanes  | M.2 + VROC (SATA) | M.2 + VROC (NVMe) | M.2 + RAID adapter | M.2 RAID (NVMe) | 7mm + VROC (SATA) | 7mm + VROC (NVMe) | 7mm + RAID adapter | 7mm RAID (NVMe) | Supported<br>controllers  |
| 40 -6  | 1 or 2 | 6            | 2          | 2    | 0     | 0           | 0            | 6xSAS/SATA +<br>2xAnyBay +<br>2xNVMe G5<br>(BU1W) | N                 | N                 | N                  | N               | N                 | N                 | N                  | N               | (940-8i or 940-<br>16i or 540-8i or<br>540-16i or 440-<br>8i or 440-16i) +<br>OB NVMe |
| 10B-1  | 1 or 2 | 6            | 4          | 0    | 0     | 2           | 0            | Front:<br>6xSAS/SATA +<br>4xAnyBay                | Y                 | Y*                | Y                  | Y               | N                 | Ν                 | N                  | N               | Front: 9350-16i<br>+ OB NVMe;<br>Rear: 9350-16i                                       |
| 10B-2  | 1 or 2 |              |            |      |       |             |              | G4(B8MX);<br>Rear: 2x 2.5"<br>SAS/SATA            | Y                 | Y*                | Y                  | Y               | N                 | Ν                 | Ν                  | N               | Front: 4350-16i<br>+ OB NVMe;<br>Rear: 4350-16i                                       |
| 10B-3  | 1 or 2 |              |            |      |       |             |              | (B8MY)  | Y                 | Y*                | Y                  | Y               | N                 | Ν                 | Ν                  | Ν               | Front: (540-16i<br>or 940-16i) + OB<br>NVMe; Rear:<br>(540-16i or 940-<br>16i)        |
| 10B-4  | 1 or 2 |              |            |      |       |             |              |   | Y                 | Y*                | Y                  | Y               | N                 | Ν                 | N                  | N               | Front: 440-16i +<br>OB NVMe;<br>Rear: 440-16i   |
| 10B-5  | 2 only |              |            |      |       |             |              |   | Y                 | Y                 | Y                  | Y               | N                 | N                 | Ν                  | Ν               | Front: 9350-16i<br>CFF + OB<br>NVMe; <b>Rear</b> :<br>9350-16i CFF                    |
| 10B-6  | 2 only |              |            |      |       |             |              |   | Y                 | Y                 | Y                  | Y               | Ν                 | N                 | Ν                  | Ν               | Front: 940-16i<br>CFF + OB<br>NVMe; <b>Rear</b> :<br>940-16i CFF                      |
| 10B-7  | 2 only |              |            |      |       |             |              |   | Y                 | Y                 | Y                  | Y               | Ν                 | N                 | Ν                  | Ν               | Front: 440-16i<br>CFF + OB<br>NVMe; <b>Rear</b> :<br>440-16i CFF                      |
| 10C-1  | 1 or 2 | 6            | 4          | 0    | 0     | 0           | 0            | 6xSAS/SATA +<br>4xAnyBay                          | Ν                 | Ν                 | Ν                  | Ν               | Y                 | Y*                | Y                  | Y               | 9350-16i + OB<br>NVMe   |
| 10C-2  | 1 or 2 |              |            |      |       |             |              | G4(B8MX)  | Ν                 | N                 | Ν                  | Ν               | Y                 | Y*                | Y                  | Y               | 4350-16i + OB<br>NVMe   |
| 10C-3  | 1 or 2 |              |            |      |       |             |              |   | Ν                 | N                 | Ν                  | Ν               | Y                 | Y*                | Y                  | Y               | (540-16i or 940-<br>16i) + OB NVMe  |
| 10C-4  | 1 or 2 |              |            |      |       |             |              |   | Ν                 | N                 | Ν                  | Ν               | Y                 | Y*                | Y                  | Y               | 440-16i + OB<br>NVMe  |
| 10C-5  | 2 only |              |            |      |       |             |              |   | Ν                 | N                 | Ν                  | Ν               | Y                 | Y                 | Y                  | Y               | 9350-16i CFF +<br>OB NVMe   |
| 10C-6  | 2 only |              |            |      |       |             |              |   | Ν                 | N                 | Ν                  | Ν               | Y                 | Y                 | Y                  | Y               | 940-16i CFF +<br>OB NVMe  |
| 10C-7  | 2 only |              |            |      |       |             |              |   | Ν                 | N                 | Ν                  | Ν               | Y                 | Y                 | Y                  | Y               | 440-16i CFF +<br>OB NVMe  |
| 10C-8  | 1 or 2 |              |            |      |       |             |              |   | Ν                 | Ν                 | Ν                  | Ν               | Y                 | Y*                | Y                  | Y               | OB SATA   |
|        |        |              |            |      |       |             |              |   |                   |                   |                    |                 |                   |                   |                    |                 |   |

|        |        | Front        |            |      |       | Rear        |              |   | М.                | 2                 |                    |                 | 7n                | nm                |                    |                 |  |
|--------|--------|--------------|------------|------|-------|-------------|--------------|---|-------------------|-------------------|--------------------|-----------------|-------------------|-------------------|--------------------|-----------------|--|
| Config | CPUs   | SAS/<br>SATA | Any<br>Bay | NVMe | EDSFF | 2.5"<br>SAS | 2.5"<br>NVMe | Backplanes                              | M.2 + VROC (SATA) | M.2 + VROC (NVMe) | M.2 + RAID adapter | M.2 RAID (NVMe) | 7mm + VROC (SATA) | 7mm + VROC (NVMe) | 7mm + RAID adapter | 7mm RAID (NVMe) | Supported controllers  |
| 12A-1  | 1 or 2 | 6            | 2          | 2    | 0     | 0           | 0            | 6xSAS/SATA +<br>2xAnyBay +              | Ν                 | Ν                 | Ν                  | Ν               | Y                 | Y*                | Y                  | Y               | OB SATA + OB<br>NVMe   |
| 12A-2  | 1 or 2 |              |            |      |       |             |              | 2xNVMe G4<br>(BCQP)                     | N                 | N                 | Ν                  | N               | Y                 | Y*                | Y                  | Y               | (5350-8i or<br>9350-8i or 9350-<br>16i) + OB NVMe                |
| 12A-3  | 1 or 2 |              |            |      |       |             |              |   | N                 | N                 | Ν                  | N               | Y                 | Y*                | Y                  | Y               | (4350-8i or<br>4350-16i) + OB<br>NVMe                            |
| 12A-4  | 1 or 2 |              |            |      |       |             |              |   | N                 | N                 | N                  | N               | Y                 | Y*                | Y                  | Y               | (940-8i or 540-8i<br>or 540-16i) + OB<br>NVMe                    |
| 12A-5  | 1 or 2 |              |            |      |       |             |              |   | N                 | N                 | Ν                  | N               | Y                 | Y*                | Y                  | Y               | (440-8i or 440-<br>16i) + OB NVMe                                |
| 12A-6  | 2 only |              |            |      |       |             |              |   | N                 | N                 | N                  | N               | Y                 | Y                 | Y                  | Y               | (5350-8i CFF or<br>9350-8i CFF or<br>9350-16i CFF)               |
| 12A-7  | 2 only |              |            |      |       |             |              |   | Ν                 | Ν                 | Ν                  | Ν               | Υ                 | Υ                 | Υ                  | Υ               | 940-16i CFF  |
| 12A-8  | 2 only |              |            |      |       |             |              |   | Ν                 | Ν                 | Ν                  | Ν               | Υ                 | Υ                 | Υ                  | Υ               | 440-16i CFF  |
| 13-1   | 1 or 2 | 10           | 0          | 0    | 0     | 0           | 0            | 10x SAS/SATA                            | Υ                 | Υ                 | Υ                  | Υ               | Ν                 | Ν                 | Ν                  | Ν               | OB SATA  |
| 13-10  | 1 only |              |            |      |       |             |              | (BHU8)                                  | Υ                 | Υ                 | Υ                  | Υ               | Ν                 | Ν                 | Ν                  | Ν               | 940-16i CFF  |
| 13-11  | 1 only |              |            |      |       |             |              |   | Υ                 | Υ                 | Υ                  | Υ               | Ν                 | Ν                 | Ν                  | Ν               | 440-16i CFF  |
| 13-2   | 1 or 2 |              |            |      |       |             |              |   | Υ                 | Υ                 | Υ                  | Υ               | Ν                 | Ν                 | Ν                  | Ν               | 9350-16i   |
| 13-3   | 1 or 2 |              |            |      |       |             |              |   | Υ                 | Υ                 | Υ                  | Υ               | Ν                 | Ν                 | Ν                  | Ν               | 4350-16i   |
| 13-4   | 1 or 2 |              |            |      |       |             |              |   | Y                 | Y                 | Y                  | Y               | Ν                 | Ν                 | Ν                  | Ν               | (540-16i or 940-<br>16i)   |
| 13-5   | 1 or 2 |              |            |      |       |             |              |   | Y                 | Υ                 | Υ                  | Y               | Ν                 | Ν                 | Ν                  | Ν               | 440-16i  |
| 13-6   | 2 only |              |            |      |       |             |              |   | Y                 | Υ                 | Υ                  | Y               | Ν                 | Ν                 | Ν                  | Ν               | 9350-16i CFF   |
| 13-7   | 2 only |              |            |      |       |             |              |   | Y                 | Υ                 | Υ                  |                 | Ν                 | Ν                 | Ν                  | Ν               | 940-16i CFF  |
| 13-8   | 2 only |              |            |      |       |             |              |   | Υ                 | Y                 | Υ                  | Y               | Ν                 |                   | Ν                  |                 | 440-16i CFF  |
| 13-9   | 1 only |              |            |      |       |             |              |   | Υ                 | Y                 | Υ                  | Υ               | Ν                 | Ν                 | Ν                  | Ν               | 9350-16i CFF   |
| 14-10  | 1 only | 10           | 0          | 0    | 0     | 2           | 0            | Front: 10x<br>SAS/SATA<br>(BHU8); Rear: | Y                 | Y                 | Y                  | Y               | N                 | Ν                 | N                  | N               | Front: 940-16i<br>CFF; <b>Rear</b> : 940-<br>16i CFF             |
| 14-11  | 1 only |              |            |      |       |             |              | 2x 2.5"<br>SAS/SATA<br>(B8MY)           | Y                 | Y                 | Y                  | Y               | N                 | Ν                 | N                  | N               | Front: 440-16i<br>CFF; Rear: 440-<br>16i CFF                     |
| 14-2   | 1 or 2 |              |            |      |       |             |              |   | Y                 | Y                 | Y                  | Y               | Ν                 | N                 | Ν                  | Ν               | Front: 9350-16i;<br>Rear: 9350-16i                               |
| 14-3   | 1 or 2 |              |            |      |       |             |              |   | Y                 | Y                 | Y                  | Y               | Ν                 | N                 | Ν                  | Ν               | Front: 4350-16i;<br>Rear: 4350-16i                               |
| 14-4   | 1 or 2 |              |            |      |       |             |              |   | Y                 | Y                 | Y                  | Y               | N                 | Z                 | N                  | Ν               | Front: (940-16i<br>or 540-16i);<br>Rear: (940-16i<br>or 540-16i) |
| 14-5   | 1 or 2 |              |            |      |       |             |              |   | Y                 | Y                 | Y                  | Y               | Ν                 | N                 | Ν                  | Ν               | <b>Front</b> : 440-16i;<br><b>Rear</b> : 440-16i                 |

|        |        | Front        |            |      |       | Rear        |              |   | М.                | 2                 |                    |                 | 7n                | nm                |                    |                 |   |
|--------|--------|--------------|------------|------|-------|-------------|--------------|---|-------------------|-------------------|--------------------|-----------------|-------------------|-------------------|--------------------|-----------------|---|
| Config | CPUs   | SAS/<br>SATA | Any<br>Bay | NVMe | EDSFF | 2.5"<br>SAS | 2.5"<br>NVMe | Backplanes                              | M.2 + VROC (SATA) | M.2 + VROC (NVMe) | M.2 + RAID adapter | M.2 RAID (NVMe) | 7mm + VROC (SATA) | 7mm + VROC (NVMe) | 7mm + RAID adapter | 7mm RAID (NVMe) | Supported controllers   |
| 14-6   | 2 only |              |            |      |       |             |              |   | Y                 | Y                 | Y                  | Y               | N                 | Ν                 | N                  | N               | Front: 9350-16i<br>CFF; <b>Rear</b> :<br>9350-16i CFF         |
| 14-7   | 2 only |              |            |      |       |             |              |   | Y                 | Y                 | Y                  | Y               | N                 | Ν                 | N                  | N               | <b>Front</b> : 940-16i<br>CFF; <b>Rear</b> : 940-<br>16i CFF  |
| 14-8   | 2 only |              |            |      |       |             |              |   | Y                 | Y                 | Y                  | Y               | N                 | Ν                 | N                  | N               | Front: 440-16i<br>CFF; <b>Rear</b> : 440-<br>16i CFF          |
| 14-9   | 1 only |              |            |      |       |             |              |   | Y                 | Y                 | Y                  | Y               | N                 | Ν                 | N                  | N               | <b>Front</b> : 9350-16i<br>CFF; <b>Rear</b> :<br>9350-16i CFF |
| 15-1   | 2 only | 10           | 0          | 0    | 0     | 0           | 2            | Front: 10x<br>SAS/SATA<br>(BHU8); Rear: | Y                 | Y                 | Y                  | Y               | N                 | Ν                 | N                  | N               | Front: OB<br>SATA; <b>Rear</b> : OB<br>NVMe                   |
| 15-10  | 1 only |              |            |      |       |             |              | 2x 2.5" NVMe<br>G4 (BDY6)               | Y                 | N                 | Y                  | Y               | N                 | Ν                 | N                  | N               | Front: 940-16i<br>CFF; <b>Rear</b> : OB<br>NVMe               |
| 15-11  | 1 only |              |            |      |       |             |              |   | Y                 | N                 | Y                  | Y               | N                 | Ν                 | N                  | N               | <b>Front</b> : 440-16i<br>CFF; <b>Rear</b> : OB<br>NVMe       |
| 15-2   | 2 only |              |            |      |       |             |              |   | Y                 | Y                 | Y                  | Y               | Ν                 | N                 | Ν                  | Ν               | Front: 9350-16i;<br>Rear: OB NVMe                             |
| 15-3   | 2 only |              |            |      |       |             |              |   | Y                 | Y                 | Y                  | Y               | Ν                 | N                 | Ν                  | Ν               | Front: 4350-16i;<br>Rear: OB NVMe                             |
| 15-4   | 2 only |              |            |      |       |             |              |   | Y                 | Y                 | Y                  | Y               | N                 | Ν                 | N                  | N               | Front: (540-16i<br>or 940-16i);<br>Rear: OB NVMe              |
| 15-5   | 2 only |              |            |      |       |             |              |   | Y                 | Y                 | Y                  | Y               | Ν                 | N                 | N                  | Ν               | Front: 440-16i;<br>Rear: OB NVMe                              |
| 15-6   | 2 only |              |            |      |       |             |              |   | Y                 | Y                 | Y                  | Y               | N                 | Ν                 | N                  | N               | Front: 9350-16i<br>CFF; <b>Rear</b> : OB<br>NVMe              |
| 15-7   | 2 only |              |            |      |       |             |              |   | Y                 | Y                 | Y                  | Y               | N                 | Ν                 | N                  | N               | Front: 940-16i<br>CFF; <b>Rear</b> : OB<br>NVMe               |
| 15-8   | 2 only |              |            |      |       |             |              |   | Y                 | Y                 | Y                  | Y               | N                 | Ν                 | N                  | N               | <b>Front</b> : 440-16i<br>CFF; <b>Rear</b> : OB<br>NVMe       |
| 15-9   | 1 only |              |            |      |       |             |              |   | Y                 | N                 | Y                  | Y               | N                 | Ν                 | N                  | N               | <b>Front</b> : 9350-16i<br>CFF; <b>Rear</b> : OB<br>NVMe      |
| 16-1   | 1 or 2 | 10           | 0          | 0    | 0     | 0           | 0            | 10x SAS/SATA                            | Ν                 | Ν                 | Ν                  | Ν               | Υ                 | Y                 | Y                  | Υ               | OB SATA   |
| 16-10  | 1 only |              |            |      |       |             |              | (BHU8)                                  | Ν                 | Ν                 | Ν                  | Ν               | Υ                 | Y                 | Υ                  | Υ               | 440-16i CFF   |
| 16-11  | 1 only |              |            |      |       |             |              |   | Ν                 | Ν                 | Ν                  | Ν               | Υ                 | Y                 | Υ                  | Υ               | 9350-16i CFF  |
| 16-2   | 1 or 2 |              |            |      |       |             |              |   | Ν                 | Ν                 | Ν                  |                 | Υ                 | Y                 | Υ                  | Υ               | 9350-16i  |
| 16-3   | 1 or 2 |              |            |      |       |             |              |   | Ν                 | Ν                 | Ν                  | Ν               | Υ                 | Υ                 | Υ                  | Υ               | 9350-16i  |

|        |        | Front        |            |      |       | Rear        |              |  | М.                | 2                 |                    |                 | 7n                | nm                |                    |                 |   |
|--------|--------|--------------|------------|------|-------|-------------|--------------|--|-------------------|-------------------|--------------------|-----------------|-------------------|-------------------|--------------------|-----------------|---|
| Config | CPUs   | SAS/<br>SATA | Any<br>Bay | NVMe | EDSFF | 2.5"<br>SAS | 2.5"<br>NVMe | Backplanes   | M.2 + VROC (SATA) | M.2 + VROC (NVMe) | M.2 + RAID adapter | M.2 RAID (NVMe) | 7mm + VROC (SATA) | 7mm + VROC (NVMe) | 7mm + RAID adapter | 7mm RAID (NVMe) | Supported controllers   |
| 16-4   | 1 or 2 |              |            |      |       |             |              |  | N                 | Ν                 | Ν                  | Ν               | Y                 | Y                 | Y                  | Y               | (940-16i or 540-<br>16i)                                      |
| 16-5   | 1 or 2 |              |            |      |       |             |              |  | Ν                 | Ν                 | Ν                  | Ν               | Υ                 | Υ                 | Υ                  | Υ               | 440-16i   |
| 16-6   | 2 only |              |            |      |       |             |              |  | Ν                 | Ν                 | Ν                  | Ν               | Υ                 | Υ                 | Υ                  | Υ               | 940-16i CFF   |
| 16-7   | 2 only |              |            |      |       |             |              |  | Ν                 | Ν                 | Ν                  | Ν               | Υ                 | Υ                 | Υ                  | Υ               | 440-16i CFF   |
| 16-8   | 2 only |              |            |      |       |             |              |  | Ν                 | Ν                 | Ν                  | Ν               | Υ                 | Υ                 | Υ                  | Υ               | 9350-16i CFF  |
| 16-9   | 1 only |              |            |      |       |             |              |  | Ν                 | Ν                 | Ν                  | Ν               | Y                 | Υ                 | Y                  | Υ               | 940-16i CFF   |
| 18-1   | 2 only | 0            | 10         | 0    | 0     | 0           | 0            | 10x2.5"<br>AnyBay G4                                 | Y                 | Y                 | Y                  | Y               | Ν                 | N                 | Ν                  | Ν               | 9350-16i + OB<br>NVMe   |
| 18-2   | 2 only |              |            |      |       |             |              | (BB3T)   | Y                 | Y                 | Y                  | Y               | Ν                 | N                 | Ν                  | Ν               | 9350-16i + OB<br>NVMe   |
| 18-3   | 2 only |              |            |      |       |             |              |  | Y                 | Y                 | Y                  | Y               | Ν                 | N                 | N                  | Ν               | (940-16i or 540-<br>16i) + OB NVMe                            |
| 18-4   | 2 only |              |            |      |       |             |              |  | Y                 | Y                 | Y                  | Y               | Ν                 | N                 | N                  | Ν               | 440-16i + OB<br>NVMe  |
| 19-1   | 2 only | 0            | 10         | 0    | 0     | 0           | 2            | Front: 10x2.5"<br>AnyBay G4<br>(BB3T); <b>Rear</b> : | Y                 | Y                 | Y                  | Y               | N                 | N                 | N                  | N               | Front: 9350-16i<br>+ OB NVMe;<br>Rear: OB NVMe                |
| 19-2   | 2 only |              |            |      |       |             |              | 2x 2.5" NVMe<br>G4 (BDY6)                            | Y                 | Y                 | Y                  | Y               | N                 | N                 | N                  | N               | Front: 9350-16i<br>+ OB NVMe;<br>Rear: OB NVMe                |
| 19-3   | 2 only |              |            |      |       |             |              |  | Y                 | Y                 | Y                  | Y               | N                 | N                 | N                  | N               | Front: (940-16i<br>or 540-16i) + OB<br>NVMe; Rear:<br>OB NVMe |
| 19-4   | 2 only |              |            |      |       |             |              |  | Y                 | Y                 | Y                  | Y               | N                 | N                 | N                  | N               | Front: 440-16i +<br>OB NVMe;<br>Rear: OB NVMe                 |
| 21-1   | 2 only | 0            | 10         | 0    | 0     | 0           | 0            | 10x2.5"<br>AnyBay G4                                 | N                 | N                 | N                  | Ν               | Y                 | Y                 | Y                  | Y               | 9350-16i + OB<br>NVMe   |
| 21-2   | 2 only |              |            |      |       |             |              | (BB3T)   | Ν                 | N                 | Ν                  | Ν               | Y                 | Y                 | Y                  | Y               | 9350-16i + OB<br>NVMe   |
| 21-3   | 2 only |              |            |      |       |             |              |  | Ν                 | N                 | Ν                  | Ν               | Y                 | Y                 | Y                  | Y               | (940-16i or 540-<br>16i) + OB NVMe                            |
| 21-4   | 2 only |              |            |      |       |             |              |  | N                 | N                 | Ν                  | Ν               | Y                 | Y                 | Y                  | Y               | 440-16i + OB<br>NVMe  |
| 22-1   | 1 or 2 | 8            | 0          | 0    | 0     | 0           | 0            | 8x2.5"   | Y                 | Υ                 | Y                  | Υ               | Ν                 | Ν                 | Ν                  | Ν               | OB SATA   |
| 22-10  | 1 or 2 |              |            |      |       |             |              | SAS/SATA<br>(B8N0)                                   | Y                 | Υ                 | Y                  | Υ               | Ν                 |                   | Ν                  | Ν               | 440-16i CFF   |
| 22-11  | 1 only |              |            |      |       |             |              | <u>,</u> /   | Y                 | Υ                 | Y                  |                 | Ν                 |                   | Ν                  | Ν               | 440-16i CFF   |
| 22-12  | 1 only |              |            |      |       |             |              |  | Y                 | Y                 | Y                  | Y               |                   | N                 | Ν                  | Ν               | (9350-8i or<br>9350-16i)                                      |
| 22-13  | 1 only |              |            |      |       |             |              |  | Y                 | Υ                 | Υ                  | Υ               | Ν                 | Ν                 | Ν                  | Ν               | 940-16i CFF   |
| 22-2   | 1 or 2 |              |            |      |       |             |              |  | Y                 | Y                 | Y                  | Y               | Ν                 | N                 | Ν                  | Ν               | (5350-8i or<br>9350-8i)                                       |
| 22-3   | 1 or 2 |              |            |      |       |             |              |  | Y                 | Υ                 | Υ                  | Υ               | Ν                 | Ν                 | Ν                  | Ν               | 4350-8i   |
|        |        |              |            |      |       |             |              |  |                   |                   |                    |                 |                   |                   |                    |                 |   |

|        |        | Front        |            |      |       | Rear        |              |  | М.                | 2                 |                    |                 | 7n                | nm                |                    |                 |   |
|--------|--------|--------------|------------|------|-------|-------------|--------------|--|-------------------|-------------------|--------------------|-----------------|-------------------|-------------------|--------------------|-----------------|---|
| Config | CPUs   | SAS/<br>SATA | Any<br>Bay | NVMe | EDSFF | 2.5"<br>SAS | 2.5"<br>NVMe | Backplanes                                 | M.2 + VROC (SATA) | M.2 + VROC (NVMe) | M.2 + RAID adapter | M.2 RAID (NVMe) | 7mm + VROC (SATA) | 7mm + VROC (NVMe) | 7mm + RAID adapter | 7mm RAID (NVMe) | Supported controllers   |
| 22-4   | 1 or 2 |              |            |      |       |             |              |  | Y                 | Y                 | Y                  | Y               | Ν                 | N                 | N                  | Ν               | (940-8i or 540-<br>8i)  |
| 22-5   | 1 or 2 |              |            |      |       |             |              |  | Υ                 | Υ                 | Υ                  | Υ               | Ν                 | Ν                 | Ν                  | Ν               | 440-8i  |
| 22-6   | 1 or 2 |              |            |      |       |             |              |  | Υ                 | Υ                 | Υ                  | Υ               | Ν                 | Ν                 | Ν                  | Ν               | 9350-16i  |
| 22-7   | 1 or 2 |              |            |      |       |             |              |  | Y                 | Y                 | Y                  | Y               | Ν                 | N                 | N                  | Ν               | (540-16i or 940-<br>16i)  |
| 22-8   | 1 or 2 |              |            |      |       |             |              |  | Y                 | Y                 | Y                  | Y               | N                 | N                 | N                  | N               | (5350-8i CFF or<br>9350-8i CFF or<br>9350-16i CFF)                  |
| 22-9   | 1 or 2 |              |            |      |       |             |              |  | Υ                 | Υ                 | Υ                  | Υ               | Ν                 | Ν                 | Ν                  | Ν               | 940-16i CFF   |
| 23-1   | 1 or 2 | 8            | 0          | 0    | 0     | 2           | 0            | Front: 8x2.5"<br>SAS/SATA<br>(B8N0); Rear: | Y                 | Y                 | Y                  | Y               | N                 | N                 | N                  | N               | Front: OB<br>SATA; Rear: OB<br>SATA                                 |
| 23-10  | 1 only |              |            |      |       |             |              | 2x 2.5"<br>SAS/SATA<br>(B8MY)              | Y                 | Y                 | Y                  | Y               | N                 | N                 | N                  | N               | Front: (5350-8i<br>CFF or 9350-8i<br>CFF); <b>Rear</b> : OB<br>SATA |
| 23-11  | 1 only |              |            |      |       |             |              |  | Y                 | Y                 | Y                  | Y               | N                 | N                 | N                  | N               | Front: 9350-16i<br>CFF; <b>Rear</b> :<br>9350-16i CFF               |
| 23-12  | 1 only |              |            |      |       |             |              |  | Y                 | Y                 | Y                  | Y               | N                 | N                 | N                  | N               | Front: 940-16i<br>CFF; Rear: 940-<br>16i CFF                        |
| 23-13  | 1 only |              |            |      |       |             |              |  | Y                 | Y                 | Y                  | Y               | N                 | N                 | N                  | N               | Front: 440-16i<br>CFF; <b>Rear</b> : 440-<br>16i CFF                |
| 23-2   | 1 or 2 |              |            |      |       |             |              |  | Y                 | Y                 | Y                  | Y               | N                 | N                 | N                  | N               | Front: (5350-8i<br>or 9350-8i);<br>Rear: OB SATA                    |
| 23-3   | 1 or 2 |              |            |      |       |             |              |  | Y                 | Y                 | Y                  | Y               | Ν                 | N                 | Ν                  | Ν               | Front: 4350-8i;<br>Rear: OB SATA                                    |
| 23-4   | 1 or 2 |              |            |      |       |             |              |  | Y                 | Y                 | Y                  | Y               | N                 | N                 | N                  | N               | Front: (940-8i or<br>540-8i); <b>Rear</b> :<br>OB SATA              |
| 23-5   | 1 or 2 |              |            |      |       |             |              |  | Y                 | Y                 | Y                  | Y               | Ν                 | N                 | Ν                  | Ν               | Front: 440-8i;<br>Rear: OB SATA                                     |
| 23-6   | 2 only |              |            |      |       |             |              |  | Y                 | Y                 | Y                  | Y               | N                 | Ν                 | N                  | N               | Front: 9350-16i<br>CFF; <b>Rear</b> :<br>9350-16i CFF               |
| 23-7   | 2 only |              |            |      |       |             |              |  | Y                 | Y                 | Y                  | Y               | N                 | N                 | N                  | N               | Front: 940-16i<br>CFF; <b>Rear</b> : 940-<br>16i CFF                |
| 23-8   | 2 only |              |            |      |       |             |              |  | Y                 | Y                 | Y                  | Y               | N                 | Ν                 | N                  | N               | Front: 440-16i<br>CFF; <b>Rear</b> : 440-<br>16i CFF                |
|        |        |              |            |      |       |             |              |  |                   |                   |                    |                 |                   |                   |                    |                 |   |

|        |        | Front        |            |      |       | Rear        |              |   | М.                | 2                 |                    |                 | 7n                | nm                |                    |                 |   |
|--------|--------|--------------|------------|------|-------|-------------|--------------|---|-------------------|-------------------|--------------------|-----------------|-------------------|-------------------|--------------------|-----------------|---|
| Config | CPUs   | SAS/<br>SATA | Any<br>Bay | NVMe | EDSFF | 2.5"<br>SAS | 2.5"<br>NVMe | Backplanes  | M.2 + VROC (SATA) | M.2 + VROC (NVMe) | M.2 + RAID adapter | M.2 RAID (NVMe) | 7mm + VROC (SATA) | 7mm + VROC (NVMe) | 7mm + RAID adapter | 7mm RAID (NVMe) | Supported<br>controllers  |
| 23-9   | 2 only |              |            |      |       |             |              |   | Y                 | Y                 | Y                  | Y               | Ν                 | N                 | N                  | Ν               | Front: (5350-8i<br>CFF or 9350-8i<br>CFF); <b>Rear</b> : OB<br>SATA |
| 24-1   | 1 or 2 | 8            | 0          | 0    | 0     | 0           | 0            | 8x2.5"  | Ν                 | Ν                 | Ν                  | Ν               | Υ                 | Υ                 | Υ                  | Υ               | OB SATA   |
| 24-10  | 1 only |              |            |      |       |             |              | SAS/SATA<br>(B8N0)  | Ν                 | Ν                 | Ν                  | Ν               | Υ                 | Υ                 | Υ                  | Υ               | 940-16i CFF   |
| 24-11  | 1 only |              |            |      |       |             |              | (BONO)  | Ν                 | Ν                 | Ν                  | Ν               | Υ                 | Υ                 | Υ                  | Υ               | 440-16i CFF   |
| 24-2   | 1 or 2 |              |            |      |       |             |              |   | N                 | N                 | Ν                  | N               | Y                 | Y                 | Y                  | Y               | (5350-8i or<br>9350-8i)   |
| 24-3   | 1 or 2 |              |            |      |       |             |              |   | Ν                 | Ν                 | Ν                  | Ν               | Υ                 | Υ                 | Y                  | Υ               | 4350-8i   |
| 24-4   | 1 or 2 |              |            |      |       |             |              |   | Ν                 | N                 | Ν                  | Ν               | Y                 | Y                 | Y                  | Y               | (940-8i or 540-<br>8i)  |
| 24-5   | 1 or 2 |              |            |      |       |             |              |   | Ν                 | Ν                 | Ν                  | Ν               | Υ                 | Υ                 | Y                  | Υ               | 440-8i  |
| 24-6   | 2 only |              |            |      |       |             |              |   | N                 | N                 | Ν                  | N               | Y                 | Y                 | Y                  | Y               | (5350-8i CFF or<br>9350-8i CFF or<br>9350-16i CFF)                  |
| 24-7   | 2 only |              |            |      |       |             |              |   | Ν                 | Ν                 | Ν                  | Ν               | Υ                 | Y                 | Υ                  | Y               | 940-16i CFF   |
| 24-8   | 2 only |              |            |      |       |             |              |   | Ν                 | Ν                 | Ν                  | Ν               | Υ                 | Υ                 | Υ                  | Υ               | 440-16i CFF   |
| 24-9   | 1 only |              |            |      |       |             |              |   | N                 | N                 | N                  | N               | Y                 | Y                 | Y                  | Y               | (5350-8i CFF or<br>9350-8i CFF or<br>9350-16i CFF)                  |
| 25-1   | 2 only | 0            | 0          | 0    | 0     | 0           | 0            | 16xEDSFF<br>(B981)  | Y                 | Y                 | Y                  | Y               | Ν                 | N                 | Ν                  | Ν               | Retimer + OB<br>NVMe  |
| 26-1   | 1 or 2 | 4            | 0          | 0    | 0     | 0           | 0            | 4x2.5"  | Ν                 | Ν                 | Ν                  | Ν               | Υ                 | Υ                 | Y                  | Υ               | OB SATA   |
| 26-2   | 1 or 2 |              |            |      |       |             |              | SAS/SATA<br>(BCGB)  | Ν                 | N                 | Ν                  | N               | Y                 | Y                 | Y                  | Y               | (5350-8i or<br>9350-8i)   |
| 26-3   | 1 or 2 |              |            |      |       |             |              |   | Ν                 | Ν                 | Ν                  | Ν               | Υ                 | Υ                 | Y                  | Y               | 4350-8i   |
| 26-4   | 1 or 2 |              |            |      |       |             |              |   | N                 | N                 | Ν                  | N               | Y                 | Y                 | Y                  | Y               | (940-8i or 540-<br>8i)  |
| 26-5   | 1 or 2 |              |            |      |       |             |              |   | Ν                 | Ν                 | Ν                  | Ν               | Y                 | Y                 | Y                  | Υ               | 440-8i  |
| 27-1   | 1 or 2 | 4            | 0          | 0    | 0     | 0           | 0            | 4x2.5"<br>SAS/SATA  | Y                 | Y                 | Y                  | Y               | Ν                 |                   | Ν                  |                 | OB SATA   |
| 27-2   | 1 or 2 |              |            |      |       |             |              | (BCGB)  | Y                 | Y                 | Y                  | Y               | Ν                 | Ν                 | N                  | Ν               | (5350-8i or<br>9350-8i)   |
| 27-3   | 1 or 2 |              |            |      |       |             |              |   | Y                 | Y                 | Y                  | Y               | Ν                 |                   | Ν                  |                 | 4350-8i   |
| 27-4   | 1 or 2 |              |            |      |       |             |              |   | Y                 | Y                 | Y                  | Y               | Ν                 | N                 | Ν                  | Ν               | (940-8i or 540-<br>8i)  |
| 27-5   | 1 or 2 |              |            |      |       |             |              |   | Y                 | Y                 | Y                  | Y               | Ν                 |                   | Ν                  |                 | 440-8i  |
| 28-1   | 2 only | 0            | 0          | 10   | 0     | 0           | 0            | 10x2.5" NVMe<br>G4 (BCQQ)   | Y                 | Y                 | Y                  | Y               | Ν                 | N                 | Ν                  | Ν               | OB NVMe   |
| 28-3   | 2 only | 0            | 0          | 10   | 0     | 0           | 2            | Front: 10x2.5"<br>NVMe G4<br>(BCQQ); Rear:<br>2x 2.5" NVMe<br>G4 (BDY6) | Y                 | Y                 | Y                  | Y               | Z                 | Z                 | Z                  | Ν               | Front: OB<br>NVMe; Rear:<br>OB NVMe                                 |
| 28-4   | 2 only | 0            | 0          | 10   | 0     | 0           | 0            | 10x2.5" NVMe<br>G4 (BCQQ)   | N                 | N                 | Ν                  | N               | Y                 | Y                 | Y                  | Y               | OB NVMe   |

|        |      | Front        |            |      |       | Rear        |              |            | M.                | .2                |                    |                 | 7m                | ۱m                |                    |         |                       |
|--------|------|--------------|------------|------|-------|-------------|--------------|------------|-------------------|-------------------|--------------------|-----------------|-------------------|-------------------|--------------------|---------|-----------------------|
| Config | CPUs | SAS/<br>SATA | Any<br>Bay | NVMe | EDSFF | 2.5"<br>SAS | 2.5"<br>NVMe | Backplanes | M.2 + VROC (SATA) | M.2 + VROC (NVMe) | M.2 + RAID adapter | M.2 RAID (NVMe) | 7mm + VROC (SATA) | 7mm + VROC (NVMe) | 7mm + RAID adapter | RAID (N | Supported controllers |

| 29-1  | 1 or 2 | 0  | 8 | 0 | 0 | 0 | 0 | 10x2.5"<br>AnyBay G4<br>(BB3T) (8 bays<br>max)                             | Y | Y | Y | Y | N | N | N | N | 940-8i Tri-mode                             |
|-------|--------|----|---|---|---|---|---|--|---|---|---|---|---|---|---|---|---|
| 31-1  | 2 only | 0  | 0 | 4 | 0 | 0 | 0 | 4x2.5" NVMe<br>G4 (BPC9)   | Y | Y | Y | Y | Ν | N | N | Ν | OB NVMe                                     |
| 31-2  | 2 only | 0  | 0 | 4 | 0 | 2 | 0 | Front: 4x2.5"<br>NVMe G4<br>(BPC9); Rear:<br>2x 2.5"<br>SAS/SATA<br>(B8MY) | Y | Y | Y | Y | N | N | N | N | Front: OB<br>NVMe; Rear:<br>OB SATA         |
| 31-3  | 2 only | 0  | 0 | 4 | 0 | 0 | 0 | 4x2.5" NVMe<br>G4 (BPC9)   | Ν | N | Ν | Ν | Y | Y | Y | Y | OB NVMe                                     |
| 31-4  | 2 only | 0  | 0 | 4 | 0 | 0 | 2 | Front: 4x2.5"<br>NVMe G4<br>(BPC9); Rear:<br>2x 2.5" NVMe<br>G4 (BDY6)     | Y | Y | Y | Y | N | Z | Ν | N | Front: OB<br>NVMe; Rear:<br>OB NVMe         |
| 31A-1 | 1 only | 0  | 0 | 4 | 0 | 0 | 0 | 4x2.5" NVMe<br>G4 (BPC9)   | Y | Ν | Y | Y | Ν | N | N | Ν | OB NVMe                                     |
| 31A-2 | 1 only | 0  | 0 | 4 | 0 | 2 | 0 | Front: 4x2.5"<br>NVMe G4<br>(BPC9); Rear:<br>2x 2.5"<br>SAS/SATA<br>(B8MY) | Y | N | Y | Y | N | N | N | N | Front: OB<br>NVMe; <b>Rear</b> :<br>OB SATA |
| 31A-3 | 1 only | 0  | 0 | 4 | 0 | 0 | 0 | 4x2.5" NVMe  | Ν | Ν | Ν | Ν | Υ | Ν | Y | Y | OB NVMe                                     |
| 31A-4 | 1 only |    |   |   |   |   |   | G4 (BPC9)  | Y | Y | Υ | Υ | Ν | Ν | Ν | Ν | Retimer                                     |
| 31A-5 | 1 only |    |   |   |   |   |   |  | Y | Y | Υ | Υ | Ν | Ν | Ν | Ν | Retimer                                     |
| 32-1  | 1 or 2 | 10 | 0 | 0 | 0 | 0 | 0 | 10x SAS/SATA   | Ν | Ν | Ν | Ν | Ν | Ν | Ν | Ν | OB SATA                                     |
| 32-2  | 1 or 2 |    |   |   |   |   |   | (BHU8)   | Ν | Ν | Ν | Ν | Ν | Ν | Ν | Ν | (5350-16i or<br>9350-16i)                   |
| 32-3  | 1 or 2 |    |   |   |   |   |   |  | Ν | Ν | Ν | Ν | Ν | Ν | Ν | Ν | 4350-16i                                    |
| 32-4  | 1 or 2 |    |   |   |   |   |   |  | Ν | Ν | Z | Z | Ν | Z | N | Ν | (540-16i or 940-<br>16i)                    |
| 32-5  | 1 or 2 |    |   |   |   |   |   |  | Ν | Ν | Ν | Ν | Ν | Ν | Ν | Ν | 440-16i                                     |
| 32A-1 | 1 or 2 | 10 | 0 | 0 | 0 | 0 | 0 | 10x SAS/SATA   | Ν | Ν | Ν | Ν | Υ | Υ | Υ | Y | OB SATA                                     |
| 32A-2 | 1 or 2 |    |   |   |   |   |   | (BHU8)   | Ν | N | Ν | Ν | Y | Y | Y | Y | (5350-16i or<br>9350-16i)                   |
| 32A-3 | 1 or 2 |    |   |   |   |   |   |  | Ν | Ν | Ν | Ν | Υ | Υ | Υ | Υ | 4350-16i                                    |
| 32A-4 | 1 or 2 |    |   |   |   |   |   |  | Ν | Ν | Ν | Ν | Y | Y | Y | Y | (540-16i or 940-<br>16i)                    |
| 32A-5 | 1 or 2 |    |   |   |   |   |   |  | Ν | Ν | Ν | Ν | Υ | Υ | Υ | Υ | 440-16i                                     |
|       |        |    |   |   |   |   |   |  |   |   |   |   |   |   |   |   |   |

|        |        | Front        |            |      |       | Rear        |              |                            | М.                | 2                 |                    |                 | 7n                | nm                |                    |                 |   |
|--------|--------|--------------|------------|------|-------|-------------|--------------|----------------------------|-------------------|-------------------|--------------------|-----------------|-------------------|-------------------|--------------------|-----------------|---|
| Config | CPUs   | SAS/<br>SATA | Any<br>Bay | NVMe | EDSFF | 2.5"<br>SAS | 2.5"<br>NVMe | Backplanes                 | M.2 + VROC (SATA) | M.2 + VROC (NVMe) | M.2 + RAID adapter | M.2 RAID (NVMe) | 7mm + VROC (SATA) | 7mm + VROC (NVMe) | 7mm + RAID adapter | 7mm RAID (NVMe) | Supported controllers   |
| 33-1   | 1 or 2 | 6            | 4          | 0    | 0     | 0           | 0            | 6xSAS/SATA +<br>4xAnyBay   | Ν                 | Ν                 | Ν                  | N               | Ν                 | Ν                 | Ν                  | Ν               | OB SATA + OB<br>NVMe  |
| 33-2   | 1 or 2 |              |            |      |       |             |              | G4(B8MX)                   | N                 | N                 | N                  | N               | N                 | N                 | N                  | N               | (9350-16i or<br>4350-16i) + OB<br>NVMe  |
| 33-3   | 1 or 2 |              |            |      |       |             |              |                            | N                 | N                 | N                  | N               | N                 | N                 | N                  | N               | (940-16i or 540-<br>16i or 440-16i) +<br>OB NVMe                                      |
| 33A-1  | 1 or 2 | 6            | 4          | 0    | 0     | 0           | 0            | 6xSAS/SATA +<br>4xAnyBay   | Ν                 | Ν                 | Ν                  | N               | Y                 | Y*                | Y                  | Y               | OB SATA + OB<br>NVMe  |
| 33A-2  | 1 or 2 |              |            |      |       |             |              | G4(B8MX)                   | N                 | N                 | N                  | N               | Y                 | Y*                | Y                  | Y               | (9350-16i or<br>4350-16i) + OB<br>NVMe  |
| 33A-3  | 1 or 2 |              |            |      |       |             |              |                            | N                 | Ν                 | Ν                  | N               | Y                 | Y*                | Y                  | Y               | (940-16i or 540-<br>16i or 440-16i) +<br>OB NVMe                                      |
| 34-1   | 1 or 2 | 6            | 2          | 2    | 0     | 0           | 0            | 6xSAS/SATA +<br>2xAnyBay + | Ν                 | Ν                 | Ν                  | N               | Ν                 | Ν                 | Ν                  | Ν               | OB SATA + OB<br>NVMe  |
| 34-2   | 1 or 2 |              |            |      |       |             |              | 2xNVMe G4<br>(BCQP)        | N                 | N                 | N                  | N               | N                 | N                 | N                  | Ν               | (5350-8i or<br>9350-8i or 9350-<br>16i or 4350-8i or<br>4350-16i) + OB<br>NVMe        |
| 34-3   | 1 or 2 |              |            |      |       |             |              |                            | N                 | N                 | Ν                  | Ν               | Ν                 | N                 | Ν                  | Ν               | (940-8i or 940-<br>16i or 540-8i or<br>540-16i or 440-<br>8i or 440-16i) +<br>OB NVMe |
| 34A-1  | 1 or 2 | 6            | 2          | 2    | 0     | 0           | 0            | 6xSAS/SATA +<br>2xAnyBay + | Ν                 | Ν                 | Ν                  | N               | Y                 | Y*                | Y                  | Y               | OB SATA + OB<br>NVMe  |
| 34A-2  | 1 or 2 |              |            |      |       |             |              | 2xNVMe G4<br>(BCQP)        | N                 | N                 | N                  | N               | Y                 | Y*                | Y                  | Y               | (5350-8i or<br>9350-8i or 9350-<br>16i or 4350-8i or<br>4350-16i) + OB<br>NVMe        |
| 34A-3  | 1 or 2 |              |            |      |       |             |              |                            | N                 | Z                 | N                  | N               | Y                 | Υ*                | Y                  | Y               | (940-8i or 940-<br>16i or 540-8i or<br>540-16i or 440-<br>8i or 440-16i) +<br>OB NVMe |
| 35-1   | 1 or 2 | 8            | 0          | 0    | 0     | 0           | 0            | 8x2.5"                     | Ν                 | Ν                 | Ν                  |                 |                   |                   |                    | Ν               | OB SATA   |
| 35-2   | 1 or 2 |              |            |      |       |             |              | SAS/SATA<br>(B8N0)         | Ν                 | N                 | Ν                  | N               | Ν                 | N                 | Ν                  | Ν               | (5350-8i or<br>9350-8i)   |
| 35-3   | 1 or 2 |              |            |      |       |             |              |                            | Ν                 | Ν                 | Ν                  |                 |                   |                   | Ν                  |                 | 4350-8i   |
| 35-4   | 1 or 2 |              |            |      |       |             |              |                            | Ν                 | N                 | Ν                  |                 | Ν                 | N                 |                    |                 | (940-8i or 540-<br>8i)  |
| 35-5   | 1 or 2 |              |            |      |       |             |              |                            | Ν                 | Ν                 | Ν                  | Ν               | Ν                 | Ν                 | Ν                  | Ν               | 440-8i  |
|        |        |              |            |      |       |             |              |                            |                   |                   |                    |                 |                   |                   |                    |                 |   |

|        |        | Front        |            |      |       | Rear        |              |   | М.                | 2                 |                    |                 | 7n                | nm                |                    |                 |  |
|--------|--------|--------------|------------|------|-------|-------------|--------------|---|-------------------|-------------------|--------------------|-----------------|-------------------|-------------------|--------------------|-----------------|--|
| Config | CPUs   | SAS/<br>SATA | Any<br>Bay | NVMe | EDSFF | 2.5"<br>SAS | 2.5"<br>NVMe | Backplanes                                | M.2 + VROC (SATA) | M.2 + VROC (NVMe) | M.2 + RAID adapter | M.2 RAID (NVMe) | 7mm + VROC (SATA) | 7mm + VROC (NVMe) | 7mm + RAID adapter | 7mm RAID (NVMe) | Supported controllers  |
| 35A-1  | 1 or 2 | 8            | 0          | 0    | 0     | 0           | 0            | 8x2.5"                                    | Ν                 | Ν                 | Ν                  | Ν               | Υ                 | Υ                 | Υ                  | Υ               | OB SATA  |
| 35A-2  | 1 or 2 |              |            |      |       |             |              | SAS/SATA<br>(B8N0)                        | Ν                 | Ν                 | Ν                  | Ν               | Y                 | Y                 | Y                  | Y               | (5350-8i or<br>9350-8i)  |
| 35A-3  | 1 or 2 |              |            |      |       |             |              |   | Ν                 | Ν                 | Ν                  | Ν               | Υ                 | Υ                 | Υ                  | Υ               | 4350-8i  |
| 35A-4  | 1 or 2 |              |            |      |       |             |              |   | Ν                 | Ν                 | Z                  | Z               | Y                 | Y                 | Y                  | Y               | (940-8i or 540-<br>8i)   |
| 35A-5  | 1 or 2 |              |            |      |       |             |              |   | Ν                 | Ν                 | Ν                  | Ν               | Υ                 | Υ                 | Υ                  | Υ               | 440-8i   |
| 36-1   | 2 only | 0            | 0          | 10   | 0     | 0           | 0            | 10x2.5" NVMe<br>G4 (BCQQ)                 | Ν                 | Z                 | Ν                  | Ν               | Ν                 | N                 | Ν                  | Ν               | OB NVMe + OB<br>NVMe   |
| 36A-1  | 2 only | 0            | 0          | 10   | 0     | 0           | 0            | 10x2.5" NVMe<br>G4 (BCQQ)                 | Ν                 | N                 | Ν                  | Ν               | Y                 | Y                 | Y                  | Y               | OB NVMe + OB<br>NVMe   |
| 37-1   | 1 only | 0            | 0          | 8    | 0     | 0           | 0            | 10x2.5" NVMe<br>G4 (BCQQ) (8<br>bays max) | N                 | Z                 | Ν                  | Ν               | N                 | Ν                 | N                  | N               | Retimer + OB<br>NVMe   |
| 37A-1  | 1 only | 0            | 0          | 8    | 0     | 0           | 0            | 10x2.5" NVMe<br>G4 (BCQQ) (8<br>bays max) | N                 | Ν                 | N                  | Ν               | Y                 | N                 | Y                  | Y               | Retimer + OB<br>NVMe   |
| 38-1   | 2 only | 0            | 0          | 10   | 0     | 0           | 0            | 10x2.5" NVMe<br>G5 (BRQX)                 | Ν                 | N                 | Ν                  | Ν               | Ν                 | N                 | Ν                  | Ν               | OB NVMe  |
| 38A-1  | 2 only | 0            | 0          | 10   | 0     | 0           | 0            | 10x2.5" NVMe<br>G5 (BRQX)                 | Ν                 | Ν                 | Ν                  | Ν               | Y                 | Y                 | Y                  | Y               | OB NVMe  |
| 39-1   | 1 only | 0            | 0          | 8    | 0     | 0           | 0            | 10x2.5" NVMe<br>G5 (BRQX) (8<br>bays max) | N                 | Ν                 | N                  | N               | N                 | N                 | N                  | N               | Retimer G5 +<br>OB NVMe  |
| 39A-1  | 1 only | 0            | 0          | 8    | 0     | 0           | 0            | 10x2.5" NVMe<br>G5 (BRQX) (8<br>bays max) | N                 | Ν                 | N                  | N               | Y                 | N                 | Y                  | Y               | Retimer G5 +<br>OB NVMe  |
| 40-1   | 1 or 2 | 6            | 4          | 0    | 0     | 0           | 0            | 6xSAS/SATA +<br>4xAnyBay G5               | Ν                 | N                 | Ν                  | Ν               | Ν                 | Ν                 | Ν                  | Ν               | OB SATA + OB<br>NVMe   |
| 40-2   | 1 or 2 |              |            |      |       |             |              | (BRQY)                                    | N                 | Ν                 | N                  | N               | N                 | N                 | N                  | N               | (9350-16i or<br>4350-16i) + OB<br>NVMe   |
| 40-3   | 1 or 2 |              |            |      |       |             |              |   | N                 | Ν                 | N                  | N               | N                 | N                 | N                  | N               | (940-16i or 540-<br>16i or 440-16i) +<br>OB NVMe                               |
| 40-4   | 1 or 2 | 6            | 2          | 2    | 0     | 0           | 0            | 6xSAS/SATA +<br>2xAnyBay +                | Ν                 | N                 | Ν                  | Ν               | Ν                 | N                 | Ν                  | Ν               | OB SATA + OB<br>NVMe   |
| 40-5   | 1 or 2 |              |            |      |       |             |              | 2xNVMe G5<br>(BU1W)                       | N                 | N                 | N                  | N               | N                 |                   |                    | N               | (5350-8i or<br>9350-8i or 9350-<br>16i or 4350-8i or<br>4350-16i) + OB<br>NVMe |
| 40A-1  | 1 or 2 | 6            | 4          | 0    | 0     | 0           | 0            | 6xSAS/SATA +<br>4xAnyBay G5               | Ν                 | N                 | Ν                  | Ν               | Y                 | Y*                | Y                  | Y               | OB SATA + OB<br>NVMe   |
| 40A-2  | 1 or 2 |              |            |      |       |             |              | (BRQY)                                    | N                 | N                 | N                  | Ν               | Y                 | Y*                | Y                  | Y               | (9350-16i or<br>4350-16i) + OB<br>NVMe   |

|        |        | Front        |            |      |       | Rear        |              |  | М.                | 2                 |                    |                 | 7n                | nm                |                    |                 |   |
|--------|--------|--------------|------------|------|-------|-------------|--------------|--|-------------------|-------------------|--------------------|-----------------|-------------------|-------------------|--------------------|-----------------|---|
| Config | CPUs   | SAS/<br>SATA | Any<br>Bay | NVMe | EDSFF | 2.5"<br>SAS | 2.5"<br>NVMe | Backplanes                                   | M.2 + VROC (SATA) | M.2 + VROC (NVMe) | M.2 + RAID adapter | M.2 RAID (NVMe) | 7mm + VROC (SATA) | 7mm + VROC (NVMe) | 7mm + RAID adapter | 7mm RAID (NVMe) | Supported<br>controllers  |
| 40A-3  | 1 or 2 |              |            |      |       |             |              |  | N                 | N                 | N                  | N               | Y                 | Y*                | Y                  | Y               | (940-16i or 540-<br>16i or 440-16i) +<br>OB NVMe                                      |
| 40A-4  | 1 or 2 | 6            | 2          | 2    | 0     | 0           | 0            | 6xSAS/SATA +<br>2xAnyBay +                   | Ν                 | Ν                 | N                  | Ν               | Y                 | Y*                | Y                  | Y               | OB SATA + OB<br>NVMe  |
| 40A-5  | 1 or 2 |              |            |      |       |             |              | 2xNVMe G5<br>(BU1W)                          | N                 | Ν                 | Ν                  | Ν               | Y                 | Y*                | Y                  | Y               | (5350-8i or<br>9350-8i or 9350-<br>16i or 4350-8i or<br>4350-16i) + OB<br>NVMe        |
| 40A-6  | 1 or 2 |              |            |      |       |             |              |  | N                 | Z                 | N                  | Ν               | Y                 | Y*                | Y                  | Y               | (940-8i or 940-<br>16i or 540-8i or<br>540-16i or 440-<br>8i or 440-16i) +<br>OB NVMe |
| 41-1   | 2 only | 0            | 10         | 0    | 0     | 0           | 0            | 10x2.5"<br>AnyBay G5                         | Y                 | Y                 | Y                  | Y               | Ν                 | Ν                 | Ν                  | Ν               | OB SATA + OB<br>NVMe  |
| 41-2   | 2 only |              |            |      |       |             |              | (BLKC)                                       | Y                 | Y                 | Y                  | Y               | N                 | Ν                 | Ν                  | N               | (5350-16i or<br>9350-16i) + OB<br>NVMe  |
| 41-3   | 2 only |              |            |      |       |             |              |  | Y                 | Y                 | Y                  | Y               | Ν                 | Ν                 | Ν                  | Ν               | 4350-16i + OB<br>NVMe   |
| 41-4   | 2 only |              |            |      |       |             |              |  | Y                 | Y                 | Y                  | Y               | Ν                 | N                 | Ν                  | Ν               | (940-16i or 540-<br>16i) + OB NVMe  |
| 41-5   | 2 only |              |            |      |       |             |              |  | Y                 | Y                 | Y                  | Y               | Ν                 | N                 | Ν                  | Ν               | 440-16i + OB<br>NVMe  |
| 41A-1  | 2 only | 0            | 10         | 0    | 0     | 0           | 0            | 10x2.5"<br>AnyBay G5                         | Ν                 | N                 | Ν                  | Ν               | Y                 | Y                 | Y                  | Y               | OB SATA + OB<br>NVMe  |
| 41A-2  | 2 only |              |            |      |       |             |              | (BLKC)                                       | N                 | Ν                 | N                  | N               | Y                 | Y                 | Y                  | Y               | (5350-16i or<br>9350-16i) + OB<br>NVMe  |
| 41A-3  | 2 only |              |            |      |       |             |              |  | Ν                 | N                 | Ν                  | Ν               | Y                 | Y                 | Y                  | Y               | 4350-16i + OB<br>NVMe   |
| 41A-4  | 2 only |              |            |      |       |             |              |  | Ν                 | N                 | Ν                  | Ν               | Y                 | Y                 | Y                  | Y               | (940-16i or 540-<br>16i) + OB NVMe  |
| 41A-5  | 2 only |              |            |      |       |             |              |  | Ν                 | N                 | N                  | Ν               | Y                 | Y                 | Y                  | Y               | 440-16i + OB<br>NVMe  |
| 41B-1  | 2 only | 0            | 10         | 0    | 0     | 0           | 2            | Front: 10x2.5"<br>AnyBay G5<br>(BLKC); Rear: | Y                 | Y                 | Y                  | Y               | N                 | Ν                 | Ν                  | N               | Front: OB SATA<br>+ OB NVMe;<br>Rear: OB NVMe   |
| 41B-2  | 2 only |              |            |      |       |             |              | 2x 2.5" NVMe<br>G4 (BDY6)                    | Y                 | Y                 | Y                  | Y               | N                 |                   | N                  | N               | Front: (5350-16i<br>or 9350-16i) +<br>OB NVMe;<br>Rear: OB NVMe                       |
| 41B-3  | 2 only |              |            |      |       |             |              |  | Y                 | Y                 | Y                  | Y               | N                 | N                 | N                  | N               | <b>Front</b> : 4350-16i<br>+ OB NVMe;<br><b>Rear</b> : OB NVMe                        |
|        |        |              |            |      |       |             |              |  |                   |                   |                    |                 |                   |                   |                    |                 |   |

|        |        | Front        |            |      |       | Rear        |              |  | М.                | 2                 |                    |                 | 7n                | nm                |                    |                 |   |
|--------|--------|--------------|------------|------|-------|-------------|--------------|--|-------------------|-------------------|--------------------|-----------------|-------------------|-------------------|--------------------|-----------------|---|
| Config | CPUs   | SAS/<br>SATA | Any<br>Bay | NVMe | EDSFF | 2.5"<br>SAS | 2.5"<br>NVMe | Backplanes   | M.2 + VROC (SATA) | M.2 + VROC (NVMe) | M.2 + RAID adapter | M.2 RAID (NVMe) | 7mm + VROC (SATA) | 7mm + VROC (NVMe) | 7mm + RAID adapter | 7mm RAID (NVMe) | Supported<br>controllers  |
| 41B-4  | 2 only |              |            |      |       |             |              |  | Y                 | Y                 | Y                  | Y               | Ν                 | Z                 | Ν                  | Ν               | Front: (940-16i<br>or 540-16i) + OB<br>NVMe; <b>Rear</b> :<br>OB NVMe |
| 41B-5  | 2 only |              |            |      |       |             |              |  | Y                 | Y                 | Y                  | Y               | Ν                 | Ν                 | Ν                  | Ν               | Front: 440-16i;<br>Rear: OB NVMe                                      |
| 42-1   | 2 only | 6            | 4          | 0    | 0     | 0           | 0            | 6xSAS/SATA +<br>4xAnyBay G5                            | Y                 | Y                 | Y                  | Y               | Ν                 | N                 | Ν                  | Ν               | 9350-16i CFF +<br>OB NVMe   |
| 42-2   | 2 only |              |            |      |       |             |              | (BRQY)   | Y                 | Y                 | Y                  | Y               | Ν                 | N                 | Ν                  | Ν               | 940-16i CFF +<br>OB NVMe  |
| 42-3   | 2 only |              |            |      |       |             |              |  | Y                 | Y                 | Y                  | Y               | Ν                 | N                 | Ν                  | Ν               | 440-16i CFF +<br>OB NVMe  |
| 42-4   | 1 or 2 |              |            |      |       |             |              |  | Y                 | Y*                | Y                  | Y               | Ν                 | N                 | Ν                  | Ν               | 9350-16i + OB<br>NVMe   |
| 42-5   | 1 or 2 |              |            |      |       |             |              |  | Y                 | Y*                | Y                  | Y               | Ν                 | Ν                 | Ν                  | Ν               | (940-16i or 540-<br>16i) + OB NVMe                                    |
| 42-6   | 1 or 2 |              |            |      |       |             |              |  | Y                 | Y*                | Y                  | Y               | Ν                 | Z                 | Ν                  | Ν               | 4350-16i + OB<br>NVMe   |
| 42-7   | 1 or 2 |              |            |      |       |             |              |  | Y                 | Y*                | Y                  | Y               | Ν                 | Z                 | Ν                  | Ν               | 440-16i + OB<br>NVMe  |
| 42-8   | 1 or 2 |              |            |      |       |             |              |  | Y                 | Y*                | Y                  | Y               | Z                 | Z                 | Z                  | Ν               | OB SATA + OB<br>NVMe  |
| 42A-1  | 2 only | 6            | 4          | 0    | 0     | 0           | 0            | 6xSAS/SATA +<br>4xAnyBay G5                            | Ν                 | Z                 | Ν                  | Ν               | Y                 | Y                 | Y                  | Y               | 9350-16i CFF +<br>OB NVMe   |
| 42A-2  | 2 only |              |            |      |       |             |              | (BRQY)   | Ν                 | N                 | Ν                  | N               | Y                 | Y                 | Y                  | Y               | 940-16i CFF +<br>OB NVMe  |
| 42A-3  | 2 only |              |            |      |       |             |              |  | Ν                 | N                 | Ν                  | N               | Y                 | Y                 | Y                  | Y               | 440-16i CFF +<br>OB NVMe  |
| 42A-4  | 1 or 2 |              |            |      |       |             |              |  | Ν                 | N                 | Ν                  | N               | Y                 | Y*                |                    |                 | 9350-16i + OB<br>NVMe   |
| 42A-5  | 1 or 2 |              |            |      |       |             |              |  | Ν                 | N                 |                    | N               | Y                 |                   | Y                  |                 | (940-16i or 540-<br>16i) + OB NVMe                                    |
| 42A-6  | 1 or 2 |              |            |      |       |             |              |  | Ν                 | N                 | Ν                  |                 | Y                 |                   | Y                  |                 | 4350-16i + OB<br>NVMe   |
| 42A-7  | 1 or 2 |              |            |      |       |             |              |  | Ν                 | N                 | Ν                  |                 | Y                 |                   |                    |                 | 440-16i + OB<br>NVMe  |
| 42A-8  | 1 or 2 |              |            |      |       |             |              |  | Ν                 | N                 | Ν                  | N               | Y                 | Y*                | Y                  | Y               | OB SATA + OB<br>NVMe  |
| 42B-1  | 2 only | 6            | 4          | 0    | 0     | 2           | 0            | Front:<br>6xSAS/SATA +<br>4xAnyBay G5<br>(BRQY); Rear: | Y                 | Y                 | Y                  | Y               | Z                 | Z                 | Z                  | N               | Front: 9350-16i<br>CFF + OB<br>NVMe; <b>Rear</b> :<br>9350-16i CFF    |
| 42B-2  | 2 only |              |            |      |       |             |              | 2x 2.5"<br>SAS/SATA<br>(B8MY)                          | Y                 | Y                 | Y                  | Y               | N                 | N                 | Ν                  | N               | Front: 940-16i<br>CFF + OB<br>NVMe; <b>Rear</b> :<br>940-16i CFF      |
| _      |        |              |            |      |       |             |              |  |                   | _                 | _                  | _               | _                 | _                 | _                  | _               |   |

|        |        | Front        |            |      |       | Rear        |              |  | М.                | 2                 |                    |                 | 7n | nm                |                    |                 |  |
|--------|--------|--------------|------------|------|-------|-------------|--------------|--|-------------------|-------------------|--------------------|-----------------|----|-------------------|--------------------|-----------------|--|
| Config | CPUs   | SAS/<br>SATA | Any<br>Bay | NVMe | EDSFF | 2.5"<br>SAS | 2.5"<br>NVMe | Backplanes   | M.2 + VROC (SATA) | M.2 + VROC (NVMe) | M.2 + RAID adapter | M.2 RAID (NVMe) | 2  | 7mm + VROC (NVMe) | 7mm + RAID adapter | 7mm RAID (NVMe) | Supported<br>controllers   |
| 42B-3  | 2 only |              |            |      |       |             |              |  | Y                 | Y                 | Y                  | Y               | N  | N                 | N                  | N               | Front: 440-16i<br>CFF + OB<br>NVMe; <b>Rear</b> :<br>440-16i CFF                       |
| 42B-4  | 1 or 2 |              |            |      |       |             |              |  | Y                 | Y*                | Y                  | Y               | N  | Ν                 | Ν                  | Ν               | Front: 9350-16i<br>+ OB NVMe;<br>Rear: 9350-16i  |
| 42B-5  | 1 or 2 |              |            |      |       |             |              |  | Y                 | Y*                | Y                  | Y               | N  | N                 | Ν                  | N               | Front: (940-16i<br>or 540-16i) + OB<br>NVMe; <b>Rear</b> :<br>(940-16i or 540-<br>16i) |
| 42B-6  | 1 or 2 |              |            |      |       |             |              |  | Y                 | Y*                | Y                  | Y               | N  | Ν                 | N                  | N               | Front: 4350-16i<br>+ OB NVMe;<br>Rear: 4350-16i  |
| 42B-7  | 1 or 2 |              |            |      |       |             |              |  | Y                 | Y*                | Y                  | Y               | N  | Ν                 | N                  | N               | <b>Front</b> : 440-16i +<br>OB NVMe;<br><b>Rear</b> : 440-16i                          |
| 42C-1  | 2 only | 6            | 4          | 0    | 0     | 0           | 2            | Front:<br>6xSAS/SATA +<br>4xAnyBay G5<br>(BRQY); <b>Rear</b> : | Y                 | Y                 | Y                  | Y               | N  | N                 | N                  | N               | Front: 9350-16i<br>CFF + OB<br>NVMe; Rear:<br>OB NVMe                                  |
| 42C-2  | 2 only |              |            |      |       |             |              | 2x 2.5" NVMe<br>G4 (BDY6)                                      | Y                 | Y                 | Y                  | Y               | N  | N                 | N                  | Ν               | Front: 940-16i<br>CFF + OB<br>NVMe; Rear:<br>OB NVMe                                   |
| 42C-3  | 2 only |              |            |      |       |             |              |  | Y                 | Y                 | Y                  | Y               | N  | N                 | Ν                  | Z               | Front: 440-16i<br>CFF + OB<br>NVMe; Rear:<br>OB NVMe                                   |
| 42C-4  | 2 only |              |            |      |       |             |              |  | Y                 | Y                 | Y                  | Y               | N  | Ν                 | Ν                  | Ν               | Front: 9350-16i<br>+ OB NVMe;<br>Rear: OB NVMe   |
| 42C-5  | 2 only |              |            |      |       |             |              |  | Y                 | Y                 | Y                  | Y               | Ν  | N                 | N                  | N               | Front: (940-16i<br>or 540-16i) + OB<br>NVMe; <b>Rear</b> :<br>OB NVMe                  |
| 42C-6  | 2 only |              |            |      |       |             |              |  | Y                 | Y                 | Y                  | Y               | N  | N                 | N                  | N               | Front: 4350-16i<br>+ OB NVMe;<br>Rear: OB NVMe   |
| 42C-7  | 2 only |              |            |      |       |             |              |  | Y                 | Y                 | Y                  | Y               | N  | Ν                 | N                  | N               | Front: 440-16i +<br>OB NVMe;<br>Rear: OB NVMe  |
| 42C-8  | 2 only |              |            |      |       |             |              |  | Y                 | Y                 | Y                  | Y               | N  | Ν                 | N                  | N               | Front: OB SATA<br>+ OB NVMe;<br>Rear: OB NVMe  |
| 43-1   | 1 or 2 | 6            | 2          | 2    | 0     | 0           | 0            | 6xSAS/SATA +<br>2xAnyBay +<br>2xNVMe G5<br>(BU1W)              | Y                 | Y*                | Y                  | Y               | Ν  | N                 | N                  | N               | (5350-8i or<br>9350-8i or 9350-<br>16i) + OB NVMe                                      |

|        |        | Front        |            |      |       | Rear        |              |   | М.                | 2                 |                    |                 | 7n                | nm                |                    |                 |   |
|--------|--------|--------------|------------|------|-------|-------------|--------------|---|-------------------|-------------------|--------------------|-----------------|-------------------|-------------------|--------------------|-----------------|---|
| Config | CPUs   | SAS/<br>SATA | Any<br>Bay | NVMe | EDSFF | 2.5"<br>SAS | 2.5"<br>NVMe | Backplanes                              | M.2 + VROC (SATA) | M.2 + VROC (NVMe) | M.2 + RAID adapter | M.2 RAID (NVMe) | 7mm + VROC (SATA) | 7mm + VROC (NVMe) | 7mm + RAID adapter | 7mm RAID (NVMe) | Supported controllers   |
| 43-2   | 1 or 2 |              |            |      |       |             |              |   | Y                 | Y*                | Y                  | Y               | Ν                 | N                 | N                  | Ν               | (940-8i or 940-<br>16i or 540-8i or<br>540-16i) + OB<br>NVMe    |
| 43-3   | 1 or 2 |              |            |      |       |             |              |   | Y                 | Y*                | Y                  | Y               | N                 | Z                 | N                  | Ν               | (4350-8i or<br>4350-16i) + OB<br>NVMe                           |
| 43-4   | 1 or 2 |              |            |      |       |             |              |   | Y                 | Y*                | Y                  | Y               | Ν                 | Ν                 | Ν                  | Z               | (440-8i or 440-<br>16i) + OB NVMe                               |
| 43-5   | 1 or 2 |              |            |      |       |             |              |   | Y                 | Y*                | Y                  | Y               | Ν                 | N                 | Ν                  | Ν               | OB SATA + OB<br>NVMe  |
| 43-6   | 2 only |              |            |      |       |             |              |   | Y                 | Y                 | Y                  | Y               | Ν                 | Z                 | N                  | Ν               | (5350-8i CFF or<br>9350-8i CFF or<br>9350-16i CFF) +<br>OB NVMe |
| 43-7   | 2 only |              |            |      |       |             |              |   | Y                 | Y                 | Y                  | Y               | Ν                 | Ν                 | Ν                  | Ν               | 940-16i CFF +<br>OB NVMe  |
| 43-8   | 2 only |              |            |      |       |             |              |   | Y                 | Y                 | Y                  | Y               | Ν                 | Z                 | Ν                  | Ν               | 440-16i CFF +<br>OB NVMe  |
| 43A-1  | 1 or 2 | 6            | 2          | 2    | 0     | 0           | 0            | 6xSAS/SATA +<br>2xAnyBay +<br>2xNVMe G5 | N                 | N                 | Z                  | Z               | Y                 | Y*                | Y                  | Y               | (5350-8i or<br>9350-8i or 9350-<br>16i) + OB NVMe               |
| 43A-2  | 1 or 2 |              |            |      |       |             |              | (BU1W)                                  | N                 | N                 | Z                  | Z               | Y                 | Y*                | Y                  | Y               | (940-8i or 940-<br>16i or 540-8i or<br>540-16i) + OB<br>NVMe    |
| 43A-3  | 1 or 2 |              |            |      |       |             |              |   | N                 | N                 | N                  | N               | Y                 | Y*                | Y                  | Y               | (4350-8i or<br>4350-16i) + OB<br>NVMe                           |
| 43A-4  | 1 or 2 |              |            |      |       |             |              |   | N                 | Ν                 | Ν                  | Ν               | Y                 | Y*                | Y                  | Y               | (440-8i or 440-<br>16i) + OB NVMe                               |
| 43A-5  | 1 or 2 |              |            |      |       |             |              |   | N                 | Ν                 | Ν                  | Ν               | Y                 | Y*                | Y                  | Y               | OB SATA + OB<br>NVMe  |
| 43A-6  | 2 only |              |            |      |       |             |              |   | N                 | N                 | Ν                  | Ν               | Y                 | Y                 | Y                  | Y               | (5350-8i CFF or<br>9350-8i CFF or<br>9350-16i CFF) +<br>OB NVMe |
| 43A-7  | 2 only |              |            |      |       |             |              |   | N                 | N                 | Ν                  | Ν               | Y                 | Y                 | Y                  | Y               | 940-16i CFF +<br>OB NVMe  |
| 43A-8  | 2 only |              |            |      |       |             |              |   | N                 | N                 | Ν                  | Ν               | Y                 | Y                 | Y                  | Y               | 440-16i CFF +<br>OB NVMe  |
| 44-1   | 2 only | 0            | 0          | 10   | 0     | 0           | 0            | 10x2.5" NVMe<br>G5 (BRQX)               | Y                 | Y                 | Y                  | Y               | N                 | N                 | Ν                  | Ν               | OB NVMe   |
| 44A-1  | 2 only | 0            | 0          | 10   | 0     | 0           | 0            | 10x2.5" NVMe<br>G5 (BRQX)               | N                 | N                 | Ν                  | Ν               | Y                 | Y                 | Y                  | Y               | OB NVMe   |

|        |        | Front        |            |      |       | Rear        |              |   | M.2               |                   |                    |                 | 7mm               |                   |                    |                 |  |
|--------|--------|--------------|------------|------|-------|-------------|--------------|---|-------------------|-------------------|--------------------|-----------------|-------------------|-------------------|--------------------|-----------------|--|
| Config | CPUs   | SAS/<br>SATA | Any<br>Bay | NVMe | EDSFF | 2.5"<br>SAS | 2.5"<br>NVMe | Backplanes  | M.2 + VROC (SATA) | M.2 + VROC (NVMe) | M.2 + RAID adapter | M.2 RAID (NVMe) | 7mm + VROC (SATA) | 7mm + VROC (NVMe) | 7mm + RAID adapter | 7mm RAID (NVMe) | Supported controllers                            |
| 44B-1  | 2 only | 0            | 0          | 10   | 0     | 0           | 2            | Front: 10x2.5"<br>NVMe G5<br>(BRQX); Rear:<br>2x 2.5" NVMe<br>G4 (BDY6) | Y                 | Y                 | Y                  | Y               | N                 | Ν                 | N                  | N               | Front: OB<br>NVMe; Rear:<br>OB NVMe              |
| 45-1   | 1 only | 0            | 0          | 8    | 0     | 0           | 0            | 10x2.5" NVMe<br>G5 (BRQX) (8<br>bays max)                               | Y                 | N                 | Y                  | Y               | N                 | N                 | N                  | N               | Retimer G5 +<br>OB NVMe                          |
| 45A-1  | 1 only | 0            | 0          | 8    | 0     | 0           | 0            | 10x2.5" NVMe<br>G5 (BRQX) (8<br>bays max)                               | N                 | N                 | N                  | N               | Y                 | N                 | Y                  | Y               | Retimer G5 +<br>OB NVMe                          |
| 46-1   | 1 only | 0            | 0          | 8    | 0     | 0           | 0            | 10x2.5" NVMe<br>G4 (BCQQ) (8<br>bays max)                               | Y                 | N                 | Y                  | Y               | N                 | N                 | N                  | N               | Retimer + OB<br>NVMe                             |
| 46A-1  | 1 only | 0            | 0          | 8    | 0     | 0           | 0            | 10x2.5" NVMe<br>G4 (BCQQ) (8<br>bays max)                               | N                 | N                 | N                  | Ν               | Y                 | N                 | Y                  | Y               | Retimer + OB<br>NVMe                             |
| 47-1   | 1 only | 0            | 8          | 0    | 0     | 0           | 0            | 10x2.5"<br>AnyBay G4<br>(BB3T) (8 bays<br>max)                          | Y                 | N                 | Y                  | Y               | Ν                 | N                 | N                  | N               | OB SATA + OB<br>NVMe + Retimer                   |
| 47A-1  | 1 only | 0            | 8          | 0    | 0     | 0           | 0            | 10x2.5"<br>AnyBay G4<br>(BB3T) (8 bays<br>max)                          | N                 | N                 | Ν                  | Ν               | Y                 | N                 | Y                  | Y               | OB SATA + OB<br>NVMe + Retimer                   |
| 48-1   | 2 only | 0            | 10         | 0    | 0     | 0           | 0            | 10x2.5"<br>AnyBay G4<br>(BB3T)  | N                 | N                 | Ν                  | Ν               | N                 | N                 | N                  | Ν               | OB SATA + OB<br>NVMe                             |
| 48-2   | 2 only |              |            |      |       |             |              |   | N                 | N                 | N                  | N               | N                 | N                 | N                  | N               | (9350-16i or<br>4350-16i) + OB<br>NVMe           |
| 48-3   | 2 only |              |            |      |       |             |              |   | N                 | N                 | N                  | N               | N                 | N                 | N                  | N               | (940-16i or 540-<br>16i or 440-16i) +<br>OB NVMe |
| 48A-1  | 2 only | 0            | 10         | 0    | 0     | 0           | 0            | 10x2.5"<br>AnyBay G4<br>(BB3T)  | N                 | Ν                 | Ν                  | Ν               | Y                 | Y                 | Y                  | Y               | OB SATA + OB<br>NVMe                             |
| 48A-2  | 2 only |              |            |      |       |             |              |   | N                 | N                 | N                  | N               | Y                 | Y                 | Y                  | Y               | (9350-16i or<br>4350-16i) + OB<br>NVMe           |
| 48A-3  | 2 only |              |            |      |       |             |              |   | N                 | N                 | N                  | N               | Y                 | Y                 | Y                  | Y               | (940-16i or 540-<br>16i or 440-16i) +<br>OB NVMe |
| 49-1   | 2 only | 0            | 10         | 0    | 0     | 0           | 0            | 10x2.5"<br>AnyBay G5<br>(BLKC)  | N                 | N                 | Ν                  | Ν               | N                 | N                 | N                  | Ν               | OB SATA + OB<br>NVMe                             |
| 49-2   | 2 only |              |            |      |       |             |              |   | N                 | Ν                 | Ν                  | Ν               | N                 | N                 | N                  | N               | (9350-16i or<br>4350-16i) + OB<br>NVMe           |
| 49-3   | 2 only |              |            |      |       |             |              |   | N                 | Ν                 | Ν                  | N               | N                 | N                 | N                  | N               | (940-16i or 540-<br>16i or 440-16i) +<br>OB NVMe |

|        |        | Front        |            |      |       | Rear        |              |                          | M.2               |                   |                    |                 | 7n                | nm                |                    |                 |  |  |
|--------|--------|--------------|------------|------|-------|-------------|--------------|--------------------------|-------------------|-------------------|--------------------|-----------------|-------------------|-------------------|--------------------|-----------------|--|--|
| Config | CPUs   | SAS/<br>SATA | Any<br>Bay | NVMe | EDSFF | 2.5"<br>SAS | 2.5"<br>NVMe | Backplanes               | M.2 + VROC (SATA) | M.2 + VROC (NVMe) | M.2 + RAID adapter | M.2 RAID (NVMe) | 7mm + VROC (SATA) | 7mm + VROC (NVMe) | 7mm + RAID adapter | 7mm RAID (NVMe) | Supported controllers                            |  |
| 49A-1  | 2 only | 0 10         | 10         | 0    | 0     | 0           | 0            | 10x2.5"<br>AnyBay G5     | N                 | Z                 | Z                  | Ν               | Y                 | Y                 | Y                  | Y               | OB SATA + OB<br>NVMe                             |  |
| 49A-2  | 2 only |              |            |      |       |             |              |                          | (BLKC)            | N                 | Ν                  | N               | N                 | Y                 | Y                  | Y               | Y  | (9350-16i or<br>4350-16i) + OB<br>NVMe |
| 49A-3  | 2 only |              |            |      |       |             |              |                          | N                 | Ν                 | N                  | N               | Y                 | Y                 | Y                  | Y               | (940-16i or 540-<br>16i or 440-16i) +<br>OB NVMe |  |
| 50-1   | 1 or 2 | 0            | 0          | 4    | 0     | 0           | 0            | 4x2.5" NVMe<br>G5 (BT1N) | N                 | N                 | Ν                  | N               | Ν                 | N                 | Ν                  | Ν               | OB NVMe  |  |
| 50A-1  | 1 or 2 | 0            | 0          | 4    | 0     | 0           | 0            | 4x2.5" NVMe<br>G5 (BT1N) | N                 | N                 | Ν                  | N               | Y                 | Y*                | Y                  | Y               | OB NVMe  |  |
| 51-1   | 1 or 2 | 0            | 0          | 4    | 0     | 0           | 0            | 4x2.5" NVMe<br>G5 (BT1N) | Y                 | Y*                | Y                  | Y               | Ν                 | N                 | Ν                  | Ν               | OB NVMe  |  |
| 51A-1  | 1 or 2 | 0            | 0          | 4    | 0     | 0           | 0            | 4x2.5" NVMe<br>G5 (BT1N) | N                 | Ν                 | Ν                  | Ν               | Y                 | Y*                | Y                  | Y               | OB NVMe  |  |

\* For M.2 and 7mm: Requires 2 processors; not supported with only 1 processor installed

## Details - 2.5-inch front bays with front slots

The following table lists the detailed configurations that use 2.5-inch front drive bays without front PCIe slots.

Click to go back to the overview of 2.5-inch configurations.

## Return to Storage configurations.

In the table:

- M.2 + VROC (SATA) means the M.2 SATA/x4 NVMe adapter (4Y37A79663) with SATA drives. RAID is optional, provided using VROC.
- M.2 + VROC (NVMe) means the M.2 SATA/x4 NVMe adapter (4Y37A79663) with NVMe drives. RAID is optional, provided using VROC.
- **M.2 + RAID adapter** means the M.2 SATA/x4 NVMe adapter (4Y37A79663) with either a RAID 5350-8i adapter (supporting SATA drives) or a RAID 540-8i (supporting NVMe drives)
- M.2 RAID (NVMe) means the M.2 RAID NVMe adapter (4Y37A09750) with NVMe drives. SATA drives not supported. RAID-0 and RAID-1 are supported with the integrated Marvell RAID controller.
- 7mm + VROC (SATA) means the 7mm SATA/NVMe kit (BU0N) with SATA drives. RAID is optional, provided using VROC.
- **7mm + VROC (NVMe)** means the 7mm SATA/NVMe kit (BU0N) with NVMe drives. RAID is optional, provided using VROC.
- **7mm + RAID adapter** means the 7mm SATA/NVMe kit (BU0N) with either a RAID 5350-8i adapter (supporting SATA drives) or a RAID 540-8i (supporting NVMe drives)
- **7mm RAID (NVMe)** means the 7mm NVMe RAID kit (B8Q2) with NVMe drives. SATA drives not supported. RAID-0 and RAID-1 are supported with the integrated Marvell RAID controller.

|        | Front  |              |            | Rear |       | Μ.          | 2            | -  | -                 | 7mm               |                    |                 |                   |                   |                    |                 |  |
|--------|--------|--------------|------------|------|-------|-------------|--------------|--|-------------------|-------------------|--------------------|-----------------|-------------------|-------------------|--------------------|-----------------|--|
| Config | CPUs   | SAS/<br>SATA | Any<br>Bay | NVMe | EDSFF | 2.5"<br>SAS | 2.5"<br>NVMe | Backplanes   | M.2 + VROC (SATA) | M.2 + VROC (NVMe) | M.2 + RAID adapter | M.2 RAID (NVMe) | 7mm + VROC (SATA) | 7mm + VROC (NVMe) | 7mm + RAID adapter | 7mm RAID (NVMe) | Supported controllers  |
| 52-1   | 2 only | 0            | 0          | 4    | 0     | 0           | 0            | 4x2.5" NVMe<br>G4 (BV8J)   | N                 | Ν                 | Ν                  | Ν               | Ν                 | Ν                 | Ν                  | Ν               | OB NVMe  |
| 52A-1  | 2 only | 0            | 0          | 4    | 0     | 2           | 0            | Front: 4x2.5"<br>NVMe G4<br>(BV8J); Rear:<br>2x 2.5"<br>SAS/SATA<br>(B8MY) | N                 | N                 | N                  | N               | N                 | N                 | N                  | N               | Front: OB NVMe;<br>Rear: OB SATA   |
| 52B-1  | 2 only | 0            | 0          | 4    | 0     | 0           | 0            | 4x2.5" NVMe<br>G4 (BV8J)   | N                 | Ν                 | Ν                  | Ν               | Y                 | Ν                 | Y                  | Y               | OB NVMe  |
| 54-1   | 2 only | 0            | 0          | 4    | 0     | 0           | 0            | 4x2.5" NVMe<br>G5 (BT1Q)   | N                 | Ν                 | Ν                  | Ν               | Ν                 | Ν                 | Ν                  | N               | OB NVMe  |
| 54A-1  | 2 only | 0            | 0          | 4    | 0     | 2           | 0            | Front: 4x2.5"<br>NVMe G5<br>(BT1Q); Rear:<br>2x 2.5"<br>SAS/SATA<br>(B8MY) | N                 | N                 | N                  | N               | N                 | N                 | N                  | N               | Front: OB NVMe;<br>Rear: OB SATA   |
| 54B-1  | 2 only | 0            | 0          | 4    | 0     | 0           | 0            | 4x2.5" NVMe<br>G5 (BT1Q)   | Ν                 | Ν                 | Ν                  | Ν               | Y                 | Ν                 | Y                  | Y               | OB NVMe  |
| 55-1   | 2 only | 0            | 4          | 0    | 0     | 0           | 0            | 4x2.5" AnyBay<br>G5 (BT1P)   | N                 | Ν                 | Ν                  | Ν               | Ν                 | Ν                 | Ν                  | N               | OB SATA + OB<br>NVMe   |
| 55-2   | 2 only |              |            |      |       |             |              |  | N                 | N                 | N                  | N               | N                 | N                 | N                  | N               | (5350-8i or 9350-<br>8i or 4350-8i) +<br>OB NVMe   |
| 55-3   | 2 only |              |            |      |       |             |              |  | N                 | N                 | N                  | N               | N                 | N                 | N                  | N               | (940-8i or 540-8i<br>or 440-8i) + OB<br>NVMe   |
| 55A-1  | 2 only | 0            | 4          | 0    | 0     | 2           | 0            | Front: 4x2.5"<br>AnyBay G5<br>(BT1P); Rear:                                | N                 | N                 | N                  | N               | N                 | N                 | N                  | N               | Front: OB SATA<br>+ OB NVMe;<br>Rear: OB SATA  |
| 55A-2  | 2 only |              |            |      |       |             |              | 2x 2.5"<br>SAS/SATA<br>(B8MY)  | N                 | N                 | N                  | N               | N                 | N                 | N                  | N               | Front: (5350-8i or<br>9350-8i or 4350-<br>8i) + OB NVMe;<br>Rear: (5350-8i or<br>9350-8i or 4350-<br>8i) |
| 55A-3  | 2 only |              |            |      |       |             |              |  | N                 | N                 | N                  | N               | N                 | N                 | N                  | N               | Front: (940-8i or<br>540-8i or 440-8i) +<br>OB NVMe; Rear:<br>(940-8i or 540-8i<br>or 440-8i)            |
| 55B-1  | 2 only | 0            | 4          | 0    | 0     | 0           | 2            | Front: 4x2.5"<br>AnyBay G5<br>(BT1P); Rear:<br>2x 2.5" NVMe<br>G4 (BDY6)   | N                 | N                 | N                  | N               | N                 | N                 | N                  | N               | Front: OB SATA<br>+ OB NVMe;<br>Rear: OB NVMe  |

|        |        | Front        |            |      |       | Rear        |              |  | М.                | 2                 |                    |                 | 7n                | nm                |                    |                 |   |
|--------|--------|--------------|------------|------|-------|-------------|--------------|--|-------------------|-------------------|--------------------|-----------------|-------------------|-------------------|--------------------|-----------------|---|
| Config | CPUs   | SAS/<br>SATA | Any<br>Bay | NVMe | EDSFF | 2.5"<br>SAS | 2.5"<br>NVMe | Backplanes   | M.2 + VROC (SATA) | M.2 + VROC (NVMe) | M.2 + RAID adapter | M.2 RAID (NVMe) | 7mm + VROC (SATA) | 7mm + VROC (NVMe) | 7mm + RAID adapter | 7mm RAID (NVMe) | Supported<br>controllers  |
| 55B-2  | 2 only |              |            |      |       |             |              |  | Ν                 | N                 | Ν                  | Ν               | Ν                 | Ν                 | Ν                  | Ν               | Front: (5350-8i or<br>9350-8i or 4350-<br>8i) + OB NVMe;<br>Rear: OB NVMe |
| 55B-3  | 2 only |              |            |      |       |             |              |  | Ν                 | N                 | Ν                  | Ν               | Ν                 | Ν                 | N                  | N               | Front: (940-8i or<br>540-8i or 440-8i) +<br>OB NVMe; Rear:<br>OB NVMe     |
| 55C-1  | 2 only | 0            | 4          | 0    | 0     | 0           | 0            | 4x2.5" AnyBay<br>G5 (BT1P)   | Ν                 | Ν                 | Ν                  | Ν               | Y                 | Ν                 | Y                  | Y               | OB SATA + OB<br>NVMe  |
| 55C-2  | 2 only |              |            |      |       |             |              |  | N                 | N                 | N                  | N               | Y                 | N                 | Y                  | Y               | (5350-8i or 9350-<br>8i or 4350-8i) +<br>OB NVMe                          |
| 55C-3  | 2 only |              |            |      |       |             |              |  | N                 | N                 | Ν                  | Ν               | Y                 | Ν                 | Y                  | Y               | (940-8i or 540-8i<br>or 440-8i) + OB<br>NVMe                              |
| 56-1   | 2 only | 0            | 4          | 0    | 0     | 0           | 0            | 4x2.5" AnyBay<br>G5 (BT1P)   | N                 | Ν                 | Ν                  | Ν               | Ν                 | Ν                 | Ν                  | Ν               | (940-8i or 540-8i)  |
| 56A-1  | 2 only | 0            | 4          | 0    | 0     | 0           | 0            | 4x2.5" AnyBay<br>G5 (BT1P)   | N                 | Ν                 | Ν                  | Ν               | Y                 | Ν                 | Y                  | Y               | (940-8i or 540-8i)  |
| 56B-1  | 2 only | 0            | 4          | 0    | 0     | 2           | 0            | Front: 4x2.5"<br>AnyBay G5<br>(BT1P); Rear:<br>2x 2.5"<br>SAS/SATA<br>(B8MY) | N                 | N                 | N                  | N               | N                 | N                 | Ν                  | N               | <b>Front</b> : (940-8i or<br>540-8i); <b>Rear</b> : OB<br>SATA            |
| 56C-1  | 2 only | 0            | 4          | 0    | 0     | 0           | 2            | Front: 4x2.5"<br>AnyBay G5<br>(BT1P); Rear:<br>2x 2.5" NVMe<br>G4 (BDY6)     | N                 | N                 | N                  | N               | N                 | N                 | N                  | N               | <b>Front</b> : (940-8i or<br>540-8i); <b>Rear</b> : OB<br>NVMe            |

\* For M.2 and 7mm: Requires 2 processors; not supported with only 1 processor installed

## Field upgrades

The SR630 V3 is orderable without drive bays, allowing you to add a backplane, cabling and controllers as field upgrades. The following table summarizes the option part numbers you will need to order for each available drive configuration.

Configuration rules:

- For front drive bays, backplane kits do not include cables. Cables must be ordered separately.
- For Rear drive bays, backplane kits included cables.
- There is no upgrade path to add drive bays if the SR630 V3 already has a backplane, without removing the existing backplane. For example, you cannot upgrade an 8x 2.5-inch drive bay to 10 bays without first removing the existing backplane.
- EDSFF configurations are CTO only. There are no field upgrades to EDSFF drives.

The following table lists the backplane option kits. Cables are ordered separately for front backplanes.

| Part number      | Description  |
|------------------|--|
| Front drive bays | - 3.5-inch (cables must be ordered separately)                                   |
| 4XH7A83854       | ThinkSystem V3 1U 4x3.5" SAS/SATA Backplane Option Kit                           |
| 4XH7A83853       | ThinkSystem V3 1U 4x3.5" AnyBay Backplane Option Kit                             |
| Front drive bays | - 2.5-inch without front PCIe slot support (cables must be ordered separately)   |
| 4XH7A83855       | ThinkSystem V3 1U 4x2.5" SAS/SATA Backplane Option Kit                           |
| 4XH7A83852       | ThinkSystem V3 1U 4x2.5" NVMe Backplane Option Kit                               |
| 4XH7A90196       | ThinkSystem V3 1U 4x2.5" AnyBay Gen5 Backplane Option Kit                        |
| 4XH7A83850       | ThinkSystem V3 1U 8x2.5" SAS/SATA Backplane Option Kit                           |
| 4XH7A83858       | ThinkSystem V3 1U 10x2.5" SAS/SATA Backplane Option Kit                          |
| 4XH7A87139       | ThinkSystem V3 1U 10x2.5" NVMe Backplane Gen5 Option Kit                         |
| 4XH7A83851       | ThinkSystem V3 1U 10x2.5" AnyBay Backplane Gen5 Option Kit                       |
| 4XH7A83859       | ThinkSystem V3 1U 10x2.5" AnyBay Backplane Option Kit                            |
| 4XH7A83856       | ThinkSystem V3 1U 6x2.5" SAS/SATA+ 4xAnyBay Backplane Option Kit                 |
| 4XH7A87140       | ThinkSystem V3 1U 6x2.5" SAS/SATA+4xGen5 AnyBay Backplane Option Kit             |
| 4XH7A83857       | ThinkSystem SR630 V3 6x2.5" SAS/SATA+2xNVMe+2xAnyBay Backplane Option Kit        |
| 4XH7A87141       | ThinkSystem V3 1U 6x2.5" SAS/SATA+2xGen5 NVMe+2xGen5 AnyBay Backplane Option Kit |
| Front drive bays | - 2.5-inch with front PCIe slot support (cables must be ordered separately)      |
| 4XH7A90197       | ThinkSystem V3 1U Front I/O 4x2.5" AnyBay Gen5 Backplane Option Kit              |
| 4XH7A90554       | ThinkSystem V3 1U Front I/O 4x2.5" NVMe Backplane Option Kit                     |
| Rear drive bays  | (cables included)  |
| 4XH7A83860       | ThinkSystem V3 1U 2x2.5" SAS/SATA Backplane Option Kit                           |
| 4XH7A83861       | ThinkSystem V3 1U Rear 2x2.5" NVMe Backplane Option Kit                          |

The following table lists the backplane cables kits.

#### Table 33. Cable kit part numbers

| Part number       | Description  |
|-------------------|--|
| Cable kits for 3. | -inch front backplanes   |
| 4X97A83824        | ThinkSystem SR630 V3 4x3.5" SAS/SATA Backplane Cable Kit                       |
| 4X97A83825        | ThinkSystem SR630 V3 4x3.5" AnyBay Backplane SAS/SATA Cable Kit                |
| 4X97A83826        | ThinkSystem SR630 V3 4x3.5" AnyBay Backplane NVMe Cable kit                    |
| Cable kits for 2. | 5-inch front backplanes without front PCIe slot support                        |
| 4X97A85031        | ThinkSystem SR630 V3 PCIe Gen4 x16 Retimer Cable Kit                           |
| 4X97A83836        | ThinkSystem SR630 V3 4x2.5" SAS/SATA Backplane Cable Kit                       |
| 4X97A85012        | ThinkSystem SR630 V3 4x2.5" NVMe Backplane Cable Kit                           |
| 4X97A83828        | ThinkSystem SR630 V3 8x2.5" SAS/SATA Backplane Cable Kit                       |
| 4X97A83829        | ThinkSystem SR630 V3 10x2.5" AnyBay Backplane NVMe Cable Kit                   |
| 4X97A87134        | ThinkSystem SR630 V3 6xSAS/SATA+4xAnyBay Backplane NVMe Cable Kit              |
| 4X97A83830        | ThinkSystem SR630 V3 10x2.5" AnyBay Backplane SAS/SATA Cable Kit               |
| 4X97A83833        | ThinkSystem SR630 V3 6xSAS/SATA+4xAnyBay Backplane SAS/SATA Cable Kit          |
| 4X97A87135        | ThinkSystem SR630 V3 10x2.5" Gen5 AnyBay Backplane SAS/SATA Cable Kit          |
| 4X97A87136        | ThinkSystem SR630 V3 10x2.5" Gen5 AnyBay Backplane NVMe Cable Kit              |
| Cable kits for 2. | 5-inch front backplanes with front PCIe slot support                           |
| 4X97A90203        | ThinkSystem SR630 V3 Front I/O 4x2.5" AnyBay Gen5 Backplane NVM Cable Kit      |
| 4X97A90202        | ThinkSystem SR630 V3 Front I/O 4x2.5" AnyBay Gen5 Backplane SAS/SATA Cable Kit |
| 4X97A90201        | ThinkSystem SR630 V3 Front I/O 4x2.5" NVMe Backplane Cable Kit                 |

When adding drive bays, you will also need to add the appropriate storage controller(s). Consult the tables in the Storage configurations section to determine what controller sections are supported and what additional controllers you will need. Controllers are described in the Controllers for internal storage section.

#### Upgrades to Internal (CFF) RAID adapter

If you want to add an internal (CFF) storage adapter (HBA, RAID adapter or SAS expander) to a configuration, you will need to order the cable kit as listed in the following table. Suitable upgrades are either replacing an existing adapter in a rear PCIe slot, or adding the CFF adapter to a server without any storage adapter installed.

#### Table 34. Cable needed for field upgrades to add CFF adapter

| Part number | Description  |
|-------------|--|
| 4X97A87137  | ThinkSystem SR630 V3 Internal Raid Adapter Cable Kit |

#### 7mm drive bay upgrades

For field upgrades to add 7mm drive bays, order the part number listed in the following table.

| Part number                  | Description  | Purpose   |
|------------------------------|--|---|
| 7mm Drive Ena                | blement Kits   |   |
| 4XH7A83862                   | <ul> <li>ThinkSystem SR630 V3 7mm SATA/NVMe 2-Bay<br/>Non-Raid Enablement Kit</li> <li>7mm drive cage</li> <li>7mm drive backplane with cables for<br/>onboard connections</li> <li>2x drive bay fillers</li> </ul>                                    | 7mm drive bays for SATA or NVMe drive<br>support. Optional RAID support using VROC<br>SATA or VROC NVMe (does not include<br>cables needed for RAID support)  |
| 4XH7A88520                   | <ul> <li>ThinkSystem SR630 V3 7mm SATA/NVMe SFF</li> <li>RAID Enablement Kit</li> <li>7mm drive cage</li> <li>7mm drive backplane</li> <li>2x drive bay fillers</li> <li>Cables for connectivity to 540-8i or 9350-8i</li> <li>RAID adapter</li> </ul> | 7mm drive bays for SATA or NVMe drives,<br>plus cables for use with a RAID adapter.<br>Requires a separate RAID adapter for RAID<br>support.  |
| 4XH7A88519                   | <ul> <li>ThinkSystem SR630 V3 7mm NVMe 2-Bay RAID</li> <li>Enablement Kit</li> <li>7mm drive cage</li> <li>7mm drive backplane with cables for onboard connections</li> <li>2x drive bay fillers</li> </ul>  | 7mm drive bays for NVMe drive support.<br>RAID support is integrated into the adapter<br>using an onboard Marvell 88NR2241 NVMe<br>RAID controller.   |
| RAID adapters<br>4XH7A88520) | for optional 7mm HW RAID support (for use with   |   |
| 4Y37A72482                   | ThinkSystem RAID 5350-8i PCIe 12Gb Adapter   | RAID adapter needed for SATA RAID-1 with 2x 7mm SATA drives   |
| 4Y37A78834                   | ThinkSystem RAID 540-8i PCIe Gen4 12Gb<br>Adapter  | <ul><li>RAID adapter needed for NVMe RAID-1 with 2x 7mm NVMe drives</li><li>Tip: Once the 540-8i adapter is installed, it will need to be configured to operate in Trimode to enable NVMe RAID.</li></ul> |

Table 35. Field upgrades for 7mm drives

#### RAID flash power module (supercap) support

If you plan to add one of the RAID adapters that includes a RAID flash power module (supercap) as a field upgrade, then you will also need to order a Supercap installation kit for the power module. For CTO orders, the components in the installation kit are automatically derived when you select the RAID adapter.

The adapters that this applies to are as follows:

- Any supported RAID 9350 adapter
- Any supported RAID 940 adapter

There are up to three possible locations for supercaps, depending on the front drive bays (2.5-inch or 3.5-inch) and the type of the processor heatsinks. Details are summarized in the following table. Location references are shown in the figure below.

Table 36. Supercap support

| Front drive configuration | Processor heatsinks | Number of adapters<br>& supercaps | Location of supercaps   |
|---------------------------|---------------------|-----------------------------------|---|
| 2.5-inch                  | Standard            | 3                                 | <ol> <li>Front of server behind operator panel I</li> <li>Mounted on air baffle I</li> <li>Mounted on air baffle I</li> </ol> |
|                           | High Performance    | 1                                 | 1. Front of server behind operator panel <b>0</b>   |
|                           | Closed-loop liquid  | 1                                 | 1. Installed in slot 3 attached to Riser 2  |
| 3.5-inch                  | Standard            | 2                                 | <ol> <li>Mounted on air baffle 2</li> <li>Mounted on air baffle 2</li> </ol>  |
|                           | High Performance    | 1                                 | 1. Installed in slot 3 attached to Riser 2  |
|                           |                     |                                   |   |

The locations where supercaps are installed is shown in the following figure.

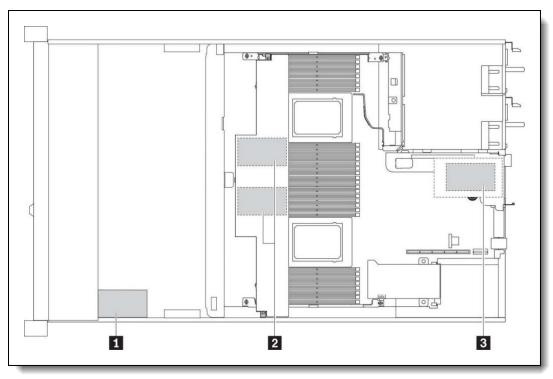


Figure 14. Location of the supercaps in the SR630 V3

When adding a RAID adapter and supercap as a field upgrade, order the supercap installation kit list listed in the following table.

| Part number | Feature code | Description  | Maximum<br>supported |
|-------------|--------------|--|----------------------|
| 4M17A61304  | BK70         | ThinkSystem V3 1U Supercap Holder Kit<br>(For use in position <b>0</b> at the front of the server)                             | 1                    |
| 4XF7A85032  | BK5T         | ThinkSystem V3 1U Supercap Holder Kit for PCIe Slot<br>(Low profile adapter form factor for use in slot 3, position <b>③</b> ) | 1                    |

|           |            | _     |        |              |      |
|-----------|------------|-------|--------|--------------|------|
| Table 37. | RAID Flash | Power | Module | installation | kits |

### M.2 drives

The SR630 V3 supports one or two M.2 form-factor SATA or NVMe drives for use as an operating system boot solution or as additional storage.

The M.2 drives install into an M.2 module which is mounted horizontally in the server in front of the fans as shown in the Internal view of the server. In configurations with 2.5-inch front drive bays, the M.2 module is position between the drive bays and the fans. In configurations with 3.5-inch front drive bays, the M.2 module is mounted on top of the front drive bays.

The supported M.2 module is listed in the following table. For field upgrades see the M.2 field upgrades section below.

| Part<br>number | Feature<br>code | Description                                    | SATA<br>drives | NVMe<br>drives    | RAID                    | Maximum<br>supported |
|----------------|-----------------|--|----------------|-------------------|-------------------------|----------------------|
| 4Y37A79663     | BM8X            | ThinkSystem M.2 SATA/x4 NVMe 2-<br>Bay Adapter | Yes            | Yes (x4<br>lanes) | VROC or<br>adapter      | 1                    |
| 4Y37A09750     | B8P9            | ThinkSystem M.2 NVMe 2-Bay RAID<br>Adapter     | No             | Yes (x1<br>lane)  | Integrated<br>(Marvell) | 1                    |

ThinkSystem M.2 SATA/x4 NVMe 2-Bay Adapter (4Y37A79663) optionally supports RAID with the addition of either VROC or a separate RAID adapter. For CTO orders, ordering information is listed in the following table.

| Table 33. CTO leadure codes to select M.2 TAD (Thinkoystein M.2 SATAX4 WWW 2-Day Adapter Only) | Table 39. CTO feature codes to select M.2 RAID (ThinkSystem M.2 SATA/x4 | NVMe 2-Bay Adapter only) |
|--|---|--------------------------|
|--|---|--------------------------|

| Feature<br>code | Description  | RAID<br>support | Maximum<br>supported |
|-----------------|--|-----------------|----------------------|
| VROC for        | M.2 drives (optional, for RAID support)                                |                 |                      |
| BS7Q            | On Board SATA Software RAID Mode for M.2 (VROC SATA)                   | SATA            | 1                    |
| BS7M            | Intel VROC (VMD NVMe RAID) Standard for M.2 (VROC NVMe)                | NVMe            | 1                    |
| BZ4X            | Intel VROC RAID1 Only for M.2 (VROC NVMe)                              | NVMe            | 1                    |
| Controller      | s for RAID support of M.2 drives (optional; an alternative to VROC)    | •               | -                    |
| BVL1            | ThinkSystem RAID 5350-8i for M.2 SATA boot Enablement                  | SATA            | 1                    |
| BW1U            | ThinkSystem RAID 5350-8i Internal Adapter for M.2 SATA boot Enablement | SATA            | 1                    |
| BVL3            | ThinkSystem RAID 540-8i for M.2 NVMe boot Enablement                   | NVMe            | 1                    |

Configuration notes:

- M.2 is not supported with all storage configurations see Storage configurations for details.
- M.2 is not supported in configurations with both EDSFF drives bays and the Integrated Diagnostics Panel (feature B8NH). For M.2 support with EDSFF drives, remove the Integrated Diagnostics Panel from the configuration.
- M.2 and 7mm are mutually exclusive: they are not supported together in the same configuration
- For field upgrades, an additional cable is needed as described in the M.2 field upgrades section below
- For ThinkSystem M.2 SATA/x4 NVMe 2-Bay Adapter (4Y37A79663):
  - The adapter is not supported with 3.5-inch front drive bays due to physical limitations
    - RAID support is implemented using VROC (no adapter needed) or with the use of an additional RAID adapter installed in a slot
    - If RAID is enabled using VROC, select these feature codes:
      - VROC SATA support: On Board SATA Software RAID Mode for M.2 (feature BS7Q)
      - VROC NVMe support:

- Intel VROC (VMD NVMe RAID) Standard for M.2 (feature BS7M)
- Intel VROC RAID1 Only for M.2 (feature BZ4X)
- If RAID is enabled using a RAID adapter, the adapter is installed in PCIe slot 3:
  - RAID support for M.2 SATA drives requires a RAID 5350-8i adapter (feature BVL1)
  - RAID support for M.2 NVMe drives requires a RAID 540-8i adapter operating in Tri-Mode (feature BVL3)
- The use of VROC SATA RAID is not supported by virtualization hypervisors such as ESXi, KVM, Xen, and Hyper-V. VROC NVMe RAID is supported by hypervisors, however.
- For ThinkSystem M.2 NVMe 2-Bay RAID Adapter (4Y37A09750):
  - RAID is implemented using an onboard Marvell 88NR2241 NVMe RAID controller

The ThinkSystem M.2 SATA/x4 NVMe 2-Bay Adapter (4Y37A79663) has the following features:

- Supports one or two M.2 drives, either SATA or NVMe
- When two drives installed, they must be either both SATA or both NVMe
- Support 42mm, 60mm, 80mm and 110mm drive form factors (2242, 2260, 2280 and 22110)
- On the SR630 V3, RAID support is implemented using VROC or a separate RAID adapter
- Either 6Gbps SATA or PCIe 4.0 x4 interface to the drives depending on the drives installed
- Supports monitoring and reporting of events and temperature through I2C
- Firmware update via Lenovo firmware update tools

The ThinkSystem M.2 NVMe 2-Bay RAID Adapter (4Y37A09750) has the following features:

- Supports one or two NVMe M.2 drives
- Support 42mm, 60mm, 80mm and 110mm drive form factors (2242, 2260, 2280 and 22110)
- RAID support via an onboard Marvell 88NR2241 NVMe RAID Controller
- With 1 drive, supports single-drive RAID-0
- With 2 drives, supports 2-drive RAID-0, 2-drive RAID-1, or two single-drive RAID-0 arrays
- PCle 3.0 x2 host interface; PCle 3.0 x1 connection to each drive
- Management and configuration support via UEFI and OS-based tools
- Supports monitoring and reporting of events and temperature through I2C
- Firmware update via Lenovo firmware update tools

#### M.2 field upgrades

For field upgrades, the SR630 V3 also requires an additional M.2 cable kit. Ordering information is listed in the following table.

| Table 40. | M.2 Cable | Kits for fie | eld upgrades |
|-----------|-----------|--------------|--------------|
|-----------|-----------|--------------|--------------|

| Part number      | Description  |
|------------------|--|
| M.2 Cable Kits   |  |
| 4X97A87144       | ThinkSystem SR630 V3 M.2 SATA/NVMe x4 Non RAID Cable Kit<br>(Cable kit for use with ThinkSystem M.2 SATA/x4 NVMe 2-Bay Adapter without the use of a<br>separate RAID adapter)                                    |
| 4X97A88522       | ThinkSystem SR630 V3 M.2 SATA/x4 NVMe SFF RAID Cable Kit<br>(Cable kit for use with ThinkSystem M.2 SATA/x4 NVMe 2-Bay Adapter with the use of a separate<br>PCIe RAID adapter)                                  |
| 4X97A93744       | ThinkSystem SR630 V3 M.2 SATA/x4 NVMe CFF RAID Cable Kit<br>(Cable kit for use with ThinkSystem M.2 SATA/x4 NVMe 2-Bay Adapter with the use of the 5350-8i<br>Internal Adapter)                                  |
| 4X97A88521       | ThinkSystem SR630 V3 M.2 NVMe 2-Bay RAID Cable Kit, 4X97A88521<br>(Cable kit for use with ThinkSystem M.2 NVMe 2-Bay RAID Adapter  |
| RAID adapters    | for M.2 RAID support (for 4X97A88522 only)   |
| 4Y37A72482       | ThinkSystem RAID 5350-8i PCIe 12Gb Adapter (SATA M.2 support)  |
| 4Y37A78834       | ThinkSystem RAID 540-8i PCIe Gen4 12Gb Adapter (NVMe M.2 support using Tri-Mode)<br><b>Tip</b> : Once the 540-8i adapter is installed, it will need to be configured to operate in Tri-mode to enable NVMe RAID. |
| Internal (CFF) F | AID adapters for M.2 RAID support (for 4X97A93744 only)  |
| 4Y37A84028       | ThinkSystem RAID 5350-8i PCIe 12Gb Internal Adapter (SATA M.2 support)   |

#### SED encryption key management with SKLM

The server supports self-encrypting drives (SEDs) as listed in the Internal drive options section. To effectively manage a large deployment of these drives in Lenovo servers, IBM Security Key Lifecycle Manager (SKLM) offers a centralized key management solution. A Lenovo Feature on Demand (FoD) upgrade is used to enable this SKLM support in the management processor of the server.

The following table lists the part numbers and feature codes for the upgrades.

| Part number   | Feature code      | escription   |  |  |
|---|-------------------|--|--|--|
| Security Key Life   | cycle Manager - F | oD (United States, Canada, Asia Pacific, and Japan)                    |  |  |
| 00D9998 A5U1 SKLM for System x/ThinkSystem w/SEDs - FoD per Install with 1 year S&S |                   |  |  |  |
| 00D9999   | AS6C              | SKLM for System x/ThinkSystem w/SEDs - FoD per Install with 3 year S&S |  |  |
| Security Key Life   | cycle Manager - F | oD (Latin America, Europe, Middle East, and Africa)                    |  |  |
| 00FP648 A5U1 SKLM for System x/ThinkSystem w/SEDs - FoD per Install with 1 year S&S |                   | SKLM for System x/ThinkSystem w/SEDs - FoD per Install with 1 year S&S |  |  |
| 00FP649   | AS6C              | SKLM for System x/ThinkSystem w/SEDs - FoD per Install with 3 year S&S |  |  |

Table 41. FoD upgrades for SKLM support

The IBM Security Key Lifecycle Manager software is available from Lenovo using the ordering information listed in the following table.

Table 42. IBM Security Key Lifecycle Manager licenses

| Part number | Description   |
|-------------|---|
| 7S0A007FWW  | IBM Security Key Lifecycle Manager Basic Edition Install License + SW Subscription & Support 12<br>Months                                   |
| 7S0A007HWW  | IBM Security Key Lifecycle Manager For Raw Decimal Terabyte Storage Resource Value Unit<br>License + SW Subscription & Support 12 Months    |
| 7S0A007KWW  | IBM Security Key Lifecycle Manager For Raw Decimal Petabyte Storage Resource Value Unit<br>License + SW Subscription & Support 12 Months    |
| 7S0A007MWW  | IBM Security Key Lifecycle Manager For Usable Decimal Terabyte Storage Resource Value Unit<br>License + SW Subscription & Support 12 Months |
| 7S0A007PWW  | IBM Security Key Lifecycle Manager For Usable Decimal Petabyte Storage Resource Value Unit License + SW Subscription & Support 12 Months    |

## **Controllers for internal storage**

The SR630 V3 offers a variety of controller options for internal drives:

- For 2.5-inch, 3.5-inch drives and EDSFF drives:
  - Onboard SATA ports with software RAID support (Intel VROC SATA RAID, formerly known as Intel RSTe)
  - Onboard NVMe ports with software RAID support (Intel VROC NVMe RAID)
  - PCIe Retimer adapter for NVMe drives (PCIe slot-based)
  - RAID adapters and HBAs for SAS/SATA drives (PCIe slot-based)
  - RAID adapters and HBAs for SAS/SATA drives (cabled in a dedicated space)
- For 7mm drive bays in the rear of the server (see the 7mm drives section)
  - SATA controller integrated into the 7mm drive bay enclosure
  - NVMe controller integrated into the 7mm drive bay enclosure (Intel VROC for RAID)
- For M.2 drives internal to the server (see M.2 drives section)
  - SATA controller integrated on the M.2 adapters
  - NVMe controller integrated on the M.2 adapters (Intel VROC for RAID)

As well as supporting RAID adapters and HBAs that install in a PCIe slot, the SR630 V3 with 2.5-inch front drive bays supports a custom form factor (CFF) adapter that is mounted in the server and cabled to one of the onboard NVMe ports. CFF adapters are not supported with 3.5-inch front drives due to a lack of physical space.

The following table lists the adapters used for the internal storage of the server.

| Part<br>number | Feature<br>code | Description   | Power<br>module<br>(supercap) | Maximum<br>supported | Slots<br>supported |
|----------------|-----------------|---|-------------------------------|----------------------|--------------------|
| Onboard SATA   | - 8 drives      | - Intel VROC SATA RAID (Intel RSTe)   |                               |                      |                    |
| None           | AVV0            | On Board SATA Software RAID Mode  | No                            | 1                    | Not<br>applicable  |
| Onboard NVMe   | e - 16 drive    | es - Intel VROC NVMe RAID - seeIntel VROC section                                     |                               |                      |                    |
| None           | BR9B            | Intel VROC (VMD NVMe RAID) Standard (supports RAID 0, 1, 10 for all brands of drives) | No                            | 1                    | Not<br>applicable  |
| 4L47A39164     | B96G            | Intel VROC (VMD NVMe RAID) Premium<br>(license upgrade - to enable RAID-5 support)    | No                            | 1                    | Not<br>applicable  |
| SAS/SATA RA    | D - PCle        | 3.0 adapters  |                               |                      |                    |

 Table 43. Storage controller support for internal drives

| Part<br>number | Feature<br>code | Description   | Power<br>module<br>(supercap) | Maximum<br>supported | Slots<br>supported |
|----------------|-----------------|---|-------------------------------|----------------------|--------------------|
| 4Y37A84028     | BRQV            | ThinkSystem RAID 5350-8i PCIe 12Gb Internal<br>Adapter                | No                            | 1                    | None<br>(cabled)   |
| 4Y37A72482     | BJHK            | ThinkSystem RAID 5350-8i PCIe 12Gb Adapter                            | No                            | 1                    | 1                  |
| 4Y37A72483     | BJHL            | ThinkSystem RAID 9350-8i 2GB Flash PCIe 12Gb<br>Adapter               | Included                      | 1                    | 1                  |
| 4Y37A72484     | BJHM            | ThinkSystem RAID 9350-8i 2GB Flash PCIe 12Gb<br>Internal Adapter      | Included                      | 1*                   | None<br>(cabled)   |
| 4Y37A72485     | BJHN            | ThinkSystem RAID 9350-16i 4GB Flash PCIe 12Gb<br>Adapter              | Included                      | 1                    | 1                  |
| 4Y37A72486     | BJHP            | ThinkSystem RAID 9350-16i 4GB Flash PCIe 12Gb<br>Internal Adapter     | Included                      | 1*                   | None<br>(cabled)   |
| SAS/SATA RA    | ID - PCle       | 4.0 adapters  | •                             |                      |                    |
| 4Y37A78834     | BMFT            | ThinkSystem RAID 540-8i PCIe Gen4 12Gb Adapter                        | No                            | 1                    | 1                  |
| 4Y37A78835     | BNAX            | ThinkSystem RAID 540-16i PCIe Gen4 12Gb<br>Adapter                    | No                            | 1                    | 1                  |
| 4Y37A09728†    | B8NY            | ThinkSystem RAID 940-8i 4GB Flash PCIe Gen4<br>12Gb Adapter           | Included                      | 1                    | 1                  |
| 4Y37A78600†    | BM35            | ThinkSystem RAID 940-16i 4GB Flash PCIe Gen4<br>12Gb Adapter          | Included                      | 1                    | 1                  |
| 4Y37A09730†    | B8NZ            | ThinkSystem RAID 940-16i 8GB Flash PCIe Gen4<br>12Gb Adapter          | Included                      | 1                    | 1                  |
| 4Y37A09735     | B8P0            | ThinkSystem RAID 940-16i 8GB Flash PCIe Gen4<br>12Gb Internal Adapter | Included                      | 1*                   | None<br>(cabled)   |
| SAS/SATA HB    | A - PCle 3      | .0 adapters   |                               |                      |                    |
| 4Y37A72480     | BJHH            | ThinkSystem 4350-8i SAS/SATA 12Gb HBA                                 | No                            | 1                    | 1                  |
| 4Y37A72481     | BJHJ            | ThinkSystem 4350-16i SAS/SATA 12Gb HBA                                | No                            | 1                    | 1                  |
| SAS/SATA HB    | A - PCle 4      | .0 adapters   |                               |                      |                    |
| 4Y37A78601     | BM51            | ThinkSystem 440-8i SAS/SATA PCIe Gen4 12Gb<br>HBA                     | No                            | 1                    | 1                  |
| 4Y37A78602     | BM50            | ThinkSystem 440-16i SAS/SATA PCIe Gen4 12Gb<br>HBA                    | No                            | 1                    | 1                  |
| 4Y37A09725     | B8P1            | ThinkSystem 440-16i SAS/SATA PCIe Gen4 12Gb<br>Internal HBA           | No                            | 1*                   | None<br>(cabled)   |
| NVMe           | •               |   | •                             |                      |                    |
| 4C57A65446     | B98C            | ThinkSystem 4-Port PCIe Gen4 NVMe Retimer<br>Adapter                  | No                            | 1                    | 1                  |
| 4TA7A84579     | BLKY            | ThinkSystem PCIe Gen5 NVMe Retimer Adapter                            | No                            | 1                    | 1                  |
| 4Y37A09728†    | BGM1            | ThinkSystem RAID 940-8i 4GB Flash PCIe Gen4<br>12Gb Adapter for U.3   | Included                      | 1                    | 1                  |

\* Only supported with 2.5-inch front drive bays. Not supported in configurations with 3.5-inch front drive bays. † Adapter also supported PCIe 4.0 x1 connectivity to NVMe drives with U.3 interface

Configuration notes:

• VROC NVMe RAID support: Some 5th Gen Intel Xeon Scalable processors do not support Intel VROC NVMe RAID. See the Intel VROC NVMe RAID section for specifics.

- Supercap support limits the number of RAID adapters installable : The table lists whether the adapter includes a power module (supercap) to power the flash memory. The server supports between 1 and 3 supercaps depending on the server configuration as described in the RAID flash power module (supercap) support section. The number of supercaps supported also determines the maximum number of RAID adapters with flash that can be installed in the server.
- Field upgrades: If you are adding a RAID adapter with supercap to the server as a field upgrade, you may need a supercap holder as described in the RAID flash power module (supercap) support section.
- **7mm drive support**: The storage adapters listed in the table below do *not* provide connectivity to the 7mm drive bays that are optionally available at the rear of the server. See the 7mm drives section for details.
- E810 Ethernet and X350 RAID/HBAs: The use of both an Intel E810 network adapter and an X350 HBA/RAID adapter (9350, 5350 and 4350) is currently not supported in ThinkSystem servers. For details see Support Tip HT513226. Planned support for this combination of adapters is 4Q/2023 (SI 23-2).

The RAID 940-8i and RAID 940-16i adapters also support NVMe through a feature named Tri-Mode support (or Trimode support). This feature enables the use of NVMe U.3 drives at the same time as SAS and SATA drives. Tri-Mode requires an AnyBay backplane. Cabling of the controller to the backplanes is the same as with SAS/SATA drives, and the NVMe drives are connected via a PCIe x1 link to the controller.

NVMe drives connected using Tri-Mode support provide better performance than SAS or SATA drives: A SATA SSD has a data rate of 6Gbps, a SAS SSD has a data rate of 12Gbps, whereas an NVMe U.3 Gen 4 SSD with a PCIe x1 link will have a data rate of 16Gbps. NVMe drives typically also have lower latency and higher IOPS compared to SAS and SATA drives. Tri-Mode is supported with U.3 NVMe drives in either 2.5-inch and 3.5-inch form factor and requires an AnyBay backplane.

**Tri-Mode requires U.3 drives**: Only NVMe drives with a U.3 interface are supported. U.2 drives are not supported. See the Internal drive options section for the U.3 drives supported by the server.

The onboard SATA controller has the following features:

- Controller integrated into the Intel PCH
- 6 Gbps SATA host interface
- Supports up to 12 SATA drives
- Supports RAID-0, 1, 5, 10 up to 8 drives (Intel VROC SATA RAID, previously known as RSTe)
- Supports JBOD
- Supports HDDs and SSDs; can be mixed

**SATA RAID support limited to 8 drives**: The SR630 V3 supports 12 SATA drives connected to the onboard SATA controller, however only the first 8 drives can be configured in VROC SATA RAID arrays. The remaining 4 drives can only be configured as JBOD.

The onboard NVMe support has the following features:

- Controller integrated into the Intel processor
- Supports up to 16 NVMe drives direct connected to onboard ports
- Each drive has PCIe 5.0 x4 host interface
- Supports JBOD only Intel and non-Intel NVMe SSDs
- Supports RAID-0, 1, 10 on Intel and non-Intel NVMe SSDs Intel VROC Standard
- VROC Premium adds RAID-5 support on Intel and non-Intel NVMe SSDs

### Intel VROC onboard RAID

Intel VROC (Virtual RAID on CPU) is a feature of the Intel processor that enables RAID support.

There are two separate functions of VROC in the SR630 V3:

- Intel VROC SATA RAID, formerly known as Intel RSTe
- Intel VROC NVMe RAID

VROC SATA RAID (RSTe) is available and supported with all SATA drives, both SATA SSDs and SATA HDDs. It offers a 6 Gb/s connection to each drive and on the SR630 V3 implements RAID levels 0, 1, 5, and 10. RAID 1 is limited to 2 drives per array, and RAID 10 is limited to 4 drives per array. Hot-spare functionality is also supported.

VROC NVMe RAID offers RAID support for any NVMe drives directly connected to the ports on the server's system board or via adapters such as NVMe retimers or NVMe switch adapters. On the SR630 V3, RAID levels implemented are based on the VROC feature selected as indicated in the following table. RAID 1 is limited to 2 drives per array, and RAID 10 is limited to 4 drives per array. Hot-spare functionality is also supported.

**Performance tip**: For best performance with VROC NVMe RAID, the drives in an array should all be connected to the same processor. Spanning processors is possible however performance will be unpredictable and should be evaluated based on your workload.

The SR630 V3 supports the VROC NVMe RAID offerings listed in the following table.

Tip: These feature codes and part numbers are only for VROC RAID using NVMe drives, not SATA drives

| Part<br>number | Feature<br>code | Description                            | Intel<br>NVMe<br>SSDs | Non-Intel<br>NVMe<br>SSDs | RAID 0 | RAID 1 | RAID 10 | RAID 5 |
|----------------|-----------------|--|-----------------------|---------------------------|--------|--------|---------|--------|
| 4L47A92670     | BZ4W            | Intel VROC RAID1 Only                  | Yes                   | Yes                       | No     | Yes    | No      | No     |
| 4L47A83669     | BR9B            | Intel VROC (VMD NVMe RAID)<br>Standard | Yes                   | Yes                       | Yes    | Yes    | Yes     | No     |
| 4L47A39164     | B96G            | Intel VROC (VMD NVMe RAID)<br>Premium  | Yes                   | Yes                       | Yes    | Yes    | Yes     | Yes    |

Table 44. Intel VROC NVMe RAID ordering information and feature support

Configuration notes:

- If a feature code is ordered in a CTO build, the VROC functionality is enabled in the factory. For field upgrades, order a part number and it will be fulfilled as a Feature on Demand (FoD) license which can then be activated via the XCC management processor user interface.
- The following 5th Gen Intel Xeon Scalable processors do not support Intel VROC RAID1 Only (4L47A92670, BZ4W); Only VROC Standard and VROC Premium are supported:
  - Intel Xeon Bronze 3508U 8C 125W 2.1GHz Processor
  - Intel Xeon Silver 4509Y 8C 125W 2.6GHz Processor
  - Intel Xeon Silver 4510 12C 150W 2.4GHz Processor
  - Intel Xeon Silver 4510T 12C 115W 2.0GHz Processor

Virtualization support: Virtualization support for Intel VROC is as follows:

- VROC SATA RAID (RSTe): VROC SATA RAID is not supported by virtualization hypervisors such as ESXi, KVM, Xen, and Hyper-V. Virtualization is only supported on the onboard SATA ports in AHCI (non-RAID) mode.
- VROC (VMD) NVMe RAID : VROC (VMD) NVMe RAID is supported by ESXi, KVM, Xen, and Hyper-V. ESXi support is limited to RAID 1 only; other RAID levels are not supported. Windows and Linux OSes support VROC RAID NVMe, both for host boot functions and for guest OS function, and RAID-0, 1, 5, and 10 are supported.

For specifications about the RAID adapters and HBAs supported by the SR630 V3, see the ThinkSystem RAID Adapter and HBA Comparison, available from:

https://lenovopress.com/lp1288-lenovo-thinksystem-raid-adapter-and-hba-reference#sr630-v3-support=SR630%2520V3

For details about these adapters, see the relevant product guide:

- SAS HBAs: https://lenovopress.com/servers/options/hba
- RAID adapters: https://lenovopress.com/servers/options/raid

## Internal drive options

The following tables list the drive options for internal storage of the server.

#### 2.5-inch hot-swap drives:

- 2.5-inch hot-swap 12 Gb SAS HDDs
- 2.5-inch hot-swap 24 Gb SAS SSDs
- 2.5-inch hot-swap 6 Gb SATA SSDs
- 2.5-inch hot-swap PCIe 5.0 NVMe SSDs
- 2.5-inch hot-swap PCIe 4.0 NVMe SSDs

#### 2.5-inch 7mm hot-swap drives:

- 7mm 2.5-inch hot-swap 6 Gb SATA SSDs
- 7mm 2.5-inch hot-swap PCIe 4.0 NVMe SSDs

#### EDSFF hot-swap drives:

• E1.S EDSFF hot-swap PCIe 4.0 NVMe SSDs

#### 3.5-inch hot-swap drives:

- 3.5-inch hot-swap 12 Gb SAS HDDs
- 3.5-inch hot-swap 6 Gb SATA HDDs
- 3.5-inch hot-swap 24 Gb SAS SSDs
- 3.5-inch hot-swap 6 Gb SATA SSDs
- 3.5-inch hot-swap PCIe 4.0 NVMe SSDs

#### M.2 drives:

- M.2 SATA drives
- M.2 PCIe 4.0 NVMe drives

**M.2 drive support**: The use of M.2 drives requires an additional adapter as described in the M.2 drives subsection.

**SED support**: The tables include a column to indicate which drives support SED encryption. The encryption functionality can be disabled if needed. Note: Not all SED-enabled drives have "SED" in the description.

| Part number    | Feature<br>code | Description   | SED     |
|----------------|-----------------|---|---------|
|                |                 | Description   | support |
| 2.5-inch hot-s | wap HDDs        | s - 12 Gb SAS 15K   |         |
| 7XB7A00021     | AULV            | ThinkSystem 2.5" 300GB 15K SAS 12Gb Hot Swap 512n HDD         | No      |
| 7XB7A00022     | AULW            | ThinkSystem 2.5" 600GB 15K SAS 12Gb Hot Swap 512n HDD         | No      |
| 7XB7A00023     | AULX            | ThinkSystem 2.5" 900GB 15K SAS 12Gb Hot Swap 512e HDD         | No      |
| 2.5-inch hot-s | wap HDDs        | s - 12 Gb SAS 10K   |         |
| 7XB7A00025     | AULZ            | ThinkSystem 2.5" 600GB 10K SAS 12Gb Hot Swap 512n HDD         | No      |
| 7XB7A00027     | AUM1            | ThinkSystem 2.5" 1.2TB 10K SAS 12Gb Hot Swap 512n HDD         | No      |
| 7XB7A00028     | AUM2            | ThinkSystem 2.5" 1.8TB 10K SAS 12Gb Hot Swap 512e HDD         | No      |
| 4XB7A83970     | BRG7            | ThinkSystem 2.5" 2.4TB 10K SAS 12Gb Hot Swap 512e HDD v2      | No      |
| 2.5-inch hot-s | wap SED         | HDDs - 12 Gb SAS 10K  |         |
| 7XB7A00031     | AUM5            | ThinkSystem 2.5" 600GB 10K SAS 12Gb Hot Swap 512n HDD SED     | Support |
| 7XB7A00033     | B0YX            | ThinkSystem 2.5" 1.2TB 10K SAS 12Gb Hot Swap 512n HDD SED     | Support |
| 4XB7A84038     | BRG8            | ThinkSystem 2.5" 2.4TB 10K SAS 12Gb Hot Swap 512e HDD FIPS v2 | Support |

Table 45. 2.5-inch hot-swap 12 Gb SAS HDDs

#### Table 46. 2.5-inch hot-swap 24 Gb SAS SSDs

| Part number    | Feature<br>code | Description  | SED<br>support | Max<br>Qty |
|----------------|-----------------|--|----------------|------------|
| 2.5-inch hot-s | wap SSDs        | - 24 Gb SAS - Mixed Use/Mainstream (3-5 DWPD)                  |                |            |
| 4XB7A80340     | BNW8            | ThinkSystem 2.5" PM1655 800GB Mixed Use SAS 24Gb HS SSD        | Support        | 12         |
| 4XB7A80341     | BNW9            | ThinkSystem 2.5" PM1655 1.6TB Mixed Use SAS 24Gb HS SSD        | Support        | 12         |
| 4XB7A80342     | BNW6            | ThinkSystem 2.5" PM1655 3.2TB Mixed Use SAS 24Gb HS SSD        | Support        | 12         |
| 4XB7A80343     | BP3K            | ThinkSystem 2.5" PM1655 6.4TB Mixed Use SAS 24Gb HS SSD        | Support        | 12         |
| 2.5-inch hot-s | wap SSDs        | - 24 Gb SAS - Read Intensive/Entry/Capacity (<3 DWPD)          |                |            |
| 4XB7A80318     | BNWC            | ThinkSystem 2.5" PM1653 960GB Read Intensive SAS 24Gb HS SSD   | Support        | 12         |
| 4XB7A80319     | BNWE            | ThinkSystem 2.5" PM1653 1.92TB Read Intensive SAS 24Gb HS SSD  | Support        | 12         |
| 4XB7A80320     | BNWF            | ThinkSystem 2.5" PM1653 3.84TB Read Intensive SAS 24Gb HS SSD  | Support        | 12         |
| 4XB7A80321     | BP3E            | ThinkSystem 2.5" PM1653 7.68TB Read Intensive SAS 24Gb HS SSD  | Support        | 12         |
| 4XB7A80322     | BP3J            | ThinkSystem 2.5" PM1653 15.36TB Read Intensive SAS 24Gb HS SSD | Support        | 12         |
| 4XB7A80323     | BP3D            | ThinkSystem 2.5" PM1653 30.72TB Read Intensive SAS 24Gb HS SSD | Support        | 12         |

Table 48. 2.5-inch hot-swap 6 Gb SATA SSDs

| Part number    | Feature<br>code  |  | SED<br>support | Max<br>Qty |  |
|----------------|--|--|----------------|------------|--|
| 2.5-inch hot-s | 2.5-inch hot-swap SSDs - 6 Gb SATA - Mixed Use/Mainstream (3-5 DWPD) |  |                |            |  |
| 4XB7A90884     | BYM2   | ThinkSystem 2.5" Multi Vendor 480GB Mixed Use SATA 6Gb HS SSD v2 | No             | 12         |  |
| 4XB7A90885     | BYM4   | ThinkSystem 2.5" Multi Vendor 960GB Mixed Use SATA 6Gb HS SSD v2 | No             | 12         |  |

Max Qty

| Part number    | Feature<br>code | Description  | SED<br>support | Max<br>Qty |
|----------------|-----------------|--|----------------|------------|
| 4XB7A90886     | BYM5            | ThinkSystem 2.5" Multi Vendor 1.92TB Mixed Use SATA 6Gb HS SSD v2      | No             | 12         |
| 4XB7A90887     | BYM6            | ThinkSystem 2.5" Multi Vendor 3.84TB Mixed Use SATA 6Gb HS SSD v2      | No             | 12         |
| 4XB7A82289     | BQ21            | ThinkSystem 2.5" 5400 MAX 480GB Mixed Use SATA 6Gb HS SSD              | Support        | 12         |
| 4XB7A82290     | BQ24            | ThinkSystem 2.5" 5400 MAX 960GB Mixed Use SATA 6Gb HS SSD              | Support        | 12         |
| 4XB7A82291     | BQ22            | ThinkSystem 2.5" 5400 MAX 1.92TB Mixed Use SATA 6Gb HS SSD             | Support        | 12         |
| 4XB7A82292     | BQ23            | ThinkSystem 2.5" 5400 MAX 3.84TB Mixed Use SATA 6Gb HS SSD             | Support        | 12         |
| 4XB7A17125     | BA7Q            | ThinkSystem 2.5" S4620 480GB Mixed Use SATA 6Gb HS SSD                 | No             | 12         |
| 4XB7A17126     | BA4T            | ThinkSystem 2.5" S4620 960GB Mixed Use SATA 6Gb HS SSD                 | No             | 12         |
| 4XB7A17127     | BA4U            | ThinkSystem 2.5" S4620 1.92TB Mixed Use SATA 6Gb HS SSD                | No             | 12         |
| 4XB7A17128     | BK7L            | ThinkSystem 2.5" S4620 3.84TB Mixed Use SATA 6Gb HS SSD                | No             | 12         |
| 2.5-inch hot-s | wap SSDs        | s - 6 Gb SATA - Read Intensive/Entry (<3 DWPD)                         |                |            |
| 4XB7A90872     | BYLQ            | ThinkSystem 2.5" Multi Vendor 240GB Read Intensive SATA 6Gb HS SSD v2  | No             | 12         |
| 4XB7A90873     | BYLR            | ThinkSystem 2.5" Multi Vendor 480GB Read Intensive SATA 6Gb HS SSD v2  | No             | 12         |
| 4XB7A90874     | BYLS            | ThinkSystem 2.5" Multi Vendor 960GB Read Intensive SATA 6Gb HS SSD v2  | No             | 12         |
| 4XB7A90875     | BYLT            | ThinkSystem 2.5" Multi Vendor 1.92TB Read Intensive SATA 6Gb HS SSD v2 | No             | 12         |
| 4XB7A90876     | BYLU            | ThinkSystem 2.5" Multi Vendor 3.84TB Read Intensive SATA 6Gb HS SSD v2 | No             | 12         |
| 4XB7A90877     | BYLV            | ThinkSystem 2.5" Multi Vendor 7.68TB Read Intensive SATA 6Gb HS SSD v2 | No             | 12         |
| 4XB7A87524     | BWKN            | ThinkSystem 2.5" PM893a 480GB Read Intensive SATA 6Gb HS SSD           | Support        | 12         |
| 4XB7A87525     | BWKM            | ThinkSystem 2.5" PM893a 960GB Read Intensive SATA 6Gb HS SSD           | Support        | 12         |
| 4XB7A87526     | BWKL            | ThinkSystem 2.5" PM893a 1.92TB Read Intensive SATA 6Gb HS SSD          | Support        | 12         |
| 4XB7A87527     | BWKK            | ThinkSystem 2.5" PM893a 3.84TB Read Intensive SATA 6Gb HS SSD          | Support        | 12         |
| 4XB7A82258     | BQ1Q            | ThinkSystem 2.5" 5400 PRO 240GB Read Intensive SATA 6Gb HS SSD         | Support        | 12         |
| 4XB7A82259     | BQ1P            | ThinkSystem 2.5" 5400 PRO 480GB Read Intensive SATA 6Gb HS SSD         | Support        | 12         |
| 4XB7A82260     | BQ1R            | ThinkSystem 2.5" 5400 PRO 960GB Read Intensive SATA 6Gb HS SSD         | Support        | 12         |
| 4XB7A82261     | BQ1X            | ThinkSystem 2.5" 5400 PRO 1.92TB Read Intensive SATA 6Gb HS SSD        | Support        | 12         |
| 4XB7A82262     | BQ1S            | ThinkSystem 2.5" 5400 PRO 3.84TB Read Intensive SATA 6Gb HS SSD        | Support        | 12         |
| 4XB7A82263     | BQ1T            | ThinkSystem 2.5" 5400 PRO 7.68TB Read Intensive SATA 6Gb HS SSD        | Support        | 12         |
| 4XB7A72439     | BM8A            | ThinkSystem 2.5" PM893 960GB Read Intensive SATA 6Gb HS SSD            | No             | 12         |
| 4XB7A72441     | BM88            | ThinkSystem 2.5" PM893 3.84TB Read Intensive SATA 6Gb HS SSD           | No             | 12         |
| 4XB7A17072     | B99D            | ThinkSystem 2.5" S4520 240GB Read Intensive SATA 6Gb HS SSD            | No             | 12         |
| 4XB7A17101     | BA7G            | ThinkSystem 2.5" S4520 480GB Read Intensive SATA 6Gb HS SSD            | No             | 12         |
| 4XB7A17102     | BA7H            | ThinkSystem 2.5" S4520 960GB Read Intensive SATA 6Gb HS SSD            | No             | 12         |
| 4XB7A17103     | BA7J            | ThinkSystem 2.5" S4520 1.92TB Read Intensive SATA 6Gb HS SSD           | No             | 12         |
| 4XB7A17104     | BK77            | ThinkSystem 2.5" S4520 3.84TB Read Intensive SATA 6Gb HS SSD           | No             | 12         |
| 4XB7A17105     | BK78            | ThinkSystem 2.5" S4520 7.68TB Read Intensive SATA 6Gb HS SSD           | No             | 12         |

Table 49. 2.5-inch hot-swap PCIe 5.0 NVMe SSDs

| Part number   | Feature<br>code  | Description  | SED<br>support | Max<br>Qty |  |  |
|---------------|--|--|----------------|------------|--|--|
| 2.5-inch SSDs | 2.5-inch SSDs - U.2 PCIe 5.0 NVMe - Read Intensive/Entry (<3 DWPD) |  |                |            |  |  |
| 4XB7A82366    | BTPZ   | ThinkSystem 2.5" U.3 PM1743 1.92TB Read Intensive NVMe PCIe 5.0 x4 HS SSD  | Support        | 12         |  |  |
| 4XB7A82367    | BTQ0   | ThinkSystem 2.5" U.3 PM1743 3.84TB Read Intensive NVMe PCIe 5.0 x4 HS SSD  | Support        | 12         |  |  |
| 4XB7A82368    | BTQ1   | ThinkSystem 2.5" U.3 PM1743 7.68TB Read Intensive NVMe PCIe 5.0 x4 HS SSD  | Support        | 12         |  |  |
| 4XB7A82369    | BTQ2   | ThinkSystem 2.5" U.3 PM1743 15.36TB Read Intensive NVMe PCIe 5.0 x4 HS SSD | Support        | 12         |  |  |

## Table 50. 2.5-inch hot-swap PCIe 4.0 NVMe SSDs

| Part number   | Feature<br>code | Description  | SED<br>support | Max<br>Qty |
|---------------|-----------------|--|----------------|------------|
| 2.5-inch SSDs | s - U.2 PCI     | e 4.0 NVMe - Write Intensive/Performance (10+ DWPD)                          |                |            |
| 4XB7A17158    | ВККҮ            | ThinkSystem 2.5" U.2 P5800X 400GB Write Intensive NVMe PCIe 4.0 x4<br>HS SSD | No             | 12         |
| 4XB7A17159    | BKKZ            | ThinkSystem 2.5" U.2 P5800X 800GB Write Intensive NVMe PCIe 4.0 x4<br>HS SSD | No             | 12         |
| 4XB7A17160    | BMM8            | ThinkSystem 2.5" U.2 P5800X 1.6TB Write Intensive NVMe PCIe 4.0 x4<br>HS SSD | No             | 12         |
| 2.5-inch SSDs | s - U.2 PCI     | e 4.0 NVMe - Mixed Use/Mainstream (3-5 DWPD)                                 | -              |            |
| 4XB7A17129    | BNEG            | ThinkSystem 2.5" U.2 P5620 1.6TB Mixed Use NVMe PCIe 4.0 x4 HS SSD           | Support        | 12         |
| 4XB7A17130    | BNEH            | ThinkSystem 2.5" U.2 P5620 3.2TB Mixed Use NVMe PCIe 4.0 x4 HS SSD           | Support        | 12         |
| 4XB7A17133    | BNEZ            | ThinkSystem 2.5" U.2 P5620 6.4TB Mixed Use NVMe PCIe 4.0 x4 HS SSD           | Support        | 12         |
| 4XB7A17136    | BA4V            | ThinkSystem 2.5" U.2 P5620 12.8TB Mixed Use NVMe PCIe 4.0 x4 HS SSD          | Support        | 12         |
| 2.5-inch SSDs | s - U.3 PCI     | e 4.0 NVMe - Mixed Use/Mainstream (3-5 DWPD)                                 | <u>.</u>       | <u>.</u>   |
| 4XB7A79639    | BNF1            | ThinkSystem 2.5" U.3 7450 MAX 800GB Mixed Use NVMe PCIe 4.0 x4 HS SSD        | Support        | 12         |
| 4XB7A13967    | BNEJ            | ThinkSystem 2.5" U.3 7450 MAX 1.6TB Mixed Use NVMe PCIe 4.0 x4<br>HS SSD     | Support        | 12         |
| 4XB7A13970    | BNEY            | ThinkSystem 2.5" U.3 7450 MAX 3.2TB Mixed Use NVMe PCIe 4.0 x4<br>HS SSD     | Support        | 12         |
| 4XB7A13971    | BNEL            | ThinkSystem 2.5" U.3 7450 MAX 6.4TB Mixed Use NVMe PCIe 4.0 x4<br>HS SSD     | Support        | 12         |
| 4XB7A84056    | BRG0            | ThinkSystem 2.5" U.3 7450 MAX 12.8TB Mixed Use NVMe PCIe 4.0 x4<br>HS SSD    | Support        | 12         |
| 2.5-inch SSDs | s - U.2 PCI     | e 4.0 NVMe - Read Intensive/Entry (<3 DWPD)                                  |                |            |
| 4XB7A90099    | BXMB            | ThinkSystem 2.5" U.2 PM9A3 960GB Read Intensive NVMe PCIe 4.0 x4<br>HS SSD   | Support        | 12         |
|               |                 |  |                |            |

| Part number   | Feature<br>code | Description  | SED<br>support | Max<br>Qty |
|---------------|-----------------|--|----------------|------------|
| 4XB7A90100    | BXMA            | ThinkSystem 2.5" U.2 PM9A3 1.92TB Read Intensive NVMe PCIe 4.0 x4<br>HS SSD  | Support        | 12         |
| 4XB7A90101    | BXM9            | ThinkSystem 2.5" U.2 PM9A3 3.84TB Read Intensive NVMe PCIe 4.0 x4<br>HS SSD  | Support        | 12         |
| 4XB7A13941    | BMGD            | ThinkSystem 2.5" U.2 P5520 1.92TB Read Intensive NVMe PCIe 4.0 x4<br>HS SSD  | Support        | 12         |
| 4XB7A13942    | BMGE            | ThinkSystem 2.5" U.2 P5520 3.84TB Read Intensive NVMe PCIe 4.0 x4<br>HS SSD  | Support        | 12         |
| 4XB7A13943    | BNEF            | ThinkSystem 2.5" U.2 P5520 7.68TB Read Intensive NVMe PCIe 4.0 x4<br>HS SSD  | Support        | 12         |
| 4XB7A13631    | BNEQ            | ThinkSystem 2.5" U.2 P5520 15.36TB Read Intensive NVMe PCIe 4.0 x4 HS SSD    | Support        | 12         |
| 2.5-inch SSDs | s - U.3 PCI     | e 4.0 NVMe - Read Intensive/Entry (<3 DWPD)                                  |                |            |
| 4XB7A91176    | BZC1            | ThinkSystem 2.5" U.3 6500 ION 30.72TB Read Intensive NVMe PCIe 4.0 x4 HS SSD | Support        | 12         |
| 4XB7A81952    | BPKY            | ThinkSystem 2.5" U.3 PM1733a 3.84TB Read Intensive NVMe PCIe 4.0 x4 HS SSD   | Support        | 12         |
| 4XB7A81953    | BPKZ            | ThinkSystem 2.5" U.3 PM1733a 7.68TB Read Intensive NVMe PCIe 4.0 x4 HS SSD   | Support        | 12         |
| 4XB7A79646    | BNF3            | ThinkSystem 2.5" U.3 7450 PRO 960GB Read Intensive NVMe PCIe 4.0 x4 HS SSD   | Support        | 12         |
| 4XB7A79647    | BNF2            | ThinkSystem 2.5" U.3 7450 PRO 1.92TB Read Intensive NVMe PCIe 4.0 x4 HS SSD  | Support        | 12         |
| 4XB7A79648    | BNF5            | ThinkSystem 2.5" U.3 7450 PRO 3.84TB Read Intensive NVMe PCIe 4.0 x4 HS SSD  | Support        | 12         |
| 4XB7A79649    | BNF4            | ThinkSystem 2.5" U.3 7450 PRO 7.68TB Read Intensive NVMe PCIe 4.0 x4 HS SSD  | Support        | 12         |
| 4XB7A83097    | BQAV            | ThinkSystem 2.5" U.3 7450 PRO 15.36TB Read Intensive NVMe PCIe 4.0 x4 HS SSD | Support        | 12         |

| Part number  | Feature<br>code | Description  | SED<br>support | Max<br>Qty |
|--------------|-----------------|--|----------------|------------|
| 7mm 2.5-inch | hot-swap        | SSDs - 6 Gb SATA - Read Intensive/Entry (<3 DWPD)              | -              | -          |
| 4XB7A82264   | BQ1U            | ThinkSystem 7mm 5400 PRO 240GB Read Intensive SATA 6Gb HS SSD  | Support        | 2          |
| 4XB7A82265   | BQ1V            | ThinkSystem 7mm 5400 PRO 480GB Read Intensive SATA 6Gb HS SSD  | Support        | 2          |
| 4XB7A82266   | BQ1W            | ThinkSystem 7mm 5400 PRO 960GB Read Intensive SATA 6Gb HS SSD  | Support        | 2          |
| 4XB7A82267   | BR13            | ThinkSystem 7mm 5400 PRO 1.92TB Read Intensive SATA 6Gb HS SSD | Support        | 2          |
| 4XB7A82268   | BR12            | ThinkSystem 7mm 5400 PRO 3.84TB Read Intensive SATA 6Gb HS SSD | Support        | 2          |
| 4XB7A82269   | BR11            | ThinkSystem 7mm 5400 PRO 7.68TB Read Intensive SATA 6Gb HS SSD | Support        | 2          |
| 4XB7A17106   | BK79            | ThinkSystem 7mm S4520 240GB Read Intensive SATA 6Gb HS SSD     | No             | 2          |
| 4XB7A17107   | BK7A            | ThinkSystem 7mm S4520 480GB Read Intensive SATA 6Gb HS SSD     | No             | 2          |
| 4XB7A17108   | BK7B            | ThinkSystem 7mm S4520 960GB Read Intensive SATA 6Gb HS SSD     | No             | 2          |

Table 51. 7mm 2.5-inch hot-swap 6 Gb SATA SSDs

## Table 52. 7mm 2.5-inch hot-swap PCIe 4.0 NVMe SSDs

| Part number  | Feature<br>code | Description  | SED<br>support | Max<br>Qty |
|--------------|-----------------|--|----------------|------------|
| 7mm 2.5-inch | hot-swap        | SSDs - PCIe 4.0 NVMe - Read Intensive/Entry (<3 DWPD)                      |                |            |
| 4XB7A90096   | BXMN            | ThinkSystem 7mm U.2 PM9A3 960GB Read Intensive NVMe PCIe 4.0 x4 HS SSD     | Support        | 2          |
| 4XB7A90097   | BXMM            | ThinkSystem 7mm U.2 PM9A3 1.92TB Read Intensive NVMe PCIe 4.0 x4 HS SSD    | Support        | 2          |
| 4XB7A90098   | BXML            | ThinkSystem 7mm U.2 PM9A3 3.84TB Read Intensive NVMe PCIe 4.0 x4 HS SSD    | Support        | 2          |
| 4XB7A82853   | BPZ4            | ThinkSystem 7mm U.3 7450 PRO 960GB Read Intensive NVMe PCIe 4.0 x4 HS SSD  | Support        | 2          |
| 4XB7A82855   | BPZ5            | ThinkSystem 7mm U.3 7450 PRO 1.92TB Read Intensive NVMe PCIe 4.0 x4 HS SSD | Support        | 2          |
| 4XB7A82856   | BPZ6            | ThinkSystem 7mm U.3 7450 PRO 3.84TB Read Intensive NVMe PCIe 4.0 x4 HS SSD | Support        | 2          |

## Table 53. E1.S EDSFF hot-swap PCIe 4.0 NVMe SSDs

| Part number  | Feature<br>code | Description   | SED<br>support | Max<br>Qty |
|--------------|-----------------|---|----------------|------------|
| E1.S hot-swa | o SSDs - P      | Cle 4.0 NVMe - Read Intensive/Entry (<3 DWPD)                                 |                |            |
| 4XB7A13998   | BP3L            | ThinkSystem E1.S 5.9mm 7450 PRO 3.84TB Read Intensive NVMe PCIe 4.0 x4 HS SSD | Support        | 16         |
| 4XB7A80499   | BPKW            | ThinkSystem E1.S 5.9mm 7450 PRO 7.68TB Read Intensive NVMe PCIe 4.0 x4 HS SSD | Support        | 16         |

|                | Feature  |   | SED     | Max |
|----------------|----------|---|---------|-----|
| Part number    | code     | Description   | support | Qty |
| 3.5-inch hot-s | wap HDDs | s - 12 Gb NL SAS  |         | -   |
| 7XB7A00042     | AUU5     | ThinkSystem 3.5" 2TB 7.2K SAS 12Gb Hot Swap 512n HDD      | No      | 4   |
| 7XB7A00043     | AUU6     | ThinkSystem 3.5" 4TB 7.2K SAS 12Gb Hot Swap 512n HDD      | No      | 4   |
| 7XB7A00044     | AUU7     | ThinkSystem 3.5" 6TB 7.2K SAS 12Gb Hot Swap 512e HDD      | No      | 4   |
| 7XB7A00045     | B0YR     | ThinkSystem 3.5" 8TB 7.2K SAS 12Gb Hot Swap 512e HDD      | No      | 4   |
| 7XB7A00046     | AUUG     | ThinkSystem 3.5" 10TB 7.2K SAS 12Gb Hot Swap 512e HDD     | No      | 4   |
| 7XB7A00067     | B117     | ThinkSystem 3.5" 12TB 7.2K SAS 12Gb Hot Swap 512e HDD     | No      | 4   |
| 4XB7A13906     | B496     | ThinkSystem 3.5" 14TB 7.2K SAS 12Gb Hot Swap 512e HDD     | No      | 4   |
| 4XB7A13911     | B7EZ     | ThinkSystem 3.5" 16TB 7.2K SAS 12Gb Hot Swap 512e HDD     | No      | 4   |
| 4XB7A38266     | BCFP     | ThinkSystem 3.5" 18TB 7.2K SAS 12Gb Hot Swap 512e HDD     | No      | 4   |
| 4XB7A80353     | BPKU     | ThinkSystem 3.5" 20TB 7.2K SAS 12Gb Hot Swap 512e HDD     | No      | 4   |
| 4XB7A83766     | BTR7     | ThinkSystem 3.5" 22TB 7.2K SAS 12Gb Hot Swap 512e HDD     | Support | 4   |
| 3.5-inch hot-s | wap SED  | HDDs - 12 Gb NL SAS                                       | •       | •   |
| 7XB7A00066     | B0YQ     | ThinkSystem 3.5" 8TB 7.2K SAS 12Gb Hot Swap 512e HDD FIPS | Support | 4   |

Table 54. 3.5-inch hot-swap 12 Gb SAS HDDs

## Table 55. 3.5-inch hot-swap 6 Gb SATA HDDs

| Part number    | Feature<br>code | Description   | SED<br>support | Max<br>Qty |
|----------------|-----------------|---|----------------|------------|
| 3.5-inch hot-s | wap HDD         | s - 6 Gb NL SATA                                      |                |            |
| 7XB7A00049     | AUUF            | ThinkSystem 3.5" 1TB 7.2K SATA 6Gb Hot Swap 512n HDD  | No             | 4          |
| 7XB7A00050     | AUUD            | ThinkSystem 3.5" 2TB 7.2K SATA 6Gb Hot Swap 512n HDD  | No             | 4          |
| 7XB7A00051     | AUU8            | ThinkSystem 3.5" 4TB 7.2K SATA 6Gb Hot Swap 512n HDD  | No             | 4          |
| 7XB7A00052     | AUUA            | ThinkSystem 3.5" 6TB 7.2K SATA 6Gb Hot Swap 512e HDD  | No             | 4          |
| 7XB7A00053     | AUU9            | ThinkSystem 3.5" 8TB 7.2K SATA 6Gb Hot Swap 512e HDD  | No             | 4          |
| 7XB7A00054     | AUUB            | ThinkSystem 3.5" 10TB 7.2K SATA 6Gb Hot Swap 512e HDD | No             | 4          |
| 7XB7A00068     | B118            | ThinkSystem 3.5" 12TB 7.2K SATA 6Gb Hot Swap 512e HDD | No             | 4          |
| 4XB7A13907     | B497            | ThinkSystem 3.5" 14TB 7.2K SATA 6Gb Hot Swap 512e HDD | No             | 4          |
| 4XB7A13914     | B7F0            | ThinkSystem 3.5" 16TB 7.2K SATA 6Gb Hot Swap 512e HDD | No             | 4          |
| 4XB7A38130     | BCFH            | ThinkSystem 3.5" 18TB 7.2K SATA 6Gb Hot Swap 512e HDD | No             | 4          |
| 4XB7A80354     | BPKV            | ThinkSystem 3.5" 20TB 7.2K SATA 6Gb Hot Swap 512e HDD | No             | 4          |
| 4XB7A83765     | BTR8            | ThinkSystem 3.5" 22TB 7.2K SATA 6Gb Hot Swap 512e HDD | Support        | 4          |

|                | Feature  |  | SED     | Max |
|----------------|----------|--|---------|-----|
| Part number    | code     | Description  | support | Qty |
| 3.5-inch hot-s | wap SSDs | - 24 Gb SAS - Mixed Use/Mainstream (3-5 DWPD)                  |         |     |
| 4XB7A80344     | BNW7     | ThinkSystem 3.5" PM1655 800GB Mixed Use SAS 24Gb HS SSD        | Support | 4   |
| 4XB7A80345     | BNWA     | ThinkSystem 3.5" PM1655 1.6TB Mixed Use SAS 24Gb HS SSD        | Support | 4   |
| 4XB7A80346     | BNWB     | ThinkSystem 3.5" PM1655 3.2TB Mixed Use SAS 24Gb HS SSD        | Support | 4   |
| 4XB7A80347     | BP3G     | ThinkSystem 3.5" PM1655 6.4TB Mixed Use SAS 24Gb HS SSD        | Support | 4   |
| 3.5-inch hot-s | wap SSDs | - 24 Gb SAS - Read Intensive/Entry/Capacity (<3 DWPD)          |         |     |
| 4XB7A80324     | BNWD     | ThinkSystem 3.5" PM1653 960GB Read Intensive SAS 24Gb HS SSD   | Support | 4   |
| 4XB7A80325     | BNWG     | ThinkSystem 3.5" PM1653 1.92TB Read Intensive SAS 24Gb HS SSD  | Support | 4   |
| 4XB7A80326     | BNWH     | ThinkSystem 3.5" PM1653 3.84TB Read Intensive SAS 24Gb HS SSD  | Support | 4   |
| 4XB7A80327     | BP3F     | ThinkSystem 3.5" PM1653 7.68TB Read Intensive SAS 24Gb HS SSD  | Support | 4   |
| 4XB7A80328     | BP3H     | ThinkSystem 3.5" PM1653 15.36TB Read Intensive SAS 24Gb HS SSD | Support | 4   |

Table 56. 3.5-inch hot-swap 24 Gb SAS SSDs

| Part number    | Feature<br>code | Description   | SED<br>support | Max<br>Qty |
|----------------|-----------------|---|----------------|------------|
| 3.5-inch hot-s | wap SSDs        | - 6 Gb SATA - Mixed Use/Mainstream (3-5 DWPD)                             | 4              | <u>.</u>   |
| 4XB7A90888     | BYM3            | ThinkSystem 3.5" Multi Vendor 480GB Mixed Use SATA 6Gb HS SSD v2          | No             | 4          |
| 4XB7A90889     | BYM7            | ThinkSystem 3.5" Multi Vendor 960GB Mixed Use SATA 6Gb HS SSD v2          | No             | 4          |
| 4XB7A90890     | BYM8            | ThinkSystem 3.5" Multi Vendor 1.92TB Mixed Use SATA 6Gb HS SSD v2         | No             | 4          |
| 4XB7A90891     | BYLX            | ThinkSystem 3.5" Multi Vendor 3.84TB Mixed Use SATA 6Gb HS SSD v2         | No             | 4          |
| 4XB7A17137     | BA4W            | ThinkSystem 3.5" S4620 480GB Mixed Use SATA 6Gb HS SSD                    | No             | 4          |
| 4XB7A17138     | BA4X            | ThinkSystem 3.5" S4620 960GB Mixed Use SATA 6Gb HS SSD                    | No             | 4          |
| 4XB7A17139     | BA4Y            | ThinkSystem 3.5" S4620 1.92TB Mixed Use SATA 6Gb HS SSD                   | No             | 4          |
| 4XB7A17140     | BK7P            | ThinkSystem 3.5" S4620 3.84TB Mixed Use SATA 6Gb HS SSD                   | No             | 4          |
| 3.5-inch hot-s | wap SSDs        | - 6 Gb SATA - Read Intensive/Entry (<3 DWPD)                              |                |            |
| 4XB7A90878     | BYLW            | ThinkSystem 3.5" Multi Vendor 240GB Read Intensive SATA 6Gb HS<br>SSD v2  | No             | 4          |
| 4XB7A90879     | BYLJ            | ThinkSystem 3.5" Multi Vendor 480GB Read Intensive SATA 6Gb HS<br>SSD v2  | No             | 4          |
| 4XB7A90880     | BYLY            | ThinkSystem 3.5" Multi Vendor 960GB Read Intensive SATA 6Gb HS<br>SSD v2  | No             | 4          |
| 4XB7A90881     | BYLZ            | ThinkSystem 3.5" Multi Vendor 1.92TB Read Intensive SATA 6Gb HS SSD v2    | No             | 4          |
| 4XB7A90882     | BYM0            | ThinkSystem 3.5" Multi Vendor 3.84TB Read Intensive SATA 6Gb HS<br>SSD v2 | No             | 4          |
| 4XB7A90883     | BYM1            | ThinkSystem 3.5" Multi Vendor 7.68TB Read Intensive SATA 6Gb HS SSD v2    | No             | 4          |
| 4XB7A17118     | BA7K            | ThinkSystem 3.5" S4520 240GB Read Intensive SATA 6Gb HS SSD               | No             | 4          |
| 4XB7A17119     | BA7L            | ThinkSystem 3.5" S4520 480GB Read Intensive SATA 6Gb HS SSD               | No             | 4          |
| 4XB7A17120     | BA7M            | ThinkSystem 3.5" S4520 960GB Read Intensive SATA 6Gb HS SSD               | No             | 4          |
| 4XB7A17121     | BA7N            | ThinkSystem 3.5" S4520 1.92TB Read Intensive SATA 6Gb HS SSD              | No             | 4          |
| 4XB7A17122     | BK7F            | ThinkSystem 3.5" S4520 3.84TB Read Intensive SATA 6Gb HS SSD              | No             | 4          |
| 4XB7A17123     | BK7G            | ThinkSystem 3.5" S4520 7.68TB Read Intensive SATA 6Gb HS SSD              | No             | 4          |

Table 58. 3.5-inch hot-swap 6 Gb SATA SSDs

| Part number   | Feature<br>code   | Description  | SED<br>support | Max<br>Qty |
|---------------|---|--|----------------|------------|
| 3.5-inch SSDs | s - U.2 PCI   | e 4.0 NVMe - Write Intensive/Performance (10+ DWPD)                          | •              | •          |
| 4XB7A17161    | BMM7  | ThinkSystem 3.5" U.2 P5800X 400GB Write Intensive NVMe PCIe 4.0 x4<br>HS SSD | No             | 4          |
| 4XB7A17162    | BMM5  | ThinkSystem 3.5" U.2 P5800X 800GB Write Intensive NVMe PCIe 4.0 x4<br>HS SSD | No             | 4          |
| 4XB7A77070    | BMM6  | ThinkSystem 3.5" U.2 P5800X 1.6TB Write Intensive NVMe PCIe 4.0 x4<br>HS SSD | No             | 4          |
| 3.5-inch SSDs | s - U.2 PCI   | e 4.0 NVMe - Mixed Use/Mainstream (3-5 DWPD)                                 | •              | •          |
| 4XB7A17141    | KB7A17141         BNEK         ThinkSystem 3.5" U.2 P5620 1.6TB Mixed Use NVMe PCIe 4.0 x4 HS           SSD         SSD |  | Support        | 4          |
| 4XB7A17143    | BNEM  | ThinkSystem 3.5" U.2 P5620 3.2TB Mixed Use NVMe PCIe 4.0 x4 HS<br>SSD        | Support        | 4          |
| 4XB7A17144    | BNEN  | ThinkSystem 3.5" U.2 P5620 6.4TB Mixed Use NVMe PCIe 4.0 x4 HS<br>SSD        | Support        | 4          |
| 4XB7A17148    | BNEP  | ThinkSystem 3.5" U.2 P5620 12.8TB Mixed Use NVMe PCIe 4.0 x4 HS SSD          | Support        | 4          |
| 3.5-inch SSDs | s - U.2 PCI   | e 4.0 NVMe - Read Intensive/Entry (<3 DWPD)                                  |                |            |
| 4XB7A13632    | BNES  | ThinkSystem 3.5" U.2 P5520 1.92TB Read Intensive NVMe PCIe 4.0 x4<br>HS SSD  | Support        | 4          |
| 4XB7A76777    | BNET  | ThinkSystem 3.5" U.2 P5520 3.84TB Read Intensive NVMe PCIe 4.0 x4<br>HS SSD  | Support        | 4          |
| 4XB7A76778    | BNEU  | ThinkSystem 3.5" U.2 P5520 7.68TB Read Intensive NVMe PCIe 4.0 x4<br>HS SSD  | Support        | 4          |
| 4XB7A76779    | BNF0  | ThinkSystem 3.5" U.2 P5520 15.36TB Read Intensive NVMe PCIe 4.0 x4 HS SSD    | Support        | 4          |

Table 59. 3.5-inch hot-swap PCIe 4.0 NVMe SSDs

## Table 60. M.2 SATA drives

| Part number  | Feature<br>code                                       | Description  | SED<br>support | Max<br>Qty |  |  |  |  |
|--------------|---|--|----------------|------------|--|--|--|--|
| M.2 SSDs - 6 | M.2 SSDs - 6 Gb SATA - Read Intensive/Entry (<3 DWPD) |  |                |            |  |  |  |  |
| 4XB7A89422   | BYF7  | ThinkSystem M.2 ER3 240GB Read Intensive SATA 6Gb NHS SSD      | Support        | 2          |  |  |  |  |
| 4XB7A90049   | BYF8  | ThinkSystem M.2 ER3 480GB Read Intensive SATA 6Gb NHS SSD      | Support        | 2          |  |  |  |  |
| 4XB7A90230   | BYF9  | ThinkSystem M.2 ER3 960GB Read Intensive SATA 6Gb NHS SSD      | Support        | 2          |  |  |  |  |
| 4XB7A82286   | BQ1Z  | ThinkSystem M.2 5400 PRO 240GB Read Intensive SATA 6Gb NHS SSD | Support        | 2          |  |  |  |  |
| 4XB7A82287   | BQ1Y  | ThinkSystem M.2 5400 PRO 480GB Read Intensive SATA 6Gb NHS SSD | Support        | 2          |  |  |  |  |
| 4XB7A82288   | BQ20  | ThinkSystem M.2 5400 PRO 960GB Read Intensive SATA 6Gb NHS SSD | Support        | 2          |  |  |  |  |
| 7N47A00130   | AUUV  | ThinkSystem M.2 128GB SATA 6Gbps Non-Hot Swap SSD              | No             | 2          |  |  |  |  |

Table 61. M.2 PCIe 4.0 NVMe drives

| Part number<br>M.2 SSDs - P0 | Feature<br>code<br>Cle 4.0 NV | Description<br>Me - Read Intensive/Entry (<3 DWPD)                     | SED<br>support | Max<br>Qty |
|------------------------------|-------------------------------|--|----------------|------------|
| 4XB7A90102                   | BXMH                          | ThinkSystem M.2 PM9A3 960GB Read Intensive NVMe PCIe 4.0 x4<br>NHS SSD | Support        | 2          |
| 4XB7A13999                   | BKSR                          | ThinkSystem M.2 7450 PRO 960GB Read Intensive NVMe PCIe 4.0 x4 NHS SSD | Support        | 2          |

#### USB memory key

For general portable storage needs, the server also supports the USB memory key option that is listed in the following table.

Table 62. USB memory key

| Part number | Feature | Description                              |
|-------------|---------|--|
| 4X77A77065  | BNWN    | ThinkSystem USB 32GB USB 3.0 Flash Drive |

### Internal backup units

The server does not supports any internal backup units, such as tape drives or RDX drives. External backup units are available as described in the External backup units section.

## **Optical drives**

The server supports the external USB optical drive listed in the following table.

Table 63. External optical drive

| Part number | Feature code | Description  |
|-------------|--------------|--|
| 7XA7A05926  | AVV8         | ThinkSystem External USB DVD RW Optical Disk Drive |

The drive is based on the Lenovo Slim DVD Burner DB65 drive and supports the following formats: DVD-RAM, DVD-RW, DVD+RW, DVD+R, DVD-R, DVD-ROM, DVD-R DL, CD-RW, CD-R, CD-ROM.

## I/O expansion

The SR630 V3 supports a total of up to 5x PCIe slots, 3x at the rear and 2x at the front, plus 1x OCP 3.0 SFF slot for networking. The OCP slot can be either at the front or at the rear (but not both). Slot availability is based on riser selection and drive bays configured. The use of slot 3 and the front slots require that both processors be installed.

**Internal (CFF) RAID adapter/HBA**: For configurations with 2.5-inch front drive bays, an internal RAID adapter or HBA (CFF, custom form factor) can be installed in a dedicated space and cabled to a PCIe 4.0 x8 connector, thereby freeing up a slot for other purposes.

Topics in this section:

- Rear slots
- Front slots
- Serial port
- Slot field upgrades

### **Rear slots**

The following figure shows the locations of the rear-accessible slots for each configuration selection. The OCP slot is located below the PCIe slots.




Figure 15. SR630 V3 rear slot configurations

The rear-accessible slots and riser cards are as follows:

- Riser 1: Slots 1 & 2 (connect to CPU 1)
  - Slot 1: Low Profile, PCIe x16
  - Slot 2: Low Profile or FHHL, PCIe x16 (only in configuration A, B, and E in the above figure)
- Riser 2: Slot 3 (connects to CPU 2)
  - Slot 3: Low Profile or FHHL, PCIe x16 (only in configuration A and C)

The PCIe slots can be configured as PCIe 5.0 (Gen 5) or PCIe 4.0 (Gen 4) depending on your workload requirements.

The following table lists the ordering information for the PCIe slots in the SR630 V3. The Cfg column matches the slot configurations shown in the preceding figure. The table is divided up into configurations with Gen5 slots with Gen4, and configurations with only Gen4 slots. Ordering information is as follows:

- For CTO orders, order the feature codes listed for the configuration, both riser and cage feature codes (2, 3, or 4 feature codes, depending on the configuration)
- For field upgrades, order the part numbers listed for the configuration (1 or 2 part numbers, depending on the configuration). The part numbers include both the risers and cages needed for that configuration.

**No slots**: It is also possible to build a configuration without any slots, in which case slot fillers will be derived in the configurator. Slots can be added later as field upgrades using option part numbers as listed in the Field upgrades table.

|      |                             | Feature            | s    |   | Slot           |                |                |   |
|------|-----------------------------|--------------------|------|---|----------------|----------------|----------------|---|
| Cfg  | Part number                 | Riser              | Cage | Description (part number)                                       |                | Gen5, Blue     |                | Purpose   |
| Rea  | r slots - Gen 5             | •                  | •    |   | Slot 1         | Slot 2         | Slot 3         |   |
|      | 4XH7A83845                  | BLKB               | BLK9 | ThinkSystem V3 1U x16/x16<br>PCIe G5 Riser1 LP+LP               | Gen5 x16<br>LP | Gen5 x16<br>LP |                | 3x Low Profile  |
| A    | 4XH7A88518 or<br>4XH7A83843 | BVHN<br>or<br>BLKA | BLK6 | ThinkSystem V3 1U x16 PCIe G5<br>Riser 2 v2                     |                |                | Gen5 x16<br>LP | slots (3x Gen5)                                       |
| В    | 4XH7A83844                  | BLKB               | BLK8 | ThinkSystem V3 1U x16/x16<br>PCIe G5 Riser1 LP+FH               | Gen5 x16<br>LP | Gen5 x16<br>LP | No slot        | 2x slots,<br>1xLP+1xFH,<br>both to CPU 1<br>(2x Gen5) |
|      | 4XH7A85014                  | BP39               | BP3A | ThinkSystem V3 1U x16 PCIe G5<br>Riser1 with Full Height Slot3  | Gen5 x16<br>LP | No slot        |                | 2x slots: 1LP +<br>1FH, one to                        |
| С    | 4XH7A88518 or<br>4XH7A83843 | BVHN<br>or<br>BLKA | BLK6 | ThinkSystem V3 1U x16 PCIe G5<br>Riser 2 v2                     |                |                | Gen5 x16<br>FH | each CPU (2x<br>Gen5)                                 |
| D    | 4XH7A85013                  | BP39               | BLK6 | ThinkSystem V3 1U x16 PCIe G5<br>Riser1 with Rear drive         | Gen5 x16<br>LP | Drive          | Drive          | Supports 2x<br>2.5-inch drives<br>(1x Gen5 slots)     |
| E    | 4XH7A83845                  | BLKB               | BLK9 | ThinkSystem V3 1U x16/x16<br>PCIe G5 Riser1 LP+LP               | Gen5 x16<br>LP | Gen5 x16<br>LP | Drives         | Supports 2x<br>7mm drives (2x<br>Gen5 slots)          |
| Rear | r slots - Gen 4             |                    |      |   | Slot 1         | Slot 3         | Slot 3         |   |
| A    | 4XH7A83847                  | BLKF               | BLK9 | ThinkSystem V3 1U x16/x16<br>PCIe G4 Riser1 LP+LP Option Kit    | Gen4 x16<br>LP | Gen4 x16<br>LP |                | 3x Low Profile  |
| A    | 4XH7A83849                  | BLKG               | BLK6 | ThinkSystem V3 1U x16 PCIe G4<br>Riser 2 Option Kit             |                |                | Gen4 x16<br>LP | slots (2x Gen4)                                       |
| В    | 4XH7A83846                  | BLKF               | BLK8 | ThinkSystem V3 1U x16/x16<br>PCIe G4 Riser1 LP+FH Option<br>Kit | Gen4 x16<br>LP | Gen4 x16<br>FH | No slot        | 2x slots,<br>1xLP+1xFH,<br>both to CPU 1<br>(2x Gen4) |
| D    | 4XH7A83848                  | BLKE               | BLK6 | ThinkSystem V3 1U x16 PCIe G4<br>Riser 1 with Rear drive        | Gen4 x16<br>LP | Drive          | Drive          | Supports 2x<br>2.5-inch drives<br>(1x Gen4 slot)      |
| E    | 4XH7A83847                  | BLKF               | BLK9 | ThinkSystem V3 1U x16/x16<br>PCIe G4 Riser1 LP+LP Option Kit    | Gen4 x16<br>LP | Gen4 x16<br>LP | Drives         | Supports 2x<br>7mm drives (2x<br>Gen4 slots)          |

| Table 64. Riser slot ordering information | Table 64. | . Riser slot ordering information | on |
|---|-----------|-----------------------------------|----|
|---|-----------|-----------------------------------|----|

Configuration rules:

• For best performance, install PCIe 5.0 adapters in PCIe 5.0 (Gen5) slots

### Front slots

As an addition or alternative to the rear slots, the SR630 V3 supports slots at the front of the server.

The following figure shows the locations of the front-accessible slots.




Figure 16. SR630 V3 front slots

The front-accessible slots and riser cards are as follows:

- Slot 4: Low Profile, PCIe 4.0 x16 or PCIe 4.0 x8 (see the configuration notes below)
- Slot 5: FHHL, PCIe 4.0 x16
- Slot 6: OCP 3.0 slot (PCIe 4.0 x16)

Ordering information is listed in the following table.

#### Table 65. Front slots

| Part number   | Feature code     | Description                                     |  |  |  |
|---|------------------|---|--|--|--|
| Slot 4 (Riser 3)  |                  |   |  |  |  |
| CTO only BQ2H ThinkSystem SR630 V3/SR635 V3 Front x16 LP PCIe G4 Riser3 |                  |   |  |  |  |
| Slot 5 (Riser 4)  | Slot 5 (Riser 4) |   |  |  |  |
| CTO only  | BQ2G             | ThinkSystem V3 1U Front x16 FHFL PCIe G4 Riser4 |  |  |  |

Configuration notes:

- The use of front slots requires base feature code BQ7M as described in the Base feature codes section
- Slot 4 is a PCIe 4.0 x16 slot in the following configurations
  - Front drive bays are 4x 2.5-inch NVMe; or
  - Front drive bays are 4x 2.5-inch AnyBay and the drive bays are connected using a RAID adapter in Tri-Mode
- Slot 4 is a PCIe 4.0 x8 slot (physically x16) in the following configuration:
  - Front drive bays are 4x 2.5-inch AnyBay connected using onboard NVMe ports
- Front slots can be used in conjunction with rear drive bays. See the table of configurations in the Overview 2.5-inch front bays with front slots section for specifics.
- The front OCP slot is automatically derived by the configurator with riser 4 (slot 5)
- The front and rear OCP slots are mutually exclusive; when the front OCP slot is configured, the rear OCP slot is disconnected
- The use of the Lenovo Neptune Liquid to Air (L2A) Module (feature BRU2) is not supported
- The use of the security bezel is not supported

### Serial port

The SR630 V3 optionally supports a RS-232 serial port by adding a COM port bracket to either slot 2 or slot 3. Ordering information is shown in the following table.

No front slot support: The serial port is not supported in the front PCIe slots

Table 66. Serial port

| Part number | Feature code | Description                               |
|-------------|--------------|---|
| 4X97A82921  | BMNJ         | ThinkSystem V2/V3 1U COM Port Upgrade Kit |

The bracket is shown in the following figure. The option part number includes both Low Profile and Full Height brackets.

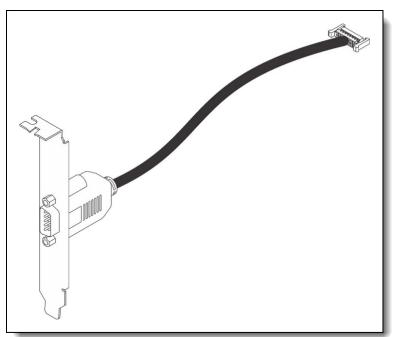


Figure 17. ThinkSystem V2/V3 1U COM Port Upgrade Kit

#### Slot field upgrades

Slot configurations can also be ordered as field upgrades using option part numbers, as listed in the following table.

Table 67. Slot field upgrades

| Part number       | Description   |  |  |  |  |  |
|-------------------|---|--|--|--|--|--|
| Riser 1 field upg | Riser 1 field upgrades - PCIe Gen5                          |  |  |  |  |  |
| 4XH7A83844        | ThinkSystem V3 1U x16/x16 PCIe G5 Riser1 LP+FH              |  |  |  |  |  |
| 4XH7A83845        | ThinkSystem V3 1U x16/x16 PCIe G5 Riser1 LP+LP              |  |  |  |  |  |
| 4XH7A85013        | ThinkSystem V3 1U x16 PCIe G5 Riser1 with Rear drive        |  |  |  |  |  |
| 4XH7A85014        | ThinkSystem V3 1U x16 PCIe G5 Riser1 with Full Height Slot3 |  |  |  |  |  |
| Riser 1 field upg | rades - PCIe Gen4   |  |  |  |  |  |
| 4XH7A83846        | ThinkSystem V3 1U x16/x16 PCIe G4 Riser1 LP+FH Option Kit   |  |  |  |  |  |
| 4XH7A83847        | ThinkSystem V3 1U x16/x16 PCIe G4 Riser1 LP+LP Option Kit   |  |  |  |  |  |
| 4XH7A83848        | ThinkSystem V3 1U x16 PCIe G4 Riser 1 with Rear drive       |  |  |  |  |  |
| Riser 2 field upg | Riser 2 field upgrades                                      |  |  |  |  |  |
| 4XH7A83843        | ThinkSystem V3 1U x16 PCIe G5 Riser 2 Option Kit            |  |  |  |  |  |
| 4XH7A83849        | ThinkSystem V3 1U x16 PCIe G4 Riser 2 Option Kit            |  |  |  |  |  |

## **Network adapters**

The SR630 V3 has a dedicated OCP 3.0 SFF slot with PCIe 5.0 x16 host interface. See Figure 3 for the location of the OCP slot.

The following table lists the supported OCP adapters. One port can optionally be shared with the XCC management processor for Wake-on-LAN and NC-SI support. Only 1 OCP card can be installed in the server.

| Part<br>number | Feature<br>code | Description  | Maximum<br>supported |
|----------------|-----------------|--|----------------------|
| Gigabit Ethern | iet             |  |                      |
| 4XC7A08235     | B5T1            | ThinkSystem Broadcom 5719 1GbE RJ45 4-port OCP Ethernet Adapter                  | 1                    |
| 4XC7A08277     | B93E            | ThinkSystem Intel I350 1GbE RJ45 4-port OCP Ethernet Adapter                     | 1                    |
| 10 Gb Etherne  | et - 10GBA      | ASE-T  |                      |
| 4XC7A08236     | B5ST            | ThinkSystem Broadcom 57416 10GBASE-T 2-port OCP Ethernet Adapter                 | 1                    |
| 4XC7A08240     | B5T4            | ThinkSystem Broadcom 57454 10GBASE-T 4-port OCP Ethernet Adapter                 | 1                    |
| 4XC7A08278     | BCD5            | ThinkSystem Intel X710-T2L 10GBASE-T 2-port OCP Ethernet Adapter                 | 1                    |
| 4XC7A80268     | BPPY            | ThinkSystem Intel X710-T4L 10GBase-T 4-Port OCP Ethernet Adapter                 | 1                    |
| 25 Gb Etherne  | et              |  |                      |
| 4XC7A08237     | BN2T            | ThinkSystem Broadcom 57414 10/25GbE SFP28 2-Port OCP Ethernet Adapter            | 1                    |
| 4XC7A80567     | BPPW            | ThinkSystem Broadcom 57504 10/25GbE SFP28 4-Port OCP Ethernet Adapter            | 1                    |
| 4XC7A08294     | BCD4            | ThinkSystem Intel E810-DA2 10/25GbE SFP28 2-Port OCP Ethernet Adapter            | 1                    |
| 4XC7A80269     | BP8L            | ThinkSystem Intel E810-DA4 10/25GbE SFP28 4-Port OCP Ethernet Adapter            | 1                    |
| 4XC7A62582     | BE4T            | ThinkSystem Mellanox ConnectX-6 Lx 10/25GbE SFP28 2-Port OCP Ethernet<br>Adapter | 1                    |
| 100 Gb Ethern  | net             |  |                      |
| 4XC7A08243     | BPPX            | ThinkSystem Broadcom 57508 100GbE QSFP56 2-Port OCP Ethernet Adapter             | 1                    |

Table 68. Supported OCP adapters

The following table lists additional supported network adapters that can be installed in the regular PCIe slots.

| Part<br>number | Feature<br>code | Description   | Max<br>qty | Slots   | PCle<br>width |
|----------------|-----------------|---|------------|---------|---------------|
| Gigabit Ethern | iet             |   |            | -       |               |
| 7ZT7A00484     | AUZV            | ThinkSystem Broadcom 5719 1GbE RJ45 4-Port PCIe Ethernet<br>Adapter                             | 5          | 1-5     | PCle x4       |
| 7ZT7A00535     | AUZW            | ThinkSystem I350-T4 PCIe 1Gb 4-Port RJ45 Ethernet Adapter                                       | 5          | 1-5     | PCle x4       |
| 10 Gb Etherne  |                 | -   |            |         |               |
| 7ZT7A00496     | AUKP            | ThinkSystem Broadcom 57416 10GBASE-T 2-Port PCIe Ethernet Adapter                               | 5          | 1-5     | PCle x8       |
| 4XC7A08245     | B5SU            | ThinkSystem Broadcom 57454 10GBASE-T 4-port PCIe Ethernet Adapter                               | 5          | 1-5     | PCIe x8       |
| 4XC7A80266     | BNWL            | ThinkSystem Intel X710-T2L 10GBase-T 2-Port PCIe Ethernet<br>Adapter                            | 5          | 1-5     | PCIe x8       |
| 4XC7A79699     | BMXB            | ThinkSystem Intel X710-T4L 10GBase-T 4-Port PCIe Ethernet<br>Adapter                            | 5          | 1-5     | PCIe x8       |
| 25 Gb Etherne  | et              |   |            |         |               |
| 4XC7A84827     | BUQK            | ThinkSystem AMD X3522 10/25GbE DSFP28 2-Port PCIe<br>Ethernet Adapter (Low Latency)             | 3          | 1,2,3   | PCle x8       |
| 4XC7A08238     | BK1H            | ThinkSystem Broadcom 57414 10/25GbE SFP28 2-port PCIe<br>Ethernet Adapter                       | 5          | 1-5     | PCIe x8       |
| 4XC7A80566     | BNWM            | ThinkSystem Broadcom 57504 10/25GbE SFP28 4-Port PCIe<br>Ethernet Adapter                       | 2          | 2,3,5   | PCle x16†     |
| 4XC7A08295     | BCD6            | ThinkSystem Intel E810-DA2 10/25GbE SFP28 2-Port PCIe<br>Ethernet Adapter                       | 5          | 1-5     | PCIe x8       |
| 4XC7A80267     | BP8M            | ThinkSystem Intel E810-DA4 10/25GbE SFP28 4-Port PCIe<br>Ethernet Adapter                       | 2          | 2,3,5   | PCle x16†     |
| 4XC7A62580     | BE4U            | ThinkSystem Mellanox ConnectX-6 Lx 10/25GbE SFP28 2-Port<br>PCIe Ethernet Adapter               | 5          | 1-5     | PCIe x8       |
| 4XC7A62581     | BHE2            | ThinkSystem Solarflare X2522-Plus 10/25GbE SFP28 2-Port<br>PCIe Ethernet Adapter                | 5          | 1-5     | PCIe x8       |
| 100 Gb Etherr  | net             |   | -          |         |               |
| 4XC7A08297     | BK1J            | ThinkSystem Broadcom 57508 100GbE QSFP56 2-port PCIe 4<br>Ethernet Adapter                      | 4          | 1,2,3,5 | PCIe x8       |
| 4XC7A08248     | B8PP            | ThinkSystem Mellanox ConnectX-6 Dx 100GbE QSFP56 2-port<br>PCIe 4 Ethernet Adapter              | 4          | 1,2,3,5 | PCle x16      |
| HDR100 Infini  | Band (100       | ) GbE)  |            |         |               |
| 4C57A14177     | B4R9            | ThinkSystem Mellanox ConnectX-6 HDR100/100GbE QSFP56 1-<br>port PCIe VPI Adapter                | 4          | 1,2,3,5 | PCle x16      |
| 4C57A14178     | B4RA            | ThinkSystem Mellanox ConnectX-6 HDR100/100GbE QSFP56 2-<br>port PCIe VPI Adapter                | 4          | 1,2,3,5 | PCle x16      |
| HDR and NDF    | R200 Infini     | Band (200 GbE)  |            |         |               |
| 4C57A15326     | B4RC            | ThinkSystem Mellanox ConnectX-6 HDR/200GbE QSFP56 1-port PCIe 4 VPI Adapter                     | 4          | 1,2,3,5 | PCle x16      |
| 4XC7A81883     | BQBN            | ThinkSystem NVIDIA ConnectX-7 NDR200/200GbE QSFP112 2-<br>port PCIe Gen5 x16 InfiniBand Adapter | 4          | 1,2,3,5 | PCle x16      |
| 4C57A14179     | B4RB            | ThinkSystem Mellanox HDR/200GbE 2x PCIe Aux Kit   | 1          | 1,3     | PCle x16      |

Table 69. Supported PCIe Network Adapters

| Part<br>number | Feature<br>code          | Description  | Max<br>qty | Slots   | PCle<br>width |  |  |
|----------------|--------------------------|--|------------|---------|---------------|--|--|
| NDR InfiniBan  | NDR InfiniBand (400 GbE) |  |            |         |               |  |  |
| 4XC7A80289     | BQ1N                     | ThinkSystem NVIDIA ConnectX-7 NDR OSFP400 1-Port PCIe<br>Gen5 x16 InfiniBand Adapter | 4          | 1,2,3,5 | PCle x16      |  |  |

\* Performance fans required. See the Cooling section

† In the SR630 V3, this adapter requires a full-height bracket and must be installed in a full-height slot. The use of a low-profile bracket and slot is not supported.

For more information, including the transceivers and cables that each adapter supports, see the list of Lenovo Press Product Guides in the Networking adapters category:

https://lenovopress.com/servers/options/ethernet

• E810 Ethernet and X350 RAID/HBAs: The use of both an Intel E810 network adapter and an X350 HBA/RAID adapter (9350, 5350 and 4350) is currently not supported in ThinkSystem servers. For details see Support Tip HT513226. Planned support for this combination of adapters is 4Q/2023 (SI 23-2).

## Fibre Channel host bus adapters

The following table lists the Fibre Channel HBAs supported by the SR630 V3.

| Part<br>number | Feature<br>code         | Description   | Maximum<br>supported | Slots<br>supported |  |  |  |  |
|----------------|-------------------------|---|----------------------|--------------------|--|--|--|--|
| 16 Gb Fibre C  | 6 Gb Fibre Channel HBAs |   |                      |                    |  |  |  |  |
| 01CV840        | ATZV                    | Emulex 16Gb Gen6 FC Dual-port HBA                                     | 5                    | 1-5                |  |  |  |  |
| 01CV830        | ATZU                    | Emulex 16Gb Gen6 FC Single-port HBA                                   | 5                    | 1-5                |  |  |  |  |
| 01CV760        | ATZC                    | QLogic 16Gb Enhanced Gen5 FC Dual-port HBA                            | 5                    | 1-5                |  |  |  |  |
| 01CV750        | ATZB                    | QLogic 16Gb Enhanced Gen5 FC Single-port HBA                          | 5                    | 1-5                |  |  |  |  |
| 32Gb Fibre Cl  | 32Gb Fibre Channel      |   |                      |                    |  |  |  |  |
| 4XC7A76498     | BJ3G                    | ThinkSystem Emulex LPe35000 32Gb 1-port PCIe Fibre Channel Adapter v2 | 5                    | 1-5                |  |  |  |  |
| 4XC7A76525     | BJ3H                    | ThinkSystem Emulex LPe35002 32Gb 2-port PCIe Fibre Channel Adapter V2 | 5                    | 1-5                |  |  |  |  |
| 4XC7A08279     | BA1G                    | ThinkSystem QLogic QLE2770 32Gb 1-Port PCIe Fibre Channel Adapter     | 5                    | 1-5                |  |  |  |  |
| 4XC7A08276     | BA1F                    | ThinkSystem QLogic QLE2772 32Gb 2-Port PCIe Fibre Channel Adapter     | 5                    | 1-5                |  |  |  |  |
| 64Gb Fibre Cl  | 64Gb Fibre Channel      |   |                      |                    |  |  |  |  |
| 4XC7A77485     | BLC1                    | ThinkSystem Emulex LPe36002 64Gb 2-port PCIe Fibre Channel Adapter    | 5                    | 1-5                |  |  |  |  |

Table 70. Fibre Channel HBAs

For more information, see the list of Lenovo Press Product Guides in the Host bus adapters category: https://lenovopress.com/servers/options/hba

## SAS adapters for external storage

The following table lists SAS HBAs and RAID adapters supported by SR630 V3 server for use with external storage.

| Part<br>number | Feature<br>code         | Description  | Maximum<br>supported | Slots<br>supported |  |  |  |
|----------------|-------------------------|--|----------------------|--------------------|--|--|--|
| SAS HBAs - P   | SAS HBAs - PCle 4.0     |  |                      |                    |  |  |  |
| 4Y37A09724     | B8P7                    | ThinkSystem 440-16e SAS/SATA PCIe Gen4 12Gb HBA          | 5                    | 1-5                |  |  |  |
| 4Y37A78837     | BNWK                    | ThinkSystem 440-8e SAS/SATA PCIe Gen4 12Gb HBA           | 5                    | 1-5                |  |  |  |
| RAID Adapter   | RAID Adapter - PCIe 4.0 |  |                      |                    |  |  |  |
| 4Y37A78836     | BNWJ                    | ThinkSystem RAID 940-8e 4GB Flash PCIe Gen4 12Gb Adapter | 3                    | 1,2,3              |  |  |  |

\* See configuration rules below regarding supercap requirements

### **Configuration rules**

The RAID adapters use a flash power module (supercap), which can be installed in one of the locations as shown in the following figure.

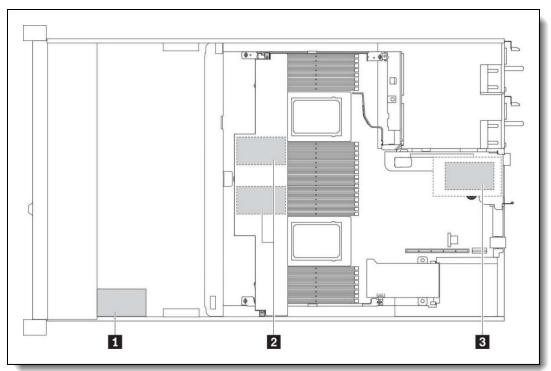


Figure 18. Potential locations of all supercaps in the SR630 V3 (2.5-inch drive configuration and standard heatsinks)

The number of RAID adapters supported is based on how many supercaps can be installed in the server. The number and location of the supercaps is determined based on the front drive configuration used and which processor heatsinks are installed, as listed in the following table.

**Note**: If an internal 9XXX RAID adapter with flash power modules is installed, the maximum number of external RAID adapters supported is reduced by 1.

Table 72. RAID adapters and supercap locations

| Front drive<br>configuration | Processor heatsinks | Number of adapters<br>& supercaps | Location of supercaps   |
|------------------------------|---------------------|-----------------------------------|---|
| 2.5-inch                     | Standard            | 3                                 | Front of server behind operator panel (1 supercap)<br>Mounted on Air baffle (2 supercaps)   |
|                              | High Performance    | 1                                 | Front of server behind operator panel   |
| 3.5-inch                     | Standard            | 2                                 | Mounted on Air baffle (2 supercaps)   |
|                              | High Performance    | 1                                 | Installed in slot 3 attached to Riser 2<br>(this prevents slot 3 being used for an adapter) |

For a comparison of the functions of the supported storage adapters, see the ThinkSystem RAID Adapter and HBA Reference:

https://lenovopress.lenovo.com/lp1288#sr630-v3-support=SR630%2520V3&internal-or-external-ports=External

For more information, see the list of Lenovo Press Product Guides in the Host bus adapters and RAID adapters categories:

https://lenovopress.com/servers/options/hba https://lenovopress.com/servers/options/raid

## Flash storage adapters

The SR630 V3 currently does not support any Flash storage adapters.

## **GPU** adapters

The SR630 V3 supports the following graphics processing units (GPUs).

| Part<br>number | Feature<br>code | Description  | Maximum<br>supported | Slots<br>supported |
|----------------|-----------------|--|----------------------|--------------------|
| 4X67A84824     | BS2C            | ThinkSystem NVIDIA L4 24GB PCIe Gen4 Passive GPU         | 3                    | 1,2,3,5            |
| 4X67A81547     | BP05            | ThinkSystem NVIDIA A2 16GB PCIe Gen4 Passive GPU         | 3                    | 1,2,3,5            |
| CTO only       | BQZT            | ThinkSystem NVIDIA A2 16GB PCIe Gen4 Passive GPU w/o CEC | 3                    | 1,2,3,5            |

Table 73. Supported GPUs

For information about these GPUs, see the ThinkSystem GPU Summary, available at: https://lenovopress.com/lp0768-thinksystem-thinkagile-gpu-summary

#### **Configuration rules**

The following configuration requirements must be met when installing GPUs:

- All GPUs installed must be identical
- Processors with TDP greater than 220W TDP (see Thermal restrictions by processor section):
   Only 4x 2.5-inch SAS/SATA front drive configuration supported
- For NVIDIA A2 or any other passively cooled GPU (GPU without integrated fan), performance fans are required (see the Cooling section)
- Some NVIDIA A Series GPUs are available as two feature codes, one with a CEC chip and one without a CEC chip (ones without the CEC chip have "w/o CEC" in the name). The CEC is a secondary Hardware Root of Trust (RoT) module that provides an additional layer of security, which can be used by customers who have high regulatory requirements or high security standards. NVIDIA uses a multi-layered security model and hence the protection offered by the primary Root of Trust embedded in the GPU is expected to be sufficient for most customers. The CEC defeatured products still offer Secure Boot, Secure Firmware Update, Firmware Rollback Protection, and In-Band Firmware Update Disable. Specifically, without the CEC chip, the GPU does not support Key Revocation or Firmware Attestation. CEC and non-CEC GPUs of the same type of GPU can be mixed in field upgrades.

# Cooling

The SR630 V3 server has up to eight 40 mm dual-rotor hot-swap variable-speed fans. Six fans are needed when one processor is installed and eight fans are required when two processors are installed. The server offers N+1 rotor redundancy. The server also has one additional fan integrated in each of the two power supplies.

Depending on the configuration, the server will need either Standard fans (21K RPM) or Performance fans (24K RPM)

Under the following conditions, Standard fans can be used:

- Two processors
- Processor TDP < 165W
- No GPUs
- None of the following network adapters:
  - Any 100Gb, 200Gb or 400Gb adapter
  - ThinkSystem Broadcom 57454 10GBASE-T 4-port OCP Ethernet Adapter
- No rear drives (2.5-inch or 7mm)
- None of the following front drive bay configurations:
  - EDSFF drive bays
  - 10x 2.5-inch NVMe or AnyBay
  - 8x 2.5-inch NVMe or AnyBay

If any conditions are not met, Performance fans are required. Configurations with one processor require Performance fans.

Ordering information for the fans is listed in the following table.

| Table 71  | Ean | ordoring | information |
|-----------|-----|----------|-------------|
| Table 14. | гап | ordening | information |

| Part number | Feature code | Description                                     | Number required         |
|-------------|--------------|---|-------------------------|
| 4F17A14488  | BH9N         | ThinkSystem V3 1U Standard Fan Option Kit v2    | 1x CPU: 6<br>2x CPUs: 8 |
| 4F17A14487  | ВН9М         | ThinkSystem V3 1U Performance Fan Option Kit v2 | 1x CPU: 6<br>2x CPUs: 8 |

## **Power supplies**

The SR630 V3 supports up to two redundant hot-swap power supplies.

The power supply choices are listed in the following table. Both power supplies used in server must be identical.

**Tip**: When configuring a server in the DCSC configurator, power consumption is calculated precisely by interfacing with Lenovo Capacity Planner. You can therefore select the appropriate power supply for your configuration. However, do consider future upgrades that may require additional power needs.

| Part         | Feature  | Description  | Maximum  |     |     | 240V<br>DC<br>China | -<br>48V<br>DC |  |
|--------------|--|--|----------|-----|-----|---------------------|----------------|--|
| AC input po  | code   | Description<br>US Titanium efficiency                                  | quantity | AC  | AC  | only                | DC             |  |
|              | 4P57A82019 BR1X ThinkSystem 750W 230V Titanium Hot-Swap Gen2 2 No Yes Yes N<br>Power Supply v3 |  |          |     |     |                     |                |  |
| 4P57A72666   | BLKH   | ThinkSystem 1100W 230V Titanium Hot-Swap<br>Gen2 Power Supply          | 2        | No  | Yes | Yes                 | No             |  |
| 4P57A78359   | BPK9   | ThinkSystem 1800W 230V Titanium Hot-Swap<br>Gen2 Power Supply          | 2        | No  | Yes | Yes                 | No             |  |
| AC input por | wer -80 PL   | US Platinum efficiency   |          |     |     |                     |                |  |
| 4P57A72670   | BNFG   | ThinkSystem 750W 230V/115V Platinum Hot-Swap<br>Gen2 Power Supply v3   | 2        | Yes | Yes | Yes                 | No             |  |
| 4P57A72671   | BNFH   | ThinkSystem 1100W 230V/115V Platinum Hot-<br>Swap Gen2 Power Supply v3 | 2        | Yes | Yes | Yes                 | No             |  |
| 4P57A26294   | BMUF   | ThinkSystem 1800W 230V Platinum Hot-Swap<br>Gen2 Power Supply          | 2        | No  | Yes | Yes                 | No             |  |
| -48V DC inpu | ut power   | •  | •        |     |     |                     |                |  |
| 4P57A26296   | B8QE   | ThinkSystem 1100W -48V DC Hot-Swap Gen2<br>Power Supply                | 2        | No  | No  | No                  | Yes            |  |

Supported power supplies are auto-sensing dual-voltage units, supporting both 110V AC (100-127V 50/60 Hz) and 220V AC (200-240V 50/60 Hz) power. For China customers, all power supplies support 240V DC. All supported AC power supplies have a C14 connector.

The supported -48V DC power supply has a Weidmuller TOP 4GS/3 7.6 terminal as shown in the following figure.



Figure 19. Connector on the ThinkSystem 1100W -48V DC Hot-Swap Gen2 Power Supply

Table 75. Power supply options

Power supply options do not include a line cord. For server configurations, the inclusion of a power cord is model dependent. Configure-to-order models can be configured without power cords if desired.

# **Power supply LEDs**

The supported hot-swap power supplies have the following LEDs:

- Power input LED:
  - Green: The power supply is connected to the AC power source
  - Off: The power supply is disconnected from the AC power source or a power problem has occurred
- Power output LED:
  - · Green: The server is on and the power supply is working normally
  - Blinking green: The power supply is in Zero-output/Standby mode (see below)
  - Off: The server is powered off, or the power supply is not working properly
- Power supply error LED:
  - Off: The power supply is working normally
  - Yellow: The power supply has failed

**Zero-output mode**: When Zero-output mode (also known as Standby mode or Cold Redundancy mode) is configured in XCC and the server power load is sufficiently low, one of the installed power supplies enters into the Standby state while the other one delivers entire load. When the power load increases, the standby power supply will switch to Active state to provide sufficient power to the server. Zero-output mode can be enabled or disabled in the XClarity Controller web interface, Server Configuration > Power Policy. If you select Disable, then both power supplies will be in the Active state.

# Power cords

Line cords and rack power cables with C13 connectors can be ordered as listed in the following table.

**110V customers**: If you plan to use the 1100W power supply with a 110V power source, select a power cable that is rated above 10A. Power cables that are rated at 10A or below are not supported with 110V power.

| Part number                        | Feature code             | Description   |  |  |
|------------------------------------|--------------------------|---|--|--|
| Rack cables - C1                   | Rack cables - C13 to C14 |   |  |  |
| SL67B08593                         | BPHZ                     | 0.5m, 10A/100-250V, C13 to C14 Jumper Cord              |  |  |
| 00Y3043                            | A4VP                     | 1.0m, 10A/100-250V, C13 to IEC 320-C14 Rack Power Cable |  |  |
| 4L67A08367                         | B0N5                     | 1.0m, 13A/100-250V, C13 to C14 Jumper Cord              |  |  |
| 39Y7937                            | 6201                     | 1.5m, 10A/100-250V, C13 to IEC 320-C14 Rack Power Cable |  |  |
| 4L67A08368                         | B0N6                     | 1.5m, 13A/100-250V, C13 to C14 Jumper Cord              |  |  |
| 4L67A08365                         | B0N4                     | 2.0m, 10A/100-250V, C13 to IEC 320-C14 Rack Power Cable |  |  |
| 4L67A08369                         | 6570                     | 2.0m, 13A/100-250V, C13 to C14 Jumper Cord              |  |  |
| 4L67A08366                         | 6311                     | 2.8m, 10A/100-250V, C13 to IEC 320-C14 Rack Power Cable |  |  |
| 4L67A08370                         | 6400                     | 2.8m, 13A/100-250V, C13 to C14 Jumper Cord              |  |  |
| 39Y7932                            | 6263                     | 4.3m, 10A/100-250V, C13 to IEC 320-C14 Rack Power Cable |  |  |
| 4L67A08371                         | 6583                     | 4.3m, 13A/100-250V, C13 to C14 Rack Power Cable         |  |  |
| Rack cables - C13 to C14 (Y-cable) |                          |   |  |  |
| 00Y3046                            | A4VQ                     | 1.345m, 2X C13 to C14 Jumper Cord, Rack Power Cable     |  |  |
| 00Y3047                            | A4VR                     | 2.054m, 2X C13 to C14 Jumper Cord, Rack Power Cable     |  |  |

Table 76. Power cords

| Part number     | Feature code      | Description  |
|-----------------|-------------------|--|
| Rack cables - C | 13 to C20         |  |
| 39Y7938         | 6204              | 2.8m, 10A/100-250V, C13 to IEC 320-C20 Rack Power Cable        |
| Rack cables - C | 13 to C20 (Y-cabl | e)   |
| 47C2491         | A3SW              | 1.2m, 16A/100-250V, 2 Short C13s to Short C20 Rack Power Cable |
| 47C2492         | A3SX              | 2.5m, 16A/100-250V, 2 Long C13s to Short C20 Rack Power Cable  |
| 47C2493         | A3SY              | 2.8m, 16A/100-250V, 2 Short C13s to Long C20 Rack Power Cable  |
| 47C2494         | A3SZ              | 4.1m, 16A/100-250V, 2 Long C13s to Long C20 Rack Power Cable   |
| Line cords      |                   |  |
| 39Y7930         | 6222              | 2.8m, 10A/250V, C13 to IRAM 2073 (Argentina) Line Cord         |
| 81Y2384         | 6492              | 4.3m 10A/220V, C13 to IRAM 2073 (Argentina) Line Cord          |
| 39Y7924         | 6211              | 2.8m, 10A/250V, C13 to AS/NZ 3112 (Australia/NZ) Line Cord     |
| 81Y2383         | 6574              | 4.3m, 10A/230V, C13 to AS/NZS 3112 (Aus/NZ) Line Cord          |
| 69Y1988         | 6532              | 2.8m, 10A/250V, C13 to NBR 14136 (Brazil) Line Cord            |
| 81Y2387         | 6404              | 4.3m, 10A/250V, C13 - 2P+Gnd (Brazil) Line Cord                |
| 39Y7928         | 6210              | 2.8m, 220-240V, C13 to GB 2099.1 (China) Line Cord             |
| 81Y2378         | 6580              | 4.3m, 10A/220V, C13 to GB 2099.1 (China) Line Cord             |
| 39Y7918         | 6213              | 2.8m, 10A/250V, C13 to DK2-5a (Denmark) Line Cord              |
| 81Y2382         | 6575              | 4.3m, 10A/230V, C13 to DK2-5a (Denmark) Line Cord              |
| 39Y7917         | 6212              | 2.8m, 10A/230V, C13 to CEE7-VII (Europe) Line Cord             |
| 81Y2376         | 6572              | 4.3m, 10A/230V, C13 to CEE7-VII (Europe) Line Cord             |
| 39Y7927         | 6269              | 2.8m, 10A/250V, C13(2P+Gnd) (India) Line Cord                  |
| 81Y2386         | 6567              | 4.3m, 10A/240V, C13 to IS 6538 (India) Line Cord               |
| 39Y7920         | 6218              | 2.8m, 10A/250V, C13 to SI 32 (Israel) Line Cord                |
| 81Y2381         | 6579              | 4.3m, 10A/230V, C13 to SI 32 (Israel) Line Cord                |
| 39Y7921         | 6217              | 2.8m, 220-240V, C13 to CEI 23-16 (Italy/Chile) Line Cord       |
| 81Y2380         | 6493              | 4.3m, 10A/230V, C13 to CEI 23-16 (Italy/Chile) Line Cord       |
| 46M2593         | A1RE              | 2.8m, 12A/125V, C13 to JIS C-8303 (Japan) Line Cord            |
| 4L67A08362      | 6495              | 4.3m, 12A/200V, C13 to JIS C-8303 (Japan) Line Cord            |
| 39Y7926         | 6335              | 4.3m, 12A/100V, C13 to JIS C-8303 (Japan) Line Cord            |
| 39Y7922         | 6214              | 2.8m, 10A/250V, C13 to SABS 164 (S Africa) Line Cord           |
| 81Y2379         | 6576              | 4.3m, 10A/230V, C13 to SABS 164 (South Africa) Line Cord       |
| 39Y7925         | 6219              | 2.8m, 220-240V, C13 to KETI (S Korea) Line Cord                |
| 81Y2385         | 6494              | 4.3m, 12A/220V, C13 to KSC 8305 (S. Korea) Line Cord           |
| 39Y7919         | 6216              | 2.8m, 10A/250V, C13 to SEV 1011-S24507 (Swiss) Line Cord       |
| 81Y2390         | 6578              | 4.3m, 10A/230V, C13 to SEV 1011-S24507 (Sws) Line Cord         |
| 23R7158         | 6386              | 2.8m, 10A/125V, C13 to CNS 10917-3 (Taiwan) Line Cord          |
| 81Y2375         | 6317              | 2.8m, 10A/240V, C13 to CNS 10917-3 (Taiwan) Line Cord          |
| 81Y2374         | 6402              | 2.8m, 13A/125V, C13 to CNS 60799 (Taiwan) Line Cord            |
| 4L67A08363      | AX8B              | 4.3m, 10A 125V, C13 to CNS 10917 (Taiwan) Line Cord            |
| 81Y2389         | 6531              | 4.3m, 10A/250V, C13 to 76 CNS 10917-3 (Taiwan) Line Cord       |
| 81Y2388         | 6530              | 4.3m, 13A/125V, C13 to CNS 10917 (Taiwan) Line Cord            |
| 39Y7923         | 6215              | 2.8m, 10A/250V, C13 to BS 1363/A (UK) Line Cord                |

| Part number | Feature code | Description                                      |
|-------------|--------------|--|
| 81Y2377     | 6577         | 4.3m, 10A/230V, C13 to BS 1363/A (UK) Line Cord  |
| 90Y3016     | 6313         | 2.8m, 10A/120V, C13 to NEMA 5-15P (US) Line Cord |
| 46M2592     | A1RF         | 2.8m, 10A/250V, C13 to NEMA 6-15P Line Cord      |
| 00WH545     | 6401         | 2.8m, 13A/120V, C13 to NEMA 5-15P (US) Line Cord |
| 4L67A08359  | 6370         | 4.3m, 10A/125V, C13 to NEMA 5-15P (US) Line Cord |
| 4L67A08361  | 6373         | 4.3m, 10A/250V, C13 to NEMA 6-15P (US) Line Cord |
| 4L67A08360  | AX8A         | 4.3m, 13A/120V, C13 to NEMA 5-15P (US) Line Cord |

# -48V DC power cord

For the -48V DC Power Supply, the following power cable is supported.

Table 77. -48V DC power cable

| Part number | Feature code | Description                        |
|-------------|--------------|------------------------------------|
| 4X97A59831  | BE4V         | 2.5m, -48VDC Interconnecting Cable |

# Systems management

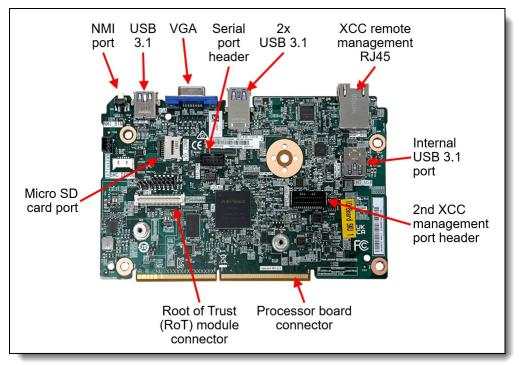
The SR630 V3 contains an integrated service processor, XClarity Controller 2 (XCC), which provides advanced control, monitoring, and alerting functions. The XCC2 is based on the AST2600 baseboard management controller (BMC) using a dual-core ARM Cortex A7 32-bit RISC service processor running at 1.2 GHz.

Topics in this section:

- System I/O Board
- Local management
- System status with XClarity Mobile
- Remote management
- XCC2 Platinum
- Lenovo XClarity Provisioning Manager
- Lenovo XClarity Administrator
- Lenovo XClarity Integrators
- Lenovo XClarity Essentials
- Lenovo XClarity Energy Manager
- Lenovo Capacity Planner

# System I/O Board

The SR630 V3 implements a separate System I/O Board that connects to the Processor Board. The location of the System I/O Board is shown in the Components and connectors section. The System I/O Board contains all the connectors visible at the rear of the server as shown in the following figure.



## Figure 20. System I/O Board

The board also has the following components:

- XClarity Controller 2, implemented using the ASPEED AST2600 baseboard management controller (BMC).
- Root of Trust (RoT) module a daughter card that implements Platform Firmware Resiliency (PFR) hardware Root of Trust (RoT) which enables the server to be NIST SP800-193 compliant. For more

details about PFR, see the Security section.

- Connector to enable an additional redundant Ethernet connection to the XCC2 controller. The connector is used in conjuction with the ThinkSystem Redundant System Management Port Adapter. For details, see the Remote management section.
- Internal USB port to allow the booting of an operating system from a USB key. The VMware ESXi preloads use this port for example. Preloads are described in the Operating system support section.
- MicroSD card port to enable the use of a MicroSD card for additional storage for use with the XCC2 controller. XCC2 can use the storage as a Remote Disc on Card (RDOC) device (up to 4GB of storage). It can also be used to store firmware updates (including N-1 firmware history) for ease of deployment.

**Tip**: Without a MicroSD card installed, the XCC2 controller will have 100MB of available RDOC storage.

Ordering information for the supported USB drive and Micro SD card are listed in the following table.

| Part number | Feature code | Description   |
|-------------|--------------|---|
| 4X77A77065  | BNWN         | ThinkSystem USB 32GB USB 3.0 Flash Drive            |
| 4X77A77064  | BNWP         | ThinkSystem MicroSD 32GB Class 10 Flash Memory Card |

| T I I 70  | NA 11 C  |       | <b>10</b> 0 | <b>^</b> · |           |
|-----------|----------|-------|-------------|------------|-----------|
| Table 78. | Media to | r use | with the    | System     | I/O Board |

# Local management

The SR630 V3 offers a front operator panel with key LED status indicators, as shown in the following figure.

Tip: The Network LED only shows network activity of the installed OCP network adapter.

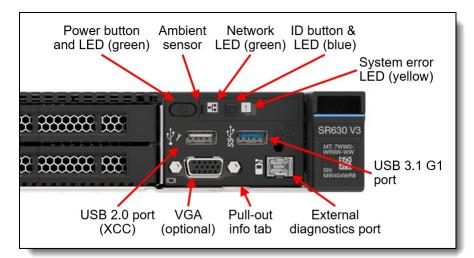


Figure 21. SR630 V3 Front operator panel

## Light path diagnostics

The server offers light path diagnostics. If an environmental condition exceeds a threshold or if a system component fails, the XCC lights LEDs inside the server to help you diagnose the problem and find the failing part. The server has fault LEDs next to the following components:

- Each memory DIMM
- Each drive bay
- Each power supply

# Integrated Diagnostics Panel for 8x 2.5-inch and EDSFF configurations

For configurations with 8x 2.5-inch drive bays or 16x EDSFF drive bays at the front, the server can optionally be configured to have a pull-out Integrated Diagnostics Panel. The following figure shows the configurations with the standard (fixed) operator panel and the optional Integrated Diagnostics Panel.




Figure 22. Operator panel choices for the 8x 2.5-inch drive bay configuration

The Integrated Diagnostics Panel allows quick access to system status, firmware, network, and health information. The LCD display on the panel and the function buttons give you access to the following information:

- Active alerts
- Status Dashboard
- System VPD: machine type & mode, serial number, UUID string
- System firmware levels: UEFI and XCC firmware
- XCC network information: hostname, MAC address, IP address, DNS addresses
- Environmental data: Ambient temperature, CPU temperature, AC input voltage, estimated power consumption
- Active XCC sessions
- System reset action

The Integrated Diagnostics Panel can be configured as listed in the following table. It is only available configure-to-order (CTO); not available as a field upgrade.

Table 79. Ordering information for the Integrated Diagnostics Panel

| Part number | Feature code | Description                                 |
|-------------|--------------|---|
| CTO only    | B8NH         | ThinkSystem 1U Integrated Diagnostics Panel |

Configuration rules for the Pull-out operator panel:

- Only supported with configurations with 8x 2.5-inch drive bays
- Not available as a field upgrade. The component is CTO or on pre-configured models only

## Front VGA and External Diagnostics ports

The VGA port at the rear of the server is included in all models, however the VGA port at the front of the server is optional. The ThinkSystem V2/V3 1U Front VGA Cable Option Kit allows you to upgrade your server by adding a VGA video port to the front of the server (if the server does not already come with a front VGA port). When the front VGA is in use, the rear VGA port is automatically disabled.

The SR630 V3 optionally includes a port to connect an External Diagnostics Handset. To include in a server, ensure the appropriate feature code is included, based on the front drive configuration. Field upgrades to add the External Diagnostics port are not available.

| Part number  | Feature code   | Description   |  |  |
|--|--|---|--|--|
| Optional VGA po  | Optional VGA port (adds the VGA port to the front of the server) |   |  |  |
| 4X97A12644   | BA2Y   | ThinkSystem V2/V3 1U Front VGA Cable Option Kit                 |  |  |
| Optional port for the External Diagnostic Handset (adds the port to the front of the server) |  |   |  |  |
| CTO only   | BLKD   | ThinkSystem 1U V3 10x2.5" Media Bay w/ Ext. Diagnostics Port    |  |  |
| CTO only   | B8NN   | ThinkSystem 1U V3 8x2.5" Media Bay w/ External Diagnostics Port |  |  |
| CTO only   | BR03   | ThinkSystem 1U 4x3.5" Media Bay w/ External Diagnostics Port    |  |  |

Table 80. Front VGA and External Diagnostics ports

# **External Diagnostics Handset**

The SR630 V3 optionally includes a port to connect an External Diagnostics Handset as described in the previous section. The External Diagnostics Handset has the same functions as the Integrated Diagnostics Panel but has the advantages of not consuming space on the front of the server plus it can be shared among many servers in your data center. The handset has a magnet on the back of it to allow you to easily mount it on a convenient place on any rack cabinet.

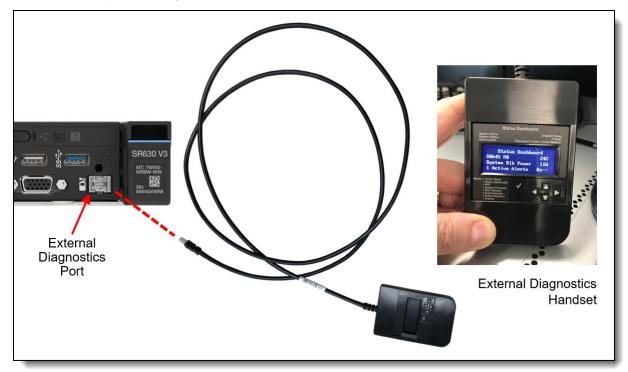


Figure 23. SR630 V3 External Diagnostics Handset

Ordering information for the External Diagnostics Handset with is listed in the following table.

| Part number | Feature code | Description                              |
|-------------|--------------|--|
| 4TA7A64874  | BEUX         | ThinkSystem External Diagnostics Handset |

## Information pull-out tab

The front of the server also houses an information pull-out tab (also known as the network access tag). See Figure 2 for the location. A label on the tab shows the network information (MAC address and other data) to remotely access the service processor.

# System status with XClarity Mobile

The XClarity Mobile app includes a tethering function where you can connect your Android or iOS device to the server via USB to see the status of the server.

The steps to connect the mobile device are as follows:

- 1. Enable USB Management on the server, by holding down the ID button for 3 seconds (or pressing the dedicated USB management button if one is present)
- 2. Connect the mobile device via a USB cable to the server's USB port with the management symbol
- 3. In iOS or Android settings, enable Personal Hotspot or USB Tethering
- 4. Launch the Lenovo XClarity Mobile app

Once connected you can see the following information:

- Server status including error logs (read only, no login required)
- Server management functions (XClarity login credentials required)

#### **Remote management**

The server offers a dedicated RJ45 Ethernet port at the rear of the server for remote management via the XClarity Controller 2 management processor. The port supports 10/100/1000 Mbps speeds.

Remote server management is provided through industry-standard interfaces:

- Intelligent Platform Management Interface (IPMI) Version 2.0
- Simple Network Management Protocol (SNMP) Version 3 (no SET commands; no SNMP v1)
- Common Information Model (CIM-XML)
- Representational State Transfer (REST) support
- Redfish support (DMTF compliant)
- Web browser HTML 5-based browser interface (Java and ActiveX not required) using a responsive design (content optimized for device being used laptop, tablet, phone) with NLS support

The SR630 V3 also supports the use of an OCP adapter that provides an additional redundant Ethernet connection to the XCC2 controller. Ordering information is listed in the following table.

| Part       | Feature |   | Maximum  |
|------------|---------|---|----------|
| number     | code    |   | quantity |
| 4XC7A85319 | BTMQ    | ThinkSystem V3 Management NIC Adapter Kit | 1        |

The use of this adapter allows concurrent remote access using both the connection on the adapter and the onboard RJ45 remote management port provided by the server. The adapter and onboard port have separate IP addresses.

Configuration rules:

• The Redundant System Management Port Adapter is installed in the OCP adapter slot at the rear of

the server and is mutually exclusive with any OCP network adapter.

- It is not supported installed in the front OCP slot (if the front OCP slot is configured)
- If the Redundant System Management Port Adapter is installed in the rear slot, then the front OCP slot (if configured) cannot be used.

The following figure shows the server with the Redundant System Management Port Adapter installed in the OCP slot.




Figure 24. SR630 V3 with the Redundant System Management Port Adapter installed

IPMI via the Ethernet port (IPMI over LAN) is supported, however it is disabled by default. For CTO orders you can specify whether you want to the feature enabled or disabled in the factory, using the feature codes listed in the following table.

Table 83. IPMI-over-LAN settings

| Feature code | Description                     |  |
|--------------|---------------------------------|--|
| B7XZ         | Disable IPMI-over-LAN (default) |  |
| B7Y0         | Enable IPMI-over-LAN            |  |

# **XCC2** Platinum

The XCC2 service processor in the SR630 V3 supports an upgrade to the Platinum level of features. Compared to the XCC functions of ThinkSystem V2 and earlier systems, Platinum adds the same features as Enterprise and Advanced levels in ThinkSystem V2, plus additional features.

XCC2 Platinum adds the following Enterprise and Advanced functions:

- Remotely viewing video with graphics resolutions up to 1600x1200 at 75 Hz with up to 23 bits per pixel, regardless of the system state
- · Remotely accessing the server using the keyboard and mouse from a remote client
- International keyboard mapping support
- Syslog alerting
- · Redirecting serial console via SSH
- Component replacement log (Maintenance History log)
- Access restriction (IP address blocking)
- Lenovo SED security key management
- Displaying graphics for real-time and historical power usage data and temperature
- Boot video capture and crash video capture
- Virtual console collaboration Ability for up to 6 remote users to be log into the remote session simultaneously
- Remote console Java client
- Mapping the ISO and image files located on the local client as virtual drives for use by the server
- Mounting the remote ISO and image files via HTTPS, SFTP, CIFS, and NFS
- Power capping

- System utilization data and graphic view
- Single sign on with Lenovo XClarity Administrator
- Update firmware from a repository
- License for XClarity Energy Manager

XCC2 Platinum also adds the following features that are new to XCC2:

- System Guard Monitor hardware inventory for unexpected component changes, and simply log the event or prevent booting
- Enterprise Strict Security mode Enforces CNSA 1.0 level security
- Neighbor Group Enables administrators to manage and synchronize configurations and firmware level across multiple servers

Ordering information is listed in the following table. XCC2 Platinum is a software license upgrade - no additional hardware is required.

Table 84. XCC2 Platinum license upgrade

| Part number | Feature code | Description  |
|-------------|--------------|--|
| 7S0X000KWW  | SBCV         | Lenovo XClarity Controller 2 (XCC2) Platinum Upgrade |

With XCC2 Platinum, for CTO orders, you can request that System Guard be enabled in the factory and the first configuration snapshot be recorded. To add this to an order, select feature code listed in the following table. The selection is made in the Security tab of the DCSC configurator.

#### Table 85. Enable System Guard in the factory (CTO orders)

| Feature code | Description          |  |
|--------------|----------------------|--|
| BUT2         | Install System Guard |  |

For more information about System Guard, see https://pubs.lenovo.com/xcc2/NN1ia\_c\_systemguard

## Lenovo XClarity Provisioning Manager

Lenovo XClarity Provisioning Manager (LXPM) is a UEFI-based application embedded in ThinkSystem servers and accessible via the F1 key during system boot.

LXPM provides the following functions:

- Graphical UEFI Setup
- System inventory information and VPD update
- System firmware updates (UEFI and XCC)
- RAID setup wizard
- OS installation wizard (including unattended OS installation)
- Diagnostics functions

## Lenovo XClarity Administrator

Lenovo XClarity Administrator is a centralized resource management solution designed to reduce complexity, speed response, and enhance the availability of Lenovo systems and solutions. It provides agent-free hardware management for ThinkSystem servers, in addition to ThinkServer, System x, and Flex System servers. The administration dashboard is based on HTML 5 and allows fast location of resources so tasks can be run quickly.

Because Lenovo XClarity Administrator does not require any agent software to be installed on the managed endpoints, there are no CPU cycles spent on agent execution, and no memory is used, which means that up to 1GB of RAM and 1 - 2% CPU usage is saved, compared to a typical managed system where an agent is required.

Lenovo XClarity Administrator is an optional software component for the SR630 V3. The software can be downloaded and used at no charge to discover and monitor the SR630 V3 and to manage firmware upgrades.

If software support is required for Lenovo XClarity Administrator, or premium features such as configuration management and operating system deployment are required, Lenovo XClarity Pro software subscription should be ordered. Lenovo XClarity Pro is licensed on a per managed system basis, that is, each managed Lenovo system requires a license.

The following table lists the Lenovo XClarity software license options.

| Part number | Feature code | Description   |
|-------------|--------------|---|
| 00MT201     | 1339         | Lenovo XClarity Pro, per Managed Endpoint w/1 Yr SW S&S |
| 00MT202     | 1340         | Lenovo XClarity Pro, per Managed Endpoint w/3 Yr SW S&S |
| 00MT203     | 1341         | Lenovo XClarity Pro, per Managed Endpoint w/5 Yr SW S&S |
| 7S0X000HWW  | SAYV         | Lenovo XClarity Pro, per Managed Endpoint w/6 Yr SW S&S |
| 7S0X000JWW  | SAYW         | Lenovo XClarity Pro, per Managed Endpoint w/7 Yr SW S&S |

Table 86. Lenovo XClarity Pro ordering information

Lenovo XClarity Administrator offers the following standard features that are available at no charge:

- Auto-discovery and monitoring of Lenovo systems
- Firmware updates and compliance enforcement
- External alerts and notifications via SNMP traps, syslog remote logging, and e-mail
- Secure connections to managed endpoints
- NIST 800-131A or FIPS 140-2 compliant cryptographic standards between the management solution and managed endpoints
- Integration into existing higher-level management systems such as cloud automation and orchestration tools through REST APIs, providing extensive external visibility and control over hardware resources
- An intuitive, easy-to-use GUI
- Scripting with Windows PowerShell, providing command-line visibility and control over hardware resources

Lenovo XClarity Administrator offers the following premium features that require an optional Pro license:

- Pattern-based configuration management that allows to define configurations once and apply repeatedly without errors when deploying new servers or redeploying existing servers without disrupting the fabric
- · Bare-metal deployment of operating systems and hypervisors to streamline infrastructure provisioning

For more information, refer to the Lenovo XClarity Administrator Product Guide: http://lenovopress.com/tips1200

## Lenovo XClarity Integrators

Lenovo also offers software plug-in modules, Lenovo XClarity Integrators, to manage physical infrastructure from leading external virtualization management software tools including those from Microsoft and VMware.

These integrators are offered at no charge, however if software support is required, a Lenovo XClarity Pro software subscription license should be ordered.

Lenovo XClarity Integrators offer the following additional features:

- Ability to discover, manage, and monitor Lenovo server hardware from VMware vCenter or Microsoft System Center
- Deployment of firmware updates and configuration patterns to Lenovo x86 rack servers and Flex System from the virtualization management tool
- Non-disruptive server maintenance in clustered environments that reduces workload downtime by dynamically migrating workloads from affected hosts during rolling server updates or reboots
- Greater service level uptime and assurance in clustered environments during unplanned hardware events by dynamically triggering workload migration from impacted hosts when impending hardware failures are predicted

For more information about all the available Lenovo XClarity Integrators, see the Lenovo XClarity Administrator Product Guide: https://lenovopress.com/tips1200-lenovo-xclarity-administrator

# Lenovo XClarity Essentials

Lenovo offers the following XClarity Essentials software tools that can help you set up, use, and maintain the server at no additional cost:

Lenovo Essentials OneCLI

OneCLI is a collection of server management tools that uses a command line interface program to manage firmware, hardware, and operating systems. It provides functions to collect full system health information (including health status), configure system settings, and update system firmware and drivers.

Lenovo Essentials UpdateXpress

The UpdateXpress tool is a standalone GUI application for firmware and device driver updates that enables you to maintain your server firmware and device drivers up-to-date and help you avoid unnecessary server outages. The tool acquires and deploys individual updates and UpdateXpress System Packs (UXSPs) which are integration-tested bundles.

• Lenovo Essentials Bootable Media Creator

The Bootable Media Creator (BOMC) tool is used to create bootable media for offline firmware update.

For more information and downloads, visit the Lenovo XClarity Essentials web page: http://support.lenovo.com/us/en/documents/LNVO-center

# Lenovo XClarity Energy Manager

Lenovo XClarity Energy Manager (LXEM) is a power and temperature management solution for data centers. It is an agent-free, web-based console that enables you to monitor and manage power consumption and temperature in your data center through the management console. It enables server density and data center capacity to be increased through the use of power capping.

LXEM is a licensed product. A single-node LXEM license is included with the XClarity Controller Platinum upgrade as described in the Remote Management section. If your server does not have the XCC Platinum upgrade, Energy Manager licenses can be ordered as shown in the following table.

## Table 87. Lenovo XClarity Energy Manager

| Part number | Description   |  |
|-------------|---|--|
| 4L40E51621  | Lenovo XClarity Energy Manager Node License (1 license needed per server) |  |

For more information about XClarity Energy Manager, see the following resources:

- Lenovo Support page: https://datacentersupport.lenovo.com/us/en/solutions/Invo-Ixem
- Lenovo Information Center: https://sysmgt.lenovofiles.com/help/topic/LXEM/lxem\_overview.html?cp=4

# Lenovo Capacity Planner

Lenovo Capacity Planner is a power consumption evaluation tool that enhances data center planning by enabling IT administrators and pre-sales professionals to understand various power characteristics of racks, servers, and other devices. Capacity Planner can dynamically calculate the power consumption, current, British Thermal Unit (BTU), and volt-ampere (VA) rating at the rack level, improving the planning efficiency for large scale deployments.

For more information, refer to the Capacity Planner web page: http://datacentersupport.lenovo.com/us/en/solutions/Invo-lcp

# Security

Topics in this section:

- Security features
- Platform Firmware Resiliency Lenovo ThinkShield
- Intel Transparent Supply Chain
- Security standards

## **Security features**

The SR630 V3 server offers the following electronic security features:

- Secure Boot function of the Intel Xeon processor
- Support for Platform Firmware Resiliency (PFR) hardware Root of Trust (RoT) see the Platform Firmware Resiliency section
- Firmware signature processes compliant with FIPS and NIST requirements
- System Guard (part of XCC Platinum) Proactive monitoring of hardware inventory for unexpected component changes
- Administrator and power-on password
- Integrated Trusted Platform Module (TPM) supporting TPM 2.0
- Self-encrypting drives (SEDs) with support for enterprise key managers see the SED encryption key management section

The server is NIST SP 800-147B compliant.

The SR630 V3 server also offers the following optional physical security features:

- Optional chassis intrusion switch
- Optional lockable front security bezel

The optional lockable front security bezel is shown in the following figure and includes a key that enables you to secure the bezel over the drives and system controls thereby reducing the chance of unauthorized or accidental access to the server.

Front PCIe slots: The use of the security bezel is not supported when the server has front PCIe slots.



Figure 25. Lockable front security bezel

The dimensions of the security bezel are:

- Width: 437 mm (17.2 in.)
- Height: 43 mm (1.3 in.)
- Width: 23 mm (0.9 in.)

The following table lists the physical security options for the SR630 V3.

| Part number | Feature code | Description                                 |
|-------------|--------------|---|
| 4X97A59835  | BA2X         | ThinkSystem 1U Intrusion Cable              |
| 4XH7A09890  | B8NL         | ThinkSystem V2 1U Security Bezel            |
| 4XH7A90346  | BXBP         | ThinkSystem V3 1U Security Bezel Option Kit |

Table 88. Physical security features

**Tip**: The only difference between security bezels 4XH7A09890 and 4XH7A90346 is the Lenovo logo: On 4XH7A09890, the logo is made from plastic; on 4XH7A90346, the logo is made from aluminum alloy.

## Platform Firmware Resiliency - Lenovo ThinkShield

Lenovo's ThinkShield Security is a transparent and comprehensive approach to security that extends to all dimensions of our data center products: from development, to supply chain, and through the entire product lifecycle.

The ThinkSystem SR630 V3 includes Platform Firmware Resiliency (PFR) hardware Root of Trust (RoT) which enables the system to be NIST SP800-193 compliant. This offering further enhances key platform subsystem protections against unauthorized firmware updates and corruption, to restore firmware to an integral state, and to closely monitor firmware for possible compromise from cyber attacks.

PFR operates upon the following server components:

- UEFI image the low-level server firmware that connects the operating system to the server hardware
- XCC image the management "engine" software that controls and reports on the server status separate from the server operating system
- FPGA image the code that runs the server's lowest level hardware controller on the motherboard

The Lenovo Platform Root of Trust Hardware performs the following three main functions:

- Detection Measures the firmware and updates for authenticity
- · Recovery Recovers a corrupted image to a known-safe image
- Protection Monitors the system to ensure the known-good firmware is not maliciously written

These enhanced protection capabilities are implemented using a dedicated, discrete security processor whose implementation has been rigorously validated by leading third-party security firms. Security evaluation results and design details are available for customer review – providing unprecedented transparency and assurance.

The SR630 V3 includes support for Secure Boot, a UEFI firmware security feature developed by the UEFI Consortium that ensures only immutable and signed software are loaded during the boot time. The use of Secure Boot helps prevent malicious code from being loaded and helps prevent attacks, such as the installation of rootkits. Lenovo offers the capability to enable secure boot in the factory, to ensure end-to-end protection. Alternatively, Secure Boot can be left disabled in the factory, allowing the customer to enable it themselves at a later point, if desired.

The following table lists the relevant feature code(s).

| Part<br>number | Feature<br>code | Description                 | Purpose  |
|----------------|-----------------|-----------------------------|--|
| CTO<br>only    | BPKQ            | TPM 2.0 with<br>Secure Boot | Configure the system in the factory with Secure Boot enabled.  |
| CTO<br>only    | BPKR            | TPM 2.0                     | Configure the system without Secure Boot enabled. Customers can enable Secure Boot later if desired. |

**Tip**: If Secure Boot is not enabled in the factory, it can be enabled later by the customer. However once Secure Boot is enabled, it cannot be disabled.

## Intel Transparent Supply Chain

Add a layer of protection in your data center and have peace of mind that the server hardware you bring into it is safe authentic and with documented, testable, and provable origin.

Lenovo has one of the world's best supply chains, as ranked by Gartner Group, backed by extensive and mature supply chain security programs that exceed industry norms and US Government standards. Now we are the first Tier 1 manufacturer to offer Intel® Transparent Supply Chain in partnership with Intel, offering you an unprecedented degree of supply chain transparency and assurance.

To enable Intel Transparent Supply Chain for the Intel-based servers in your order, add the following feature code in the DCSC configurator, under the Security tab.

#### Table 90. Intel Transparent Supply Chain ordering information

| Feature code | Description                    |  |
|--------------|--------------------------------|--|
| BB0P         | Intel Transparent Supply Chain |  |

For more information on this offering, see the paper Introduction to Intel Transparent Supply Chain on Lenovo ThinkSystem Servers, available from https://lenovopress.com/lp1434-introduction-to-intel-transparent-supply-chain-on-thinksystem-servers.

#### Security standards

The SR630 V3 supports the following security standards and capabilities:

- Industry Standard Security Capabilities
  - Intel CPU Enablement
    - AES-NI (Advanced Encryption Standard New Instructions)
    - CBnT (Converged Boot Guard and Trusted Execution Technology)
    - CET (Control flow Enforcement Technology)
    - Hardware-based side channel attack resilience enhancements
    - MKTME/TME (Multi-Key Total Memory Encryption)
    - SGX (Software Guard eXtensions)

- SGX-TEM (Trusted Environment Mode)
- TDX (Trust Domain Extensions)
- TXT (Trusted eXecution Technology)
- VT (Virtualization Technology)
- XD (eXecute Disable)
- Microsoft Windows Security Enablement
  - Credential Guard
  - Device Guard
  - Host Guardian Service
- TCG (Trusted Computing Group) TPM (Trusted Platform Module) 2.0
- UEFI (Unified Extensible Firmware Interface) Forum Secure Boot

# • Hardware Root of Trust and Security

- Independent security subsystem providing platform-wide NIST SP800-193 compliant Platform Firmware Resilience (PFR)
- Management domain RoT supplemented by the Secure Boot features of XCC

# • Platform Security

For more information on platform security, see the paper "How to Harden the Security of your ThinkSystem Server and Management Applications" available from <a href="https://lenovopress.com/lp1260-how-to-harden-the-security-of-your-thinksystem-server">https://lenovopress.com/lp1260-how-to-harden-the-security-of-your-thinksystem-server</a>.

- Boot and run-time firmware integrity monitoring with rollback to known-good firmware (e.g., "selfhealing")
- Non-volatile storage bus security monitoring and filtering
- Resilient firmware implementation, such as to detect and defeat unauthorized flash writes or SMM (System Management Mode) memory incursions
- Patented IPMI KCS channel privileged access authorization (USPTO Patent# 11,256,810)
- Host and management domain authorization, including integration with CyberArk for enterprise password management
- KMIP (Key Management Interoperability Protocol) compliant, including support for IBM SKLM and Thales KeySecure
- Reduced "out of box" attack surface
- Configurable network services
- FIPS 140-3 (in progress) validated cryptography for XCC
- CNSA Suite 1.0 Quantum-resistant cryptography for XCC
- Lenovo System Guard

# Standards Compliance and/or Support

- NIST SP800-131A rev 2 "Transitioning the Use of Cryptographic Algorithms and Key Lengths"
- NIST SP800-147B "BIOS Protection Guidelines for Servers"
- NIST SP800-193 "Platform Firmware Resiliency Guidelines"
- ISO/IEC 11889 "Trusted Platform Module Library"
- Common Criteria TCG Protection Profile for "PC Client Specific TPM 2.0"
- European Union Commission Regulation 2019/424 ("ErP Lot 9") "Ecodesign Requirements for Servers and Data Storage Products" Secure Data Deletion
- Optional FIPS 140-2 validated Self-Encrypting Disks (SEDs) with external KMIP-based key management
- Product and Supply Chain Security
  - Suppliers validated through Lenovo's Trusted Supplier Program

- Developed in accordance with Lenovo's Secure Development Lifecycle (LSDL)
- Continuous firmware security validation through automated testing, including static code analysis, dynamic network and web vulnerability testing, software composition analysis, and subsystem-specific testing, such as UEFI security configuration validation
- Ongoing security reviews by US-based security experts, with attestation letters available from our third-party security partners
- Digitally signed firmware, stored and built on US-based infrastructure and signed on US-based Hardware Security Modules (HSMs)
- Manufacturing transparency via Intel Transparent Supply Chain (for details, see https://lenovopress.com/lp1434-introduction-to-intel-transparent-supply-chain-on-lenovothinksystem-servers)
- TAA (Trade Agreements Act) compliant manufacturing, by default in Mexico for North American markets with additional US and EU manufacturing options
- US 2019 NDAA (National Defense Authorization Act) Section 889 compliant

# **Rack installation**

The following table lists the rack installation options that are available for the SR630 V3.

| Part number   | Feature Code         | Description  |  |
|---------------|----------------------|--|--|
| Rail slides   | Rail slides          |  |  |
| 4M17A13564    | BK7W                 | ThinkSystem Toolless Friction Rail v2                  |  |
| 4M17A11754    | B8LA                 | ThinkSystem Toolless Slide Rail Kit v2                 |  |
| 4M17A11758    | B8LC                 | ThinkSystem Toolless Slide Rail Kit v2 with 1U CMA     |  |
| Cable Managem | Cable Management Arm |  |  |
| 7M27A05699    | B136                 | ThinkSystem 1U CMA Upgrade Kit for Toolless Slide Rail |  |

Table 91. Rack installation options

The following table summarizes the rail kit features and specifications.

Table 92. Rail kit features and specifications summary

| Option name  | ThinkSystem Toolless<br>Friction Rail v2                                      | ThinkSystem Toolless<br>Slide Rail Kit v2                                     | ThinkSystem Toolless<br>Slide Rail Kit v2 with 1U<br>CMA                      |
|--|---|---|---|
| Option part number   | 4M17A13564  | 4M17A11754  | 4M17A11758  |
| Rail type  | Half-out slide rail (friction)  | Full-out slide rail (ball bearing)  | Full-out slide rail (ball bearing)  |
| Toolless installation  | Yes   | Yes   | Yes   |
| CMA support  | No  | Optional, 7M27A05699*   | Included  |
| Supported rack type  | Four-post IBM and Lenovo<br>standard rack, complying<br>with the IEC standard | Four-post IBM and Lenovo<br>standard rack, complying<br>with the IEC standard | Four-post IBM and Lenovo<br>standard rack, complying<br>with the IEC standard |
| In-rack server<br>maintenance                                      | No  | Yes   | Yes   |
| 1U PDU support   | Yes   | Yes   | Yes   |
| 0U PDU support   | Yes   | Limited support**   | Limited support**   |
| Supported mounting holes   | Square or round   | Square or round   | Square or round   |
| Thickness of mounting flanges                                      | 2.0-3.3 mm (0.08-0.13<br>inches)  | 2.0-3.3 mm (0.08-0.13 inches)   | 2.0-3.3 mm (0.08-0.13 inches)   |
| Supported distance<br>between front and rear<br>mounting flanges ‡ | 610-864 mm (24-34 inches)   | 610-813 mm (24-32 inches)   | 610-813 mm (24-32 inches)   |
| Rail length†   | 751 mm (29.6 inches)  | 740 mm (29.1 inches)  | 820 mm (32.3 inches)  |

\* CMA mounting brackets are not preinstalled on the rail. The CMA mounting brackets are contained in the CMA option kit package and you will need to install the CMA mounting brackets first. For detailed instructions, refer to the documentation that comes with the CMA option kit.

\*\* If you want to install the rails and a 0U PDU into the same rack, the rack must meet the height and depth requirements as described in ThinkSystem Rail Support Matrix.

‡ For best performance, it is recommended that you install the rails to the racks with a 719-mm distance (28.31-inch, Lenovo rack default distance) between the front and rear mounting flanges.

† Measured when mounted on the rack, from the front surface of the front mounting flange to the rear most point of the rail. Rail is in closed position.

# **Operating system support**

The SR630 V3 supports the following operating systems:

- Microsoft Windows Server 2019
- Microsoft Windows Server 2022
- Red Hat Enterprise Linux 8.6
- Red Hat Enterprise Linux 8.7
- Red Hat Enterprise Linux 8.8
- Red Hat Enterprise Linux 8.9
- Red Hat Enterprise Linux 9.0
- Red Hat Enterprise Linux 9.1
- Red Hat Enterprise Linux 9.2
- Red Hat Enterprise Linux 9.3
- SUSE Linux Enterprise Server 15 SP4
- SUSE Linux Enterprise Server 15 SP5
- SUSE Linux Enterprise Server 15 Xen SP4
- SUSE Linux Enterprise Server 15 Xen SP5
- Ubuntu 22.04 LTS 64-bit
- VMware ESXi 7.0 U3
- VMware ESXi 8.0
- VMware ESXi 8.0 U1
- VMware ESXi 8.0 U2

For a complete list of supported, certified and tested operating systems, plus additional details and links to relevant web sites, see the Operating System Interoperability Guide: https://lenovopress.lenovo.com/osig#servers=sr630-v3-7d72-7d73

For configure-to-order configurations, the server can be preloaded with VMware ESXi installed on M.2 cards. Ordering information is listed in the following table.

| Part number | Feature code | Description                            |
|-------------|--------------|--|
| CTO only    | BMEY         | VMware ESXi 7.0 U3 (Factory Installed) |
| CTO only    | BMT5         | VMware ESXi 8.0 (Factory Installed)    |
| CTO only    | BQ8S         | VMware ESXi 8.0 U1 (Factory Installed) |
| CTO only    | BYC7         | VMware ESXi 8.0 U2 (Factory Installed) |

Table 93. VMware ESXi preload

Configuration rule:

 An ESXi preload cannot be selected if the configuration includes an NVIDIA GPU (ESXi preload cannot include the NVIDIA driver)

You can download supported VMware vSphere hypervisor images from the following web page and load it on the M.2 drives or 7mm drives using the instructions provided: https://ymware.lenovo.com/content/custom\_iso/

# Physical and electrical specifications

The SR630 V3 has the following overall physical dimensions, excluding components that extend outside the standard chassis, such as EIA flanges, front security bezel (if any), and power supply handles:

- Width: 440 mm (17.3 inches)
- Height: 43 mm (1.7 inches)
- Depth: 773 mm (30.4 inches)

The following table lists the detailed dimensions. See the figure below for the definition of each dimension.

| Table 94. | Detailed | dimensions |
|-----------|----------|------------|
|-----------|----------|------------|

| Dimension                                 | Description  |
|---|--|
| 482 mm                                    | X <sub>a</sub> = Width, to the outsides of the front EIA flanges   |
| 435 mm                                    | X <sub>b</sub> = Width, to the rack rail mating surfaces   |
| 440 mm                                    | X <sub>c</sub> = Width, to the outer most chassis body feature   |
| 43 mm                                     | $Y_a$ = Height, from the bottom of chassis to the top of the chassis   |
| 724 mm                                    | $Z_a$ = Depth, from the rack flange mating surface to the rearmost I/O port surface                                      |
| 738 mm                                    | $Z_b$ = Depth, from the rack flange mating surface to the rearmost feature of the chassis body                           |
| 754 mm (≤1100W PSU)<br>782 mm (1800W PSU) | $Z_c$ = Depth, from the rack flange mating surface to the rearmost feature such as power supply handle                   |
| 36 mm                                     | $Z_d$ = Depth, from the forwardmost feature on front of EIA flange to the rack flange mating surface                     |
| 47 mm                                     | $Z_e$ = Depth, from the front of security bezel (if applicable) or forwardmost feature to the rack flange mating surface |

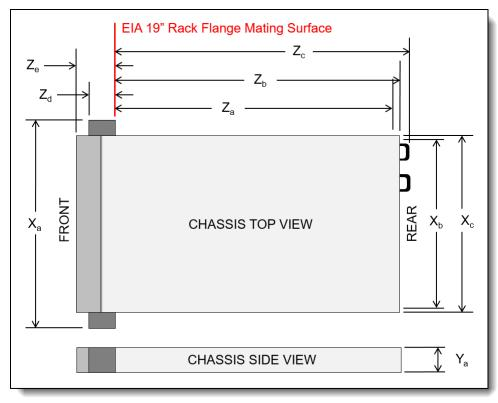


Figure 26. Server dimensions

The shipping dimensions (cardboard packaging) of the SR630 V3 are as follows:

- Width: 587 mm (23.1 inches)
- Height: 225 mm (8.9 inches)
- Depth: 998 mm (39.3 inches)

The server has the following weight:

- Maximum: 20.8 kg (45.9 lb)
- Maximum with packaging, rail kit, CMA: 27.8 kg (61.3 lb)

The server has the following electrical specifications for AC input power supplies:

- Input voltage:
  - 100 to 127 (nominal) Vac, 50 Hz or 60 Hz
  - 200 to 240 (nominal) Vac, 50 Hz or 60 Hz
  - 180 to 300 Vdc (China only)
- Inlet current: see the following table.

Table 95. Maximum inlet current

| Part<br>number | Description   | 100V<br>AC    | 200V<br>AC | 220V<br>AC | 240V<br>DC |  |
|----------------|---|---------------|------------|------------|------------|--|
| AC input pov   | ver - 80 PLUS Titanium efficiency                                     |               | -          |            |            |  |
| 4P57A82019     | ThinkSystem 750W 230V Titanium Hot-Swap Gen2 Power<br>Supply v3       | No<br>support | 4A         | 3.6A       | 3.3A       |  |
| 4P57A72666     | ThinkSystem 1100W 230V Titanium Hot-Swap Gen2 Power<br>Supply         | No<br>support | 5.9A       | 5.3A       | 5A         |  |
| 4P57A78359     | ThinkSystem 1800W 230V Titanium Hot-Swap Gen2 Power Supply            | No<br>support | 9.7A       | 8.7A       | 8.3A       |  |
| AC input pov   | ver - 80 PLUS Platinum efficiency                                     | •             |            | •          |            |  |
| 4P57A72670     | ThinkSystem 750W 230V/115V Platinum Hot-Swap Gen2<br>Power Supply v3  | 8.4A          | 4.1A       | 3.69A      | 3.5A       |  |
| 4P57A72671     | ThinkSystem 1100W 230V/115V Platinum Hot-Swap Gen2<br>Power Supply v3 | 12A           | 6A         | 5.4A       | 5.1A       |  |
| 4P57A26294     | ThinkSystem 1800W 230V Platinum Hot-Swap Gen2 Power<br>Supply v2      | No<br>support | 10A        | 9.1A       | 9A         |  |

Electrical specifications for DC input power supply:

- Input voltage: -48 to -60 Vdc
- Inlet current (1100W power supply): 26 A

# **Operating environment**

The SR630 V3 server complies with ASHRAE Class A2 specifications with most configurations, and depending on the hardware configuration, also complies with ASHRAE Class A3 and Class A4 specifications. System performance may be impacted when operating temperature is outside ASHRAE A2 specification.

Depending on the hardware configuration, the SR630 V3 server also complies with ASHRAE Class H1 specification. System performance may be impacted when operating temperature is outside ASHRAE H1 specification.

Topics in this section:

- Ambient temperature requirements
- Temperature and humidity
- Acoustical noise emissions
- Shock and vibration
- Particulate contamination

## Ambient temperature requirements

Additional restrictions to ASHRAE support, based on server configuration, are as follows:

The ambient temperature must be no more than 25°C if your server meets the following conditions:
 Processors 300 W ≤ TDP ≤ 350 W

- Installed with the Liquid Assisted Cooling Module (LACM)
- The ambient temperature must be no more than 30°C if your server meets any of the following conditions:
  - Processors 205 W < TDP  $\leq$  350 W
  - Installed with any rear 2.5-inch NVMe drive
  - Installed with any 256 GB DIMM
  - Installed with any passive GPU
  - Installed with any ConnectX-6/ConnectX-7 adapters with the AOC transceiver
  - Installed with parts with AOC transceivers and the rate is greater than 25 GB
- The ambient temperature must be no more than 35°C if your server meets any of the following conditions:
  - Processors 165 W < TDP  $\leq$  205 W
  - Installed with any 128 GB DIMM
  - Installed with any front NVMe drive or rear NVMe AIC SSD
  - Installed with any 7mm boot drive
  - Installed with any M.2 NVMe drive
  - Installed with any rear 2.5-inch SAS/SATA drive
  - Installed with Broadcom 57454 10GBASE-T 4-port OCP/ Broadcom 57416 10GBASE-T 2-port OCP
  - Installed with PCIe network adapters and OCP modules at a rate greater than or equal to 100 GB
  - Installed with parts with AOC transceivers and at the rate of 25 GB
- The ambient temperature must be no more than 45°C if the processor TDP  $\leq$  185 W.

For additional information, see the Environmental specifications and Thermal rules sections in the product documentation:

https://pubs.lenovo.com/sr630-v3/server\_specifications\_environmental https://pubs.lenovo.com/sr630-v3/thermal rules

## **Temperature and humidity**

The server is supported in the following environment:

- Air temperature:
  - Operating:
    - ASHRAE Class A2: 10°C to 35°C (50°F to 95°F); the maximum ambient temperature decreases by 1°C for every 300 m (984 ft) increase in altitude above 900 m (2,953 ft).
    - ASHRAE Class A3: 5°C to 40°C (41°F to 104°F); the maximum ambient temperature decreases by 1°C for every 175 m (574 ft) increase in altitude above 900 m (2,953 ft).
    - ASHRAE Class A4: 5°C to 45°C (41°F to 113°F); the maximum ambient temperature decreases by 1°C for every 125 m (410 ft) increase in altitude above 900 m (2,953 ft).
    - ASHRAE Class H1: 5 °C to 25 °C (41 °F to 77 °F); Decrease the maximum ambient temperature by 1°C for every 500 m (1640 ft) increase in altitude above 900 m (2,953 ft).
    - Server off: 5°C to 45°C (41°F to 113°F)
    - Shipment/storage: -40°C to 60°C (-40°F to 140°F)
- Maximum altitude: 3,050 m (10,000 ft)
- Relative Humidity (non-condensing):
  - Operating
    - ASHRAE Class A2: 8% to 80%; maximum dew point: 21°C (70°F)
    - ASHRAE Class A3: 8% to 85%; maximum dew point: 24°C (75°F)
    - ASHRAE Class A4: 8% to 90%; maximum dew point: 24°C (75°F)
    - ASHRAE Class H1: 8% to 80%; Maximum dew point: 17°C (63°F)
  - Shipment/storage: 8% to 90%

# Acoustical noise emissions

The server has the following acoustic noise emissions declaration:

- Sound power level (L<sub>WAd</sub>):
  - Idling: 5.6 Bel(Min), 6.7 Bel (Typical), 6.7 Bel (GPU rich), 7.5 Bel (Storage rich)
  - Operating: 7.6 Bel(Min), 8.7 Bel (Typical), 8.3 Bel (GPU rich), 7.7 Bel (Storage rich)
- Sound pressure level (L pAm):
  - Idling: 41.3 dBA (Min), 52.5 dBA (Typical), 52.5 dBA (GPU rich), 60.1 dBA (Storage rich)
  - Operating: 61.5 dBA (Min), 72.5 dBA (Typical), 67.8 dBA (GPU rich), 62.8 dBA (Storage rich)

## Notes:

- These sound levels were measured in controlled acoustical environments according to procedures specified by ISO7779 and are reported in accordance with ISO 9296.
- The declared acoustic sound levels are based on the following configurations, which may change depending on configuration/conditions :
  - Min: 2x 240W CPU, 24x 64GB RDIMMs, 8x SAS HDD, RAID 440-16i, Broadcom 5719 1GbE RJ45 4-port OCP Ethernet Adapter, 2x 1100W PSU
  - Typical: 2x 300W CPU, 24x 64GB RDIMMs, 10x SAS HDD, RAID 940-16i, Broadcom 5719 1GbE RJ45 4-port OCP Ethernet Adapter, 2x 1100W PSU
  - GPU rich: 2x 300W CPU, 24x 64GB RDIMMs, 10x SAS HDD, RAID 940-16i, Broadcom 5719 1GbE RJ45 4-port OCP Ethernet Adapter, 1x A2 GPU, 2x 1100W PSU
  - Storage rich: 2x 240W CPU, 12x 64GB RDIMMs, 12x SAS HDD, RAID 940-16i, Broadcom 5719 1GbE RJ45 4-port OCP Ethernet Adapter, 2x 750W PSU
- Government regulations (such as those prescribed by OSHA or European Community Directives) may govern noise level exposure in the workplace and may apply to you and your server installation. The actual sound pressure levels in your installation depend upon a variety of factors, including the number of racks in the installation; the size, materials, and configuration of the room; the noise levels from other equipment; the room ambient temperature, and employee's location in relation to the equipment. Further, compliance with such government regulations depends on a variety of additional factors, including the duration of employees' exposure and whether employees wear hearing protection. Lenovo recommends that you consult with qualified experts in this field to determine whether you are in compliance with the applicable regulations.

## Shock and vibration

The server has the following vibration and shock limits:

- Vibration:
  - Operating: 0.21 G rms at 5 Hz to 500 Hz for 15 minutes across 3 axes
  - Non-operating: 1.04 G rms at 2 Hz to 200 Hz for 15 minutes across 6 surfaces
- Shock:
  - Operating: 15 G for 3 milliseconds in each direction (positive and negative X, Y, and Z axes)
  - Non-operating:
    - 12 kg 22 kg: 50 G for 152 in./sec velocity change across 6 surfaces

## Particulate contamination

Airborne particulates (including metal flakes or particles) and reactive gases acting alone or in combination with other environmental factors such as humidity or temperature might damage the system that might cause the system to malfunction or stop working altogether.

The following specifications indicate the limits of particulates that the system can tolerate:

- Reactive gases:
  - The copper reactivity level shall be less than 200 Angstroms per month (Å/month)
  - The silver reactivity level shall be less than 200 Å/month

- Airborne particulates:
  - The room air should be continuously filtered with MERV 8 filters.
  - Air entering a data center should be filtered with MERV 11 or preferably MERV 13 filters.
  - The deliquescent relative humidity of the particulate contamination should be more than 60% RH
  - · Environment must be free of zinc whiskers

For additional information, see the Specifications section of the documentation for the server, available from the Lenovo Documents site, https://pubs.lenovo.com/

# Water infrastructure for the Lenovo Neptune Processor DWC Module

The Lenovo Neptune Processor DWC Module is the liquid-based processor cooling offering for the SR630 V3, as described in the Lenovo Neptune Processor DWC Module section.

The DWC module requires the following water infrastructure components in the rack cabinet and data center:

• Supported 42U or 48U rack cabinet

The 42U or 48U Heavy Duty Rack Cabinet (machine types 7D6D or 7D6E) are supported. Two 0U mounting points are required for the water manifolds, at the rear of the rack cabinet, one either side.

For information about the 42U and 48U Heavy Duty Rack Cabinets, see the product guide: https://lenovopress.lenovo.com/lp1498-lenovo-heavy-duty-rack-cabinets

• 38-port water manifold, installed in the rear of the rack cabinet

The manifold provides quick-disconnect couplings that each server in the rack are connected to. Ordering information is in the table below.

• Coolant distribution unit (CDU), either in-rack or in-row

In-rack CDUs are installed at the bottom of the rack cabinet. The supported in-rack CDU is as follows:

 Lenovo Neptune DWC RM100 In-Rack CDU; see the RM100 In-Rack Coolant Distribution Unit section

In-row CDUs are separate cabinets that are typically installed at the end of a row of rack cabinets. Examples of suitable in-row CDUs include (but not limited to):

- CoolTera FS400 310KW CDU
- Vertiv Liebert XDU60 60KW CDU
- Hose kit to connect to the CDU to the manifold

Ordering information is in the table.

The following figure shows the major components of the solution.

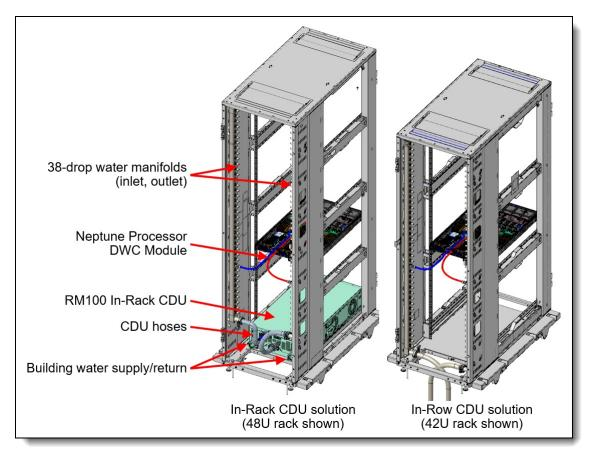


Figure 27. Water manifold connections

Configuration requirements:

- Maximum number of SR630 V3 servers support in a rack:
  - 48U rack: 38 servers
  - 42U rack with in-rack CDU: 35 servers
  - 42U rack without in-rack CDU: 38 servers
- Inlet water flow rate:
  - 0.5 LPM: Maximum 40°C inlet water temperature
  - 1.0 LPM: Maximum 45°C inlet water temperature
  - 1.5 LPM: Maximum 50°C inlet water temperature
- Water pressure requirement:
  - Maximum operating node inlet pressure = 43.5 psi (3 Bar)

The 38-drop water manifold and hoses can be ordered as part numbers or by using the CTO process in the configurators using CTO model 7DE6CTO1WW. The following table lists the ordering information for the water manifold for the Neptune Processor DWC Module.

# Table 96. Ordering information

| Part number      | Feature code<br>(7DE6CTO1WW) | Description  |
|------------------|------------------------------|--|
| Manifold for 42U | and 48U rack cabir           | net  |
| 4XF7A90061       | BXHD                         | ThinkSystem Neptune DWC 38 Port Rack Manifold                      |
| Hoses to connec  | t the manifold to an         | in-rack CDU  |
| 4XF7A90232       | BXHE                         | Connection Set, for 38 Ports Manifold with in-Rack CDU in 42U Rack |
| 4XF7A90233       | BXHF                         | Connection Set, for 38 Ports Manifold with in-Rack CDU in 48U Rack |
| Hoses to connec  | t the manifold to an         | in-row CDU   |
| 4XF7A90234       | BXHG                         | Hose Set, 1 inch EPDM, 1.3m, for 38 Ports manifold for in-row CDU  |
| 4XF7A90235       | ВХНН                         | Hose Set, 1 inch EPDM, 2.3m, for 38 Ports manifold for in-row CDU  |

Configuration notes:

- This water connection solution cannot be used with Lenovo's water-cooled servers as the water requirements are different.
- The hoses for in-row CDUs have Eaton FD83 quick-disconnect couplings

# **RM100 In-Rack Coolant Distribution Unit**

The RM100 In-Rack Coolant Distribution Unit (CDU) can provide 100kW cooling capacity within the rack cabinet. It is designed as a 4U high rack device installed at the bottom of the rack. The CDU is supported in the 42U and 48U Heavy Duty Rack Cabinets.

For information about the 42U and 48U Heavy Duty Rack Cabinets, see the product guide: https://lenovopress.lenovo.com/lp1498-lenovo-heavy-duty-rack-cabinets

The following figure shows the RM100 CDU.



Figure 28. RM100 In-Rack Coolant Distribution Unit

The CDU can be ordered using the CTO process in the configurators using machine type 7DBL. The following table lists the base CTO model and base feature code.

Table 97. Ordering information

| CTO model  | Base feature | Description                          |
|------------|--------------|--------------------------------------|
| 7DBLCTOLWW | BRL4         | Lenovo Neptune DWC RM100 In-Rack CDU |

For details and exact specification of the CDU, see the In-Rack CDU Operation & Maintenance Guide: https://pubs.lenovo.com/hdc\_rackcabinet/rm100\_user\_guide.pdf

**Professional Services**: The factory integration of the In-Rack CDU requires Lenovo Professional Services review and approval for warranty and associated extended services. Before ordering CDU and manifold, contact the Lenovo Professional Services team (CDUsupport@lenovo.com).

# Warranty and Support

The SR630 V3 has a 1-year or 3-year warranty based on the machine type of the system:

- 7D72 1 year warranty
- 7D73 3 year warranty

The standard warranty terms are customer-replaceable unit (CRU) and onsite (for field-replaceable units FRUs only) with standard call center support during normal business hours and 9x5 Next Business Day Parts Delivered.

Lenovo's additional support services provide a sophisticated, unified support structure for your data center, with an experience consistently ranked number one in customer satisfaction worldwide. Available offerings include:

## • Premier Support

Premier Support provides a Lenovo-owned customer experience and delivers direct access to technicians skilled in hardware, software, and advanced troubleshooting, in addition to the following:

- Direct technician-to-technician access through a dedicated phone line
- 24x7x365 remote support
- Single point of contact service
- End to end case management
- Third-party collaborative software support
- · Online case tools and live chat support
- · On-demand remote system analysis

#### • Warranty Upgrade (Preconfigured Support)

Services are available to meet the on-site response time targets that match the criticality of your systems.

- 3, 4, or 5 years of service coverage
- 1-year or 2-year post-warranty extensions
- **Foundation Service**: 9x5 service coverage with next business day onsite response. YourDrive YourData is an optional extra (see below).
- **Essential Service:** 24x7 service coverage with 4-hour onsite response or 24-hour committed repair (available only in select markets). Bundled with YourDrive YourData.
- Advanced Service: 24x7 service coverage with 2-hour onsite response or 6-hour committed repair (available only in select markets). Bundled with YourDrive YourData.

#### Managed Services

Lenovo Managed Services provides continuous 24x7 remote monitoring (plus 24x7 call center availability) and proactive management of your data center using state-of-the-art tools, systems, and practices by a team of highly skilled and experienced Lenovo services professionals.

Quarterly reviews check error logs, verify firmware & OS device driver levels, and software as needed. We'll also maintain records of latest patches, critical updates, and firmware levels, to ensure you systems are providing business value through optimized performance.

#### Technical Account Management (TAM)

A Lenovo Technical Account Manager helps you optimize the operation of your data center based on a deep understanding of your business. You gain direct access to your Lenovo TAM, who serves as your single point of contact to expedite service requests, provide status updates, and furnish reports to track incidents over time. In addition, your TAM will help proactively make service recommendations and manage your service relationship with Lenovo to make certain your needs are met.

## • Enterprise Server Software Support

Enterprise Software Support is an additional support service providing customers with software support on Microsoft, Red Hat, SUSE, and VMware applications and systems. Around the clock availability for critical problems plus unlimited calls and incidents helps customers address challenges fast, without incremental costs. Support staff can answer troubleshooting and diagnostic questions, address product comparability and interoperability issues, isolate causes of problems, report defects to software vendors, and more.

## • YourDrive YourData

Lenovo's YourDrive YourData is a multi-drive retention offering that ensures your data is always under your control, regardless of the number of drives that are installed in your Lenovo server. In the unlikely event of a drive failure, you retain possession of your drive while Lenovo replaces the failed drive part. Your data stays safely on your premises, in your hands. The YourDrive YourData service can be purchased in convenient bundles and is optional with Foundation Service. It is bundled with Essential Service and Advanced Service.

# • Health Check

Having a trusted partner who can perform regular and detailed health checks is central to maintaining efficiency and ensuring that your systems and business are always running at their best. Health Check supports Lenovo-branded server, storage, and networking devices, as well as select Lenovo-supported products from other vendors that are sold by Lenovo or a Lenovo-Authorized Reseller.

Examples of region-specific warranty terms are second or longer business day parts delivery or parts-only base warranty.

If warranty terms and conditions include onsite labor for repair or replacement of parts, Lenovo will dispatch a service technician to the customer site to perform the replacement. Onsite labor under base warranty is limited to labor for replacement of parts that have been determined to be field-replaceable units (FRUs). Parts that are determined to be customer-replaceable units (CRUs) do not include onsite labor under base warranty.

If warranty terms include parts-only base warranty, Lenovo is responsible for delivering only replacement parts that are under base warranty (including FRUs) that will be sent to a requested location for self-service. Parts-only service does not include a service technician being dispatched onsite. Parts must be changed at customer's own cost and labor and defective parts must be returned following the instructions supplied with the spare parts.

Lenovo Service offerings are region-specific. Not all preconfigured support and upgrade options are available in every region. For information about Lenovo service upgrade offerings that are available in your region, refer to the following resources:

- Service part numbers in Lenovo Data Center Solution Configurator (DCSC): http://dcsc.lenovo.com/#/services
- Lenovo Services Availability Locator http://lenovolocator.com/

For service definitions, region-specific details, and service limitations, please refer to the following documents:

- Lenovo Statement of Limited Warranty for Infrastructure Solutions Group (ISG) Servers and System Storage http://pcsupport.lenovo.com/us/en/solutions/ht503310
- Lenovo Data Center Services Agreement
   http://support.lenovo.com/us/en/solutions/ht116628

# Services

Lenovo Services is a dedicated partner to your success. Our goal is to reduce your capital outlays, mitigate your IT risks, and accelerate your time to productivity.

**Note**: Some service options may not be available in all markets or regions. For more information, go to https://www.lenovo.com/services. For information about Lenovo service upgrade offerings that are available in your region, contact your local Lenovo sales representative or business partner.

Here's a more in-depth look at what we can do for you:

## Asset Recovery Services

Asset Recovery Services (ARS) helps customers recover the maximum value from their end-of-life equipment in a cost-effective and secure way. On top of simplifying the transition from old to new equipment, ARS mitigates environmental and data security risks associated with data center equipment disposal. Lenovo ARS is a cash-back solution for equipment based on its remaining market value, yielding maximum value from aging assets and lowering total cost of ownership for your customers. For more information, see the ARS page, https://lenovopress.com/lp1266-reduce-e-waste-and-grow-your-bottom-line-with-lenovo-ars.

#### Assessment Services

An Assessment helps solve your IT challenges through an onsite, multi-day session with a Lenovo technology expert. We perform a tools-based assessment which provides a comprehensive and thorough review of a company's environment and technology systems. In addition to the technology based functional requirements, the consultant also discusses and records the non-functional business requirements, challenges, and constraints. Assessments help organizations like yours, no matter how large or small, get a better return on your IT investment and overcome challenges in the ever-changing technology landscape.

## • Design Services

Professional Services consultants perform infrastructure design and implementation planning to support your strategy. The high-level architectures provided by the assessment service are turned into low level designs and wiring diagrams, which are reviewed and approved prior to implementation. The implementation plan will demonstrate an outcome-based proposal to provide business capabilities through infrastructure with a risk-mitigated project plan.

#### • Basic Hardware Installation

Lenovo experts can seamlessly manage the physical installation of your server, storage, or networking hardware. Working at a time convenient for you (business hours or off shift), the technician will unpack and inspect the systems on your site, install options, mount in a rack cabinet, connect to power and network, check and update firmware to the latest levels, verify operation, and dispose of the packaging, allowing your team to focus on other priorities.

## • Deployment Services

When investing in new IT infrastructures, you need to ensure your business will see quick time to value with little to no disruption. Lenovo deployments are designed by development and engineering teams who know our Products & Solutions better than anyone else, and our technicians own the process from delivery to completion. Lenovo will conduct remote preparation and planning, configure & integrate systems, validate systems, verify and update appliance firmware, train on administrative tasks, and provide post-deployment documentation. Customer's IT teams leverage our skills to enable IT staff to transform with higher level roles and tasks.

#### • Integration, Migration, and Expansion Services

Move existing physical & virtual workloads easily, or determine technical requirements to support increased workloads while maximizing performance. Includes tuning, validation, and documenting ongoing run processes. Leverage migration assessment planning documents to perform necessary migrations.

# **Regulatory compliance**

The SR630 V3 conforms to the following standards:

- ANSI/UL 62368-1
- IEC 62368-1 (CB Certificate and CB Test Report)
- CSA C22.2 No. 62368-1
- Mexico NOM-019
- India BIS 13252 (Part 1)
- Germany GS
- TUV-GS (EN62368-1, and EK1-ITB2000)
- Brazil INMETRO
- South Africa NRCS LOA
- Ukraine UkrCEPRO
- Morocco CMIM Certification (CM)
- Russia, Belorussia and Kazakhstan, TP EAC 037/2016 (for RoHS)
- Russia, Belorussia and Kazakhstan, EAC: TP TC 004/2011 (for Safety); TP TC 020/2011 (for EMC)
- CE, UKCA Mark (EN55032 Class A, EN62368-1, EN55024, EN55035, EN61000-3-2, EN61000-3-3, (EU) 2019/424, and EN IEC 63000 (RoHS))
- CE, UKCA Mark (EN55032 Class A, EN62368-1, EN55035, EN61000-3-11, EN61000-3-12, (EU) 2019/424, and EN IEC 63000 (RoHS))
- FCC Verified to comply with Part 15 of the FCC Rules, Class A
- Canada ICES-003, issue 7, Class A
- CISPR 32, Class A, CISPR 35
- Korea KN32, Class A, KN35
- Japan VCCI, Class A
- Taiwan BSMI CNS15936, Class A; CNS15598-1; Section 5 of CNS15663
- Australia/New Zealand AS/NZS CISPR 32, Class A; AS/NZS 62368.1
- UL Green Guard, UL2819
- EPEAT (NSF/ ANSI 426) Bronze
- Japanese Energy-Saving Act
- EU2019/424 Energy Related Product (ErP Lot9)
- China CCC certificate, GB17625.1; GB4943.1; GB/T9254
- China CECP certificate, CQC3135
- China CELP certificate, HJ 2507-2011

# **External drive enclosures**

The server supports attachment to external drive enclosures using a RAID controller with external ports or a SAS host bus adapter. Adapters supported by the server are listed in the SAS adapters for external storage section.

**Note:** Information provided in this section is for ordering reference purposes only. For the operating system and adapter support details, refer to the interoperability matrix for a particular storage enclosure that can be found on the Lenovo Data Center Support web site: http://datacentersupport.lenovo.com

Table 98. External drive enclosures

| Model      | Description  |
|------------|--|
| 4587HC1    | Lenovo Storage D1212 Disk Expansion Enclosure (2U enclosure with 12x LFF drive bays)         |
| 4587HC2    | Lenovo Storage D1224 Disk Expansion Enclosure (2U enclosure with 24x SFF drive bays)         |
| 6413HC1    | Lenovo Storage D3284 High Density Expansion Enclosure (5U enclosure with 84x LFF drive bays) |
| 7DAHCTO1WW | Lenovo ThinkSystem D4390 Direct Attached Storage (4U enclosure with 90x LFF drive bays)      |

For details about supported drives, adapters, and cables, see the following Lenovo Press Product Guides:

- Lenovo Storage D1212 and D1224
   http://lenovopress.lenovo.com/lp0512
- Lenovo Storage D3284
   http://lenovopress.lenovo.com/lp0513
- Lenovo ThinkSystem D4390
   https://lenovopress.lenovo.com/lp1681

# External storage systems

Lenovo offers the ThinkSystem DE Series and ThinkSystem DM Series external storage systems for highperformance storage. See the DE Series and DM Series product guides for specific controller models, expansion enclosures and configuration options:

- ThinkSystem DE Series Storage https://lenovopress.com/storage/thinksystem/de-series#rt=product-guide
- ThinkSystem DM Series Storage https://lenovopress.com/storage/thinksystem/dm-series#rt=product-guide
- ThinkSystem DG Series Storage https://lenovopress.com/storage/thinksystem/dg-series#rt=product-guide

# External backup units

The following table lists the external backup options that are offered by Lenovo.

| Part number       | Description                               |
|-------------------|---|
| External RDX US   | B drives                                  |
| 4T27A10725        | ThinkSystem RDX External USB 3.0 Dock     |
| External SAS tap  | e backup drives                           |
| 6160S7E           | IBM TS2270 Tape Drive Model H7S           |
| 6160S8E           | IBM TS2280 Tape Drive Model H8S           |
| 6160S9E           | IBM TS2290 Tape Drive Model H9S           |
| External SAS tap  | e backup autoloaders                      |
| 6171S7R           | IBM TS2900 Tape Autoloader w/LTO7 HH SAS  |
| 6171S8R           | IBM TS2900 Tape Autoloader w/LTO8 HH SAS  |
| 6171S9R           | IBM TS2900 Tape Autoloader w/LTO9 HH SAS  |
| External tape bac | ckup libraries                            |
| 6741A1F           | IBM TS4300 3U Tape Library-Base Unit      |
| 6741A3F           | IBM TS4300 3U Tape Library-Expansion Unit |
| Full High 8 Gb Fi | bre Channel for TS4300                    |
| 01KP938           | LTO 7 FH Fibre Channel Drive              |
| 01KP954           | LTO 8 FH Fibre Channel Drive              |
| 02JH837           | LTO 9 FH Fibre Channel Drive              |
| Half High 8 Gb F  | ibre Channel for TS4300                   |
| 01KP936           | LTO 7 HH Fibre Channel Drive              |
| 01KP952           | LTO 8 HH Fibre Channel Drive              |
| 02JH835           | LTO 9 HH Fibre Channel Drive              |
| Half High 6 Gb S  | AS for TS4300                             |
| 01KP937           | LTO 7 HH SAS Drive                        |
| 01KP953           | LTO 8 HH SAS Drive                        |
| 02JH836           | LTO 9 HH SAS Drive                        |

Table 99. External backup options

For more information, see the list of Product Guides in the Backup units category: https://lenovopress.com/servers/options/backup

# **Fibre Channel SAN switches**

Lenovo offers the ThinkSystem DB Series of Fibre Channel SAN switches for high-performance storage expansion. See the DB Series product guides for models and configuration options:

• ThinkSystem DB Series SAN Switches: https://lenovopress.com/storage/switches/rack#rt=product-guide

# Uninterruptible power supply units

The following table lists the uninterruptible power supply (UPS) units that are offered by Lenovo.

| Part number | Description  |
|-------------|--|
| 55941AX     | RT1.5kVA 2U Rack or Tower UPS (100-125VAC)   |
| 55941KX     | RT1.5kVA 2U Rack or Tower UPS (200-240VAC)   |
| 55942AX     | RT2.2kVA 2U Rack or Tower UPS (100-125VAC)   |
| 55942KX     | RT2.2kVA 2U Rack or Tower UPS (200-240VAC)   |
| 55943AX     | RT3kVA 2U Rack or Tower UPS (100-125VAC)   |
| 55943KX     | RT3kVA 2U Rack or Tower UPS (200-240VAC)   |
| 55945KX     | RT5kVA 3U Rack or Tower UPS (200-240VAC)   |
| 55946KX     | RT6kVA 3U Rack or Tower UPS (200-240VAC)   |
| 55948KX     | RT8kVA 6U Rack or Tower UPS (200-240VAC)   |
| 55949KX     | RT11kVA 6U Rack or Tower UPS (200-240VAC)  |
| 55948PX     | RT8kVA 6U 3:1 Phase Rack or Tower UPS (380-415VAC)   |
| 55949PX     | RT11kVA 6U 3:1 Phase Rack or Tower UPS (380-415VAC)  |
| 55943KT†    | ThinkSystem RT3kVA 2U Standard UPS (200-230VAC) (2x C13 10A, 2x GB 10A, 1x C19 16A outlets)    |
| 55943LT†    | ThinkSystem RT3kVA 2U Long Backup UPS (200-230VAC) (2x C13 10A, 2x GB 10A, 1x C19 16A outlets) |
| 55946KT†    | ThinkSystem RT6kVA 5U UPS (200-230VAC) (2x C13 10A outlets, 1x Terminal Block output)          |
| 5594XKT†    | ThinkSystem RT10kVA 5U UPS (200-230VAC) (2x C13 10A outlets, 1x Terminal Block output)         |

Table 100. Uninterruptible power supply units

† Only available in China and the Asia Pacific market.

For more information, see the list of Product Guides in the UPS category: https://lenovopress.com/servers/options/ups

# Power distribution units

The following table lists the power distribution units (PDUs) that are offered by Lenovo.

| Part<br>number | Feature<br>code | Description   | ANZ   | ASEAN | Brazil | EET | MEA | RUCIS | WE | НТК   | INDIA  | JAPAN | LA | NA | PRC |
|----------------|-----------------|---|-------|-------|--------|-----|-----|-------|----|---|--|-------|----|----|-----|
| 0U Basic PDL   | Js              |   |       |       |        |     |     |       |    |   |  |       |    |    |     |
| 00YJ776        | ATZY            | 0U 36 C13/6 C19 24A 1 Phase PDU                                       | Ν     | Υ     | Υ      | Ν   | Ν   | Ν     | Ν  | Ν   | Ν  | Y     | Y  | Y  | Ν   |
| 0U Switched    | and Moni        | tored PDUs  | _     | _     | _      |     |     | _     |    |   |  |       |    |    | -   |
| 00YJ783        | AU04            | 0U 12 C13/12 C19 Switched and Monitored 48A 3 Phase PDU               | Ν     | Ν     | Y      | Ν   | Ν   | Ν     | Y  | Ν   | Ν  | Y     | Y  | Y  | N   |
| 00YJ781        | AU03            | 0U 20 C13/4 C19 Switched and Monitored 24A<br>1 Phase PDU             | N     | Ν     | Y      | Ν   | Y   | Ν     | Y  | Ν   | Ν  | Y     | Y  | Y  | Ν   |
| 1U Switched    | and Moni        | tored PDUs  |       |       |        |     |     |       |    |   |  |       |    |    |     |
| 4PU7A81117     | BNDV            | 1U 18 C19/C13 switched and monitored 48A 3P WYE PDU - ETL             | Ν     | Ν     | Ν      | Ν   | Ν   | Ν     | Ν  | Ν   | N  | N     | N  | Y  | Ν   |
| 4PU7A77467     | BLC4            | 1U 18 C19/C13 Switched and Monitored 80A 3P Delta PDU                 | Ν     | Ν     | Ν      | Ν   | Ν   | Ν     | Ν  | Ν   | Ν  | Y     | Ν  | Y  | Ν   |
| 4PU7A77469     | BLC6            | 1U 12 C19/C13 switched and monitored 60A 3P Delta PDU                 | Ν     | Ν     | Ν      | Ν   | Ν   | Ν     | Ν  | Ν   | Ν  | N     | Ν  | Y  | Ν   |
| 4PU7A77468     | BLC5            | 1U 12 C19/C13 switched and monitored 32A 3P WYE PDU                   | Y     | Y     | Y      | Y   | Y   | Y     | Y  | Y   | Y  | N     | Y  | Y  | Y   |
| 4PU7A81118     | BNDW            | 1U 18 C19/C13 switched and monitored 48A 3P WYE PDU - CE              | Y     | Y     | Y      | Y   | Y   | Y     | Y  | Y   | Y  | N     | Y  | N  | Y   |
| 1U Ultra Dens  | sity Enter      | prise PDUs (9x IEC 320 C13 + 3x IEC 320 C19 o                         | outle | ets)  |        |     |     |       |    |   |  |       |    |    |     |
| 71763NU        | 6051            | Ultra Density Enterprise C19/C13 PDU<br>60A/208V/3PH                  | Ν     | Ν     | Y      | Ν   | Ν   | Ν     | Ν  | Ν   | Ν  | Y     | Y  | Y  | N   |
| 71762NX        | 6091            | Ultra Density Enterprise C19/C13 PDU Module                           | Υ     | Υ     | Υ      | Υ   | Υ   | Υ     | Υ  | Υ   | Υ  | Y     | Υ  | Υ  | Υ   |
| 1U C13 Enter   | prise PDl       | Js (12x IEC 320 C13 outlets)  | -     |       |        |     |     |       |    |   |  |       |    |    | -   |
| 39Y8941        | 6010            | DPI C13 Enterprise PDU Module (WW)                                    | Υ     | Υ     | Υ      | Υ   | Υ   | Υ     | Υ  | Υ   | Υ  | Y     | Υ  | Υ  | Υ   |
| 1U Front-end   | PDUs (3)        | (IEC 320 C19 outlets)   | •     |       |        |     |     |       |    |   |  |       |    |    |     |
| 39Y8938        | 6002            | DPI Single-phase 30A/120V Front-end PDU (US)                          | Y     | Y     | Y      | Y   | Y   | Y     | Y  | Y   | Y  | Y     | Y  | Y  | Y   |
| 39Y8939        | 6003            | DPI Single-phase 30A/208V Front-end PDU (US)                          | Y     | Y     | Y      | Y   | Y   | Y     | Y  | Y   | Y  | Y     | Y  | Y  | Y   |
| 39Y8934        | 6005            | DPI Single-phase 32A/230V Front-end PDU<br>(International)            | Y     | Y     | Y      | Y   | Y   | Y     | Y  | Y   | Y  | Y     | Y  | Y  | Y   |
| 39Y8940        | 6004            | DPI Single-phase 60A/208V Front-end PDU (US)                          | Y     | Ν     | Y      | Y   | Y   | Y     | Y  | Ν   | Ν  | Y     | Y  | Y  | N   |
| 39Y8935        | 6006            | DPI Single-phase 63A/230V Front-end PDU<br>(International)            | Y     | Y     | Y      | Y   | Y   | Y     | Y  | Y   | Y  | Y     | Y  | Y  | Y   |
| 1U NEMA PD     | Us (6x NE       | MA 5-15R outlets)   |       |       |        |     |     |       |    |   |  |       |    |    |     |
| 39Y8905        | 5900            | DPI 100-127V NEMA PDU   | Υ     | Υ     | Υ      | Υ   | Υ   | Υ     | Υ  | Υ   | Υ  | Υ     | Y  | Y  | Υ   |
| Line cords fo  | r 1U PDU        | s that ship without a line cord                                       |       |       |        |     |     |       |    |   |  |       |    |    |     |
| 40K9611        | 6504            | 4.3m, 32A/380-415V, EPDU/IEC 309 3P+N+G<br>3ph wye (non-US) Line Cord | Y     | Y     | Y      | Y   | Y   | Y     | Y  | Y   | Y  | Y     | Y  | Y  | Y   |
|                |                 |   |       |       |        |     |     |       |    | and the second se | - Contraction of the local division of the l |       |    |    |     |

| Part<br>number | Feature<br>code | Description  | ANZ | ASEAN | Brazil | EET | MEA | RUCIS | WE | НТК | INDIA | JAPAN | LA | NA | PRC |
|----------------|-----------------|--|-----|-------|--------|-----|-----|-------|----|-----|-------|-------|----|----|-----|
| 40K9612        | 6502            | 4.3m, 32A/230V, EPDU to IEC 309 P+N+G<br>(non-US) Line Cord            | Y   | Y     | Y      | Y   | Y   | Y     | Y  | Y   | Y     | Y     | Y  | Y  | Y   |
| 40K9613        | 6503            | 4.3m, 63A/230V, EPDU to IEC 309 P+N+G<br>(non-US) Line Cord            | Y   | Y     | Y      | Y   | Y   | Y     | Y  | Y   | Y     | Y     | Y  | Y  | Y   |
| 40K9614        | 6500            | 4.3m, 30A/208V, EPDU to NEMA L6-30P (US)<br>Line Cord                  | Y   | Y     | Y      | Y   | Y   | Y     | Y  | Y   | Y     | Y     | Y  | Y  | Y   |
| 40K9615        | 6501            | 4.3m, 60A/208V, EPDU to IEC 309 2P+G (US)<br>Line Cord                 | Ν   | N     | Y      | Ν   | Ν   | Ν     | Y  | N   | Ν     | Y     | Y  | Y  | Ν   |
| 40K9617        | 6505            | 4.3m, 32A/230V, Souriau UTG Female to<br>AS/NZ 3112 (Aus/NZ) Line Cord | Y   | Y     | Y      | Y   | Y   | Y     | Y  | Y   | Y     | Y     | Y  | Y  | Y   |
| 40K9618        | 6506            | 4.3m, 32A/250V, Souriau UTG Female to KSC<br>8305 (S. Korea) Line Cord | Y   | Y     | Y      | Y   | Y   | Y     | Y  | Y   | Y     | Y     | Y  | Y  | Y   |

For more information, see the Lenovo Press documents in the PDU category: https://lenovopress.com/servers/options/pdu

# **Rack cabinets**

The following table lists the supported rack cabinets.

Table 102. Rack cabinets

| Description  |
|--|
| 25U Standard Rack (1000mm)                                     |
| 25U Static S2 Standard Rack (1000mm)                           |
| ThinkSystem 42U Onyx Primary Heavy Duty Rack Cabinet (1200mm)  |
| ThinkSystem 42U Pearl Primary Heavy Duty Rack Cabinet (1200mm) |
| 42U 1200mm Deep Dynamic Rack                                   |
| 42U 1200mm Deep Static Rack                                    |
| 42U 1100mm Dynamic Rack  |
| 42U 1100mm Dynamic Expansion Rack                              |
| 42U Standard Rack (1000mm)                                     |
| ThinkSystem 48U Onyx Primary Heavy Duty Rack Cabinet (1200mm)  |
| ThinkSystem 48U Pearl Primary Heavy Duty Rack Cabinet (1200mm) |
|  |

For specifications about these racks, see the Lenovo Rack Cabinet Reference, available from: https://lenovopress.com/lp1287-lenovo-rack-cabinet-reference

For more information, see the list of Product Guides in the Rack cabinets category: https://lenovopress.com/servers/options/racks

# **KVM** console options

The following table lists the supported KVM consoles.

| Part number | Description  |
|-------------|--|
| 4XF7A84188  | ThinkSystem 18.5" LCD Console (with US English keyboard) |

The following table lists the available KVM switches and the options that are supported with them.

| Part number                             | Description                                 |
|---|---|
| KVM Console switches                    |   |
| 1754D2X                                 | Global 4x2x32 Console Manager (GCM32)       |
| 1754D1X                                 | Global 2x2x16 Console Manager (GCM16)       |
| 1754A2X                                 | Local 2x16 Console Manager (LCM16)          |
| 1754A1X                                 | Local 1x8 Console Manager (LCM8)            |
| Cables for GCM and LCM Console switches |   |
| 46M5383                                 | Virtual Media Conversion Option Gen2 (VCO2) |
| 46M5382                                 | Serial Conversion Option (SCO)              |

Table 105. KVM switches and options

For more information, see the list of Product Guides in the KVM Switches and Consoles category: http://lenovopress.com/servers/options/kvm

# **Lenovo Financial Services**

Lenovo Financial Services reinforces Lenovo's commitment to deliver pioneering products and services that are recognized for their quality, excellence, and trustworthiness. Lenovo Financial Services offers financing solutions and services that complement your technology solution anywhere in the world.

We are dedicated to delivering a positive finance experience for customers like you who want to maximize your purchase power by obtaining the technology you need today, protect against technology obsolescence, and preserve your capital for other uses.

We work with businesses, non-profit organizations, governments and educational institutions to finance their entire technology solution. We focus on making it easy to do business with us. Our highly experienced team of finance professionals operates in a work culture that emphasizes the importance of providing outstanding customer service. Our systems, processes and flexible policies support our goal of providing customers with a positive experience.

We finance your entire solution. Unlike others, we allow you to bundle everything you need from hardware and software to service contracts, installation costs, training fees, and sales tax. If you decide weeks or months later to add to your solution, we can consolidate everything into a single invoice.

Our Premier Client services provide large accounts with special handling services to ensure these complex transactions are serviced properly. As a premier client, you have a dedicated finance specialist who manages your account through its life, from first invoice through asset return or purchase. This specialist develops an in-depth understanding of your invoice and payment requirements. For you, this dedication provides a high-quality, easy, and positive financing experience.

For your region-specific offers, please ask your Lenovo sales representative or your technology provider about the use of Lenovo Financial Services. For more information, see the following Lenovo website:

https://www.lenovo.com/us/en/landingpage/lenovo-financial-services/

# Seller training courses

The following sales training courses are offered for employees and partners (login required). Courses are listed in date order.

## 1. Intel Transparent Supply Chain on Lenovo Servers

2024-01-29 | 12 minutes | Employees and Partners

This course introduces the Intel Transparent Supply Chain (TSC) program, explains how the program works, and discusses the benefits of the Intel TSC program to customers. Adding the Intel TSC feature to an order is explained.

Course objectives:

- Describe the Intel® Transparent Supply Chain program
- Explain how the Intel® Transparent Supply Chain program works
- Discuss the benefits of the Intel® Transparent Supply Chain program to Lenovo customers
- Explain how to add Intel® Transparent Supply Chain program feature to an order

Published: 2024-01-29 Length: 12 minutes Employee link: Grow@Lenovo Partner link: Lenovo Partner Learning Course code: SXXW1230

2. Family Portfolio: Storage Controller Options 2024-01-23 | 25 minutes | Employees and Partners

This course covers the storage controller options available for use in Lenovo servers. The classes of storage controller are discussed, along with a discussion of where they are used, and which to choose.

After completing this course, you will be able to:

- Describe the classes of storage controllers
- Discuss where each controller class is used
- Describe the available options in each controller class

Published: 2024-01-23 Length: 25 minutes Employee link: Grow@Lenovo Partner link: Lenovo Partner Learning Course code: SXXW1111

#### 3. Lenovo-Intel Sustainable Solutions QH 2024-01-22 | 10 minutes | Employees and Partners

This Quick Hit explains how Lenovo and Intel are committed to sustainability, and introduces the Lenovo-Intel joint sustainability campaign. You will learn how to use this campaign to show customers what that level of commitment entails, how to use the campaign's unsolicited proposal approach, and how to use the campaign as a conversation starter which may lead to increased sales.

Published: 2024-01-22 Length: 10 minutes Employee link: Grow@Lenovo Partner link: Lenovo Partner Learning Course code: SXXW2524a

#### 4. Family Introduction: Rack and Tower

2024-01-19 | 11 minutes | Employees and Partners

This course is designed to give Lenovo sales and partner representatives a foundation on the characteristics of the rack and tower server family. As an introduction to the family, this course also includes positioning, when to use a product, and keywords a client may use when discussing a rack product.

Course Objectives:

- Family Characteristics
- Priority Positioning
- Product Usage
- Keywords and Phrases

Published: 2024-01-19 Length: 11 minutes Employee link: Grow@Lenovo Partner link: Lenovo Partner Learning Course code: SXXW1100r3

# 5. Family Portfolio: Intel Rack and Tower Servers

2023-12-11 | 15 minutes | Employees and Partners

This course is designed to give Lenovo sales and partner representatives a foundation of the ThinkSystem Intel Rack and Tower server family. After completing this course, you will be able to identify products and features within the ThinkSystem Intel rack and tower server family, describe unique innovations that this product family uses and recognize when a specific product should be selected.

Published: 2023-12-11 Length: 15 minutes Employee link: Grow@Lenovo Partner link: Lenovo Partner Learning Course code: SXXW1204r11

## 6. FY24Q3 Intel Servers Update

2023-12-11 | 15 minutes | Employees and Partners

This update is designed to help you discuss the features and customer benefits of Lenovo servers that use the 5th Gen Intel® Xeon® processors. Lenovo has also introduced a new server, the ThinkSystem SD650-N V3, which expands the supercomputer server family. Reasons to call your customer and talk about refreshing their infrastructure are also included as a guideline.

Published: 2023-12-11 Length: 15 minutes Employee link: Grow@Lenovo Partner link: Lenovo Partner Learning Course code: SXXW2522a

# 7. Partner Technical Webinar - Cloudian - Ransomware 2023-10-12 | 60 minutes | Employees and Partners

In this 60-minute replay, Tim O'Neal, Eric Craig, and Charlii Collins of Cloudian discuss how Cloudian protects from Ransomware paired with VEEAM, Commvault, or Rubrik.

Published: 2023-10-12 Length: 60 minutes Employee link: Grow@Lenovo Partner link: Lenovo Partner Learning Course code: 100623

## 8. Lenovo Data Center Product Portfolio

2023-07-21 | 15 minutes | Employees and Partners

This course introduces the Lenovo data center portfolio, and covers servers, storage, storage networking, and software-defined infrastructure products. After completing this course about Lenovo data center products, you will be able to identify product types within each data center family, describe Lenovo innovations that this product family or category uses, and recognize when a specific product should be selected.

Published: 2023-07-21 Length: 15 minutes Employee link: Grow@Lenovo Partner link: Lenovo Partner Learning Course code: SXXW1110r6

# 9. Partner Technical Webinar - Data Center Limits and ISG TAA Compliance

2023-05-16 | 60 minutes | Employees and Partners

In this 60-minute replay, we had two topics. First Vinod Kamath, Lenovo Distinguished Engineer for Data Center Cooling presented on the Systems Configuration and Data Center Ambient Limits. Second, Shama Patari, Lenovo Trade Council, and Glenn Johnson, Lenovo Principal Engineer for Supply Chain presented on ISG TAA Compliance.

Published: 2023-05-16 Length: 60 minutes Employee link: Grow@Lenovo Partner link: Lenovo Partner Learning Course code: 051223

# 10. Introduction to the Intel Xeon Scalable Gen4 Processors

2022-12-30 | 10 minutes | Employees and Partners

When you complete this course, you should be able to define the Gen4 Intel Xeon Scalable processors and the four tiers used in the family. You should also be able to discuss the new features of the Gen4 processors and the family value proposition.

Published: 2022-12-30 Length: 10 minutes Employee link: Grow@Lenovo Partner link: Lenovo Partner Learning Course code: SXXW2500

# 11. Lenovo Infrastructure Solutions Launch

2022-09-16 | 8 minutes | Employees and Partners

This Quick Hit introduces a wealth of new products, solutions, and services announced as part of the Lenovo ThinkSystem 30th Anniversary celebration.

Published: 2022-09-16 Length: 8 minutes Employee link: Grow@Lenovo Partner link: Lenovo Partner Learning Course code: FY23Q2a

#### 12. Lenovo Sustainable Computing

2022-09-16 | 4 minutes | Employees and Partners

This Quick Hit describes the Lenovo sustainable computing program, and the many ways in which Lenovo strives to respect and protect the environment.

Published: 2022-09-16 Length: 4 minutes Employee link: Grow@Lenovo Partner link: Lenovo Partner Learning Course code: SXXW2504a

#### 13. Introduction to DDR5 Memory 2022-08-23 | 10 minutes | Employees and Partners

This course introduces DDR5 memory, describes new features of this memory generation, and discusses the advantages to customers of this new memory generation.

Published: 2022-08-23 Length: 10 minutes Employee link: Grow@Lenovo Partner link: Lenovo Partner Learning Course code: SXXW2502

# **Related publications and links**

For more information, see these resources:

- Lenovo ThinkSystem SR630 V3 product page: https://www.lenovo.com/us/en/p/racks/len21ts0012
- ThinkSystem SR630 V3 datasheet https://lenovopress.com/ds0142
- Interactive 3D Tour of the ThinkSystem SR630 V3: https://lenovopress.com/lp1620
- ThinkSystem SR630 V3 drivers and support http://datacentersupport.lenovo.com/products/servers/thinksystem/sr630v3/7d73/downloads
- Lenovo Hardware Installation & Removal Videos on the SR630 V3: https://www.youtube.com/playlist?list=PLYV5R7hVcs-CfNsWy-689CRZHExrZEi9I
- Lenovo ThinkSystem SR630 V3 product publications: https://pubs.lenovo.com/sr630-v3/
  - User Guide, which includes:
    - System Configuration Guide
    - Hardware Maintenance Guide
  - Rack Installation Guides
  - Messages and Codes Reference
  - UEFI Manual for ThinkSystem Servers
- User Guides for options: https://serveroption.lenovo.com
- ServerProven hardware compatibility: http://serverproven.lenovo.com

# **Related product families**

Product families related to this document are the following:

- 2-Socket Rack Servers
- ThinkSystem SR630 V3 Server

# Notices

Lenovo may not offer the products, services, or features discussed in this document in all countries. Consult your local Lenovo representative for information on the products and services currently available in your area. Any reference to a Lenovo product, program, or service is not intended to state or imply that only that Lenovo product, program, or service may be used. Any functionally equivalent product, program, or service that does not infringe any Lenovo intellectual property right may be used instead. However, it is the user's responsibility to evaluate and verify the operation of any other product, program, or service. Lenovo may have patents or pending patent applications covering subject matter described in this document. The furnishing of this document does not give you any license to these patents. You can send license inquiries, in writing, to:

Lenovo (United States), Inc. 8001 Development Drive Morrisville, NC 27560 U.S.A. Attention: Lenovo Director of Licensing

LENOVO PROVIDES THIS PUBLICATION "AS IS" WITHOUT WARRANTY OF ANY KIND, EITHER EXPRESS OR IMPLIED, INCLUDING, BUT NOT LIMITED TO, THE IMPLIED WARRANTIES OF NON-INFRINGEMENT, MERCHANTABILITY OR FITNESS FOR A PARTICULAR PURPOSE. Some jurisdictions do not allow disclaimer of express or implied warranties in certain transactions, therefore, this statement may not apply to you.

This information could include technical inaccuracies or typographical errors. Changes are periodically made to the information herein; these changes will be incorporated in new editions of the publication. Lenovo may make improvements and/or changes in the product(s) and/or the program(s) described in this publication at any time without notice.

The products described in this document are not intended for use in implantation or other life support applications where malfunction may result in injury or death to persons. The information contained in this document does not affect or change Lenovo product specifications or warranties. Nothing in this document shall operate as an express or implied license or indemnity under the intellectual property rights of Lenovo or third parties. All information contained in this document was obtained in specific environments and is presented as an illustration. The result obtained in other operating environments may vary. Lenovo may use or distribute any of the information you supply in any way it believes appropriate without incurring any obligation to you.

Any references in this publication to non-Lenovo Web sites are provided for convenience only and do not in any manner serve as an endorsement of those Web sites. The materials at those Web sites are not part of the materials for this Lenovo product, and use of those Web sites is at your own risk. Any performance data contained herein was determined in a controlled environment. Therefore, the result obtained in other operating environments may vary significantly. Some measurements may have been made on development-level systems and there is no guarantee that these measurements will be the same on generally available systems. Furthermore, some measurements may have been estimated through extrapolation. Actual results may vary. Users of this document should verify the applicable data for their specific environment.

#### © Copyright Lenovo 2024. All rights reserved.

This document, LP1600, was created or updated on February 8, 2024.

Send us your comments in one of the following ways:

- Use the online Contact us review form found at: https://lenovopress.lenovo.com/LP1600
- Send your comments in an e-mail to: comments@lenovopress.com

This document is available online at https://lenovopress.lenovo.com/LP1600.

# Trademarks

Lenovo and the Lenovo logo are trademarks or registered trademarks of Lenovo in the United States, other countries, or both. A current list of Lenovo trademarks is available on the Web at <a href="https://www.lenovo.com/us/en/legal/copytrade/">https://www.lenovo.com/us/en/legal/copytrade/</a>.

The following terms are trademarks of Lenovo in the United States, other countries, or both:

Lenovo® AnyBay® Bootable Media Creator Flex System Lenovo Neptune® Lenovo Services ServerProven® System x® ThinkShield® ThinkServer® ThinkSystem® TopSeller UpdateXpress System Packs XClarity®

The following terms are trademarks of other companies:

Intel®, Intel Optane™, and Xeon® are trademarks of Intel Corporation or its subsidiaries.

Linux® is the trademark of Linus Torvalds in the U.S. and other countries.

Microsoft®, ActiveX®, Hyper-V®, PowerShell, Windows PowerShell®, Windows Server®, and Windows® are trademarks of Microsoft Corporation in the United States, other countries, or both.

SPECpower® is a trademark of the Standard Performance Evaluation Corporation (SPEC).

Other company, product, or service names may be trademarks or service marks of others.